SANITARY DISTRICT NO. 5 OF MARIN COUNTY

2001 Paradise Drive Tiburon, California 94920

AGENDA

Special Finance & Fiscal Oversight Committee Special Meeting Thursday, June 15th 2023, 4:30 p.m.

- I. Roll Call
- **II. Public Comments**
- **III. New Business**
 - 1. Warrants for May 12th through June 15th 2023
 - 2. Financial Reports for May 2023
 - 3. Review and discuss FY22-23 CIP budget line items and status of projects
 - **4.** Review and discuss Commercial Sewer Service Charge estimated income for FY2023-2024
 - 5. Review and discuss FY2023-2024 Draft Comprehensive Budget
 - **6.** Verbal discussion regarding future options for investment of current LAIF deposited funds
 - 7. Upcoming District obligations for June 2023 through July 2023
 - IV. Adjournment

Item #1A

Num	Date	Name	Memo	Amount
JP M	organ Chase	- Primary 7399		
EFT	05/16/23	CalPERS	EFT Health Premium, Cust #4163206459 - June 2023	-21,798.84
EFT	06/06/23	PERS	EFT PERS Pension - May 2023	-22,454.26
9764	06/15/23	Access Answering Service	Acct #4080C, Answering Service - June 2023	-75.90
9765	06/15/23	Ad-Lite Crane Service, Inc.	Crane Service @ M.P. Secondary Clarifier - May 2023	-1,374.80
9766 9767	06/15/23 06/15/23	Alameda Electrical Distributors, Inc. Alhambra	Cust #56156, Electrical & Grounds Maintenance - May 2023 Acct #547945611762129, Water - May 2023	-1,822.98 -203.89
9768	06/15/23	APG Neuros, Inc.	M.P. Parts + Service - March 2023	-21,104.90
9769	06/15/23	AquaFix, Inc.	SD5 Lab Test Kits - May 2023	-1,400.00
9771	06/15/23	AT&T	Acct #960732-76375559 - May 2023	-506.55
9772	06/15/23	Banshee Networks, Inc.	Acct #400M14, M.P. Parts & Service - April 2023	-1,537.82
9773	06/15/23	Bay City Boiler	Acct #274428, M.P. Flue - May 2023	-17,472.62
9774	06/15/23	Brelje and Race Laboratories, Inc.	M.P./P.C. Plant Samples - April 2023	-1,500.00
9775 9776	06/15/23 06/15/23	Burke, Williams & Sorensen, LLP Cal-West Rentals, Inc.	Legal Advice - May 2023 Cust ID# 373124, M.P. Secondary Clarifier Scaffolding - April - May 2023	-2,334.00 -470.40
9777	06/15/23	Caltest Analytical Laboratory	Acct: Tiburon5: M.P./P.C. Lab Sampling - April - May 2023	-3,699.95
9778	06/15/23	Caltronics Business Systems, Inc.	Acct #SD15, Multi-purpose Copier Contract - April 2023	-278.33
9779	06/15/23	Cintas Corporation #626	Acct #626-00821, PPE/Safetywear - May 2023	-674.58
9780	06/15/23	Comcast Business	Acct# 963 425 517, VOIP Service - June 2023	-370.89
9781	06/15/23	Comcast Business	Acct# 8155 30 011 0149465, Bus. Voice, Internet & Cable - June - July	-453.72
9782	06/15/23	CWEA	Certificates & Membership Renewals - August 2023 (AJE FY24-25)	-202.00
9783 9784	06/15/23	D&K Auto Service	SD5 Vehicle Maint., May 2022 My Safety Officer Subscription + CalOSHA Training May 2023	-410.11 3.017.51
9785	06/15/23 06/15/23	DKF Solutions Group, LLC Doc Bailey Construction Equipme	My Safety Officer Subscription + CalOSHA Training - May 2023 Crane Service @ M.P. Boom Truck - May 2023	-3,017.51 -5,744.12
9787	06/15/23	Fastenal Company	CASA10962, M.P. Supplies - May 2023	-9,037.40
9788	06/15/23	Goodman Building Supply Co.	Acct #20070, M.P. Supplies & Tools - May 2023	-169.49
9789	06/15/23	HDR Engineering, Inc.	Consulting, SD5 MP Digester - May 2023	-10,715.24
9790	06/15/23	HF&H Consultants, LLC	Consulting - May 2023	-9,450.00
9791	06/15/23	Jackson's Hardware, Inc.	Acct #7601, Uniforms/Lab supplies - May 2023	-208.57
9792	06/15/23	JM Integration, LLC	M.P. Parts & Service - June 2023	-1,312.00
9793 9794	06/15/23 06/15/23	JWC Environmental Linscott Engineering Contractors I	Cust ID #5034423, M.P. Parts & Service - May 2023 SD5 P.C. P&L - May 2023	-36,530.05 -46,608.42
9795	06/15/23	Lystek Int'l, LTD	Biosolids Transport - April - May 2023	-1,583.04
9796	06/15/23	McCampbell Analytical, Inc.	M.P. Monitoring, Acute & Aquatic Toxicity Testing - May 2023	-3,030.00
9797	06/15/23	Medical Center of Marin, ES A/R	Acct #:SDN5_B1, I Salazar - April 2023	-125.00
9798	06/15/23	MidAmerica Administrative & Retir	HRA Retiree Health Reimb. Admin Fees, 1Q23 - May 2023	-225.00
9799	06/15/23	MidAmerica Administrative & Retir	HRA Retiree Health Reimb. + FSA Admin Fees, 4Q22 - March 2023	-225.00
9800 9801	06/15/23 06/15/23	Mill Valley Refuse Service, Inc.	Acct #032945, Garbage Service + 1 yd rental - June 2023	-258.27 -609.90
9802	06/15/23	Miller Pacific Engineering Group Nute Engineering Corp.	Geotech Srvcs, Tiburon - March 2023 Consulting & Engr. Srvcs - Feb - June 2023	-3,123.00
9803	06/15/23	Pacific Gas & Electric	Acct #2908031411-4, Utilities - May 2023	-25,189.34
9804	06/15/23	Pipe Spy Marin	10 Tara View Rd., Tiburon - March 2023	-3,687.50
9805	06/15/23	PLATT Electric Supply	Cust #02241 8759, Groundscaping - June 2023	-203.55
9806	06/15/23	Regional Monitoring Program c/o	M.P. Permit/Core+AMR Fees - RMP 2023 (AJE FY23-24)	-11,165.00
9807	06/15/23	Robert L Talavera, LLC	SSGIS ArcView Support - May 2023	-150.00
9809	06/15/23	Staples, Inc. Roy's Sewer Service, Inc.	Acct #60111000714, Office Supplies - May 2023	-1,068.66 -20,412.50
9810 9811	06/15/23 06/15/23	Royal Wholesale	Tib & Belv P&L, April - May 2023 Acct#: 50-93968: Electric Supplies - June 2023	-20,412.50 -7,088.59
9812	06/15/23	SERVICE TOOL	Cust #56156, M.P. Parts & Supplies - May 2023	-491.10
9813	06/15/23	Solenis, LLC	Pyr #: 441488, M.P. Chemicals - May 2023	-5,800.67
9814	06/15/23	Special District Risk Management	Member #7665, Life, Vision, DDS & LTD Ins - July 2023	-2,038.33
9815	06/15/23	TESCO Controls, Inc.	Cust #TIBU, M.P.Screw Press - May 2023	-1,791.70
9816	06/15/23	The Sourcing Group	SD5 P218 Legal Notices - May 2023	-2,407.70
9817 9818	06/15/23	Town of Tiburon	Fuel - March 2023	-2,048.80 5 704.07
9819	06/15/23 06/15/23	U.S. Bank U.S. Postal Service	Acct#: 4246 0470 0067 9545 - April - May 2023 Box rental #227, 12 Months, FY23-24 (AJE FY23-24)	-5,704.97 -194.00
9820	06/15/23	United States Treasury	IRS Form 720, Excise Tax for SD5 Retiree Hlth, 2022, 2nd Qtr	-30.00
9821	06/15/23	Univar	Cust ID #STDT001, Chemicals - June 2023	-7,593.98
9822	06/15/23	USABlueBook	Cust #933682, M.P. Parts & Lab Supplies - May 2023	-2,817.01
9823	06/15/23	USP Technologies	Cust ID #STDT001, Chemicals - June 2023	-7,022.22
9824	06/15/23	Verizon Wireless	Acct #0342125502-00001: iPhones & BPS Comm - May - June 2023	-893.11
9825	06/15/23	Waste Management of Redwood	Acct #3-78482-75002, Sludge Disposal - April - May 2023	-3,591.99
9826 9827	06/15/23 06/15/23	Water Components & Building Su Water Environment Federation	Acct #454, TPS Supplies - May 2023 Member ID #17978425, Chad Bilsborough - April 2023 (AJE FY23-24)	-2,226.98 -342.00
9828	06/15/23	Weco Industries, LLC	Acct #:MARINC, Rodder Truck Parts & Supplies - May 2023	-3,837.30
9829	06/15/23	WorkSmart Automation, Inc.	SD5 Comm System Maintenance - May 2023	-740.00
9830	06/15/23	Alvarez, Joel	Mileage Reimb May 2023	-20.31
9831	06/15/23	Balf, Abigail	EE Incentive Program - June 2023	-2,628.46
9832	06/15/23	Bilsborough, Chad	Hlth& Wllns Reimb. re FY22-23 - June 2023	-600.00

Sanitary Distr. No.5 of Marin Co. Warrant List Summary

Num	Date	Name	Memo	Amount
9833	06/15/23	Rosser, John	S/B Mileage Reimb May 2023	-403.51
9834	06/15/23	Salazar, Ignacio	EE Incentive + Mileage Reimb December 2022 - January 2023	-1,050.00
9835	06/15/23	Triola, Joseph	S/B Mileage Reimb - April 2023	-123.14
9836	06/12/23	Dohrmann, Robin	FY22-23 Health & Wellness Reimbursement	-600.00
9837	06/15/23	GovInvest, Inc.	FY23 GASB 75 Full Valuation Report - May 2023	-4,000.00
Total	JP Morgan (Chase - Primary 7399		-360,080.97
TOTAL				-360,080.97

VOID #1A


March 10 through April 13, 2023

Num	Date	Name	Memo	Amount
JP Mo	organ Chase	- Primary 7399		
EFT	03/20/23	CalPERS	EFT Health Premium, Cust #4163206459 - April 2023	-21,798.84
EFT	04/05/23	PERS	EFT PERS, Jan-Feb 2022 Pro-rated Raises through 3.31.2023	-606.20
EFT	04/05/23	PERS	EFT PERS Pension - March 2023	-22,378.17
9632	03/16/23	Banshee Networks, Inc.	Computer/IT Support, E-Media Installations + Hardware - February - M	-3,904.59
9633	03/16/23	Comcast Business	Acct# 963 425 517, VOIP Service - March 2023	-376.57
9634	03/16/23	Lystek Int'l, LTD	Biosolids Transport - February 2023	-1,421.18
9635	03/16/23	Nute Engineering Corp.	Consulting & Engr. Srvcs - February 2023	-1,193.25
9636	03/16/23	Staples, Inc.	Acct #60111000714, Office Supplies - February 2023	-126.27
9637	03/16/23	Verizon Wireless	Acct #0342125502-00001: iPhones & BPS Comm - February - March 2	-338.45
9638	03/16/23	Rubio, Antonio	Travel Reimb March 2023	-1,032.81
9639 9640	03/16/23	Salazar, Ignacio	PPE/Safetywear Reimbursement - March 2023	-828.34 -1,537.00
9641	04/13/23 04/13/23	1-800-Got-Junk?	Debris Removal - March 2023 Acct #4080C, Answering Service - March 2023	-1,537.00 -75.90
9642	04/13/23	Access Answering Service Alameda Electrical Distributors, Inc.	Cust #56156, P.C. Electrical supplies - April 2023	-1,361.47
9643	04/13/23	BAAQMD	SD5 Main Plant Permit Fees - March 2023 (AJE FY23-24)	-436.00
9644	04/13/23	Bay Alarm	Acct #274428, April - June 2023	-258.00
9645	04/13/23	BearCom	Acct#: 1063189, SD5 TelComm Radios - April 2023	-9,445.49
9646	04/13/23	BGE Solutions	M.P. Digester Project - April 2023	-1,370.00
9647	04/13/23	Brelje and Race Laboratories, Inc.	M.P./P.C. Plant Samples - January 2023	-3,103.00
9648	04/07/23	Burke, Williams & Sorensen, LLP	Legal Advice - February 2023	-3,055.50
9649	04/13/23	BWS Distributors, Inc.	Lab Safety Supplies - February 2023	-3,781.95
9650	04/13/23	Cal-West Rentals, Inc.	Cust ID# 373124, M.P. Secondary Clarifier Scaffolding - January - Marc	-1,411.20
9651	04/13/23	Caltest Analytical Laboratory	Acct: Tiburon5: M.P./P.C. Lab Sampling - March 2023	-9,856.93
9652	04/13/23	Caltronics Business Systems, Inc.	Acct #SD15, Multi-purpose Copier Contract - March 2023	-290.20
9653	04/13/23	Center For Hearing Health, Inc.	Annual on-site hearing tests - December 2022	-680.00
9654	04/13/23	Cintas Corporation #626	Acct #626-00821, PPE/Safetywear - February - March 2023	-942.28
9655	04/13/23	Comcast Business	Acct# 963 425 517, VOIP Service April 2023	-370.89
9656	04/13/23	Comcast Business	Acct# 8155 30 011 0149465, Bus. Voice, Internet & Cable - April 2023	-453.72
9657	04/13/23	CWEA	Certificates & Membership Renewals - March 2023 (AJE FY23-24)	-245.00
9659	04/13/23	CWEA	Certificates & Membership Renewals - March 2023 (AJE FY23-24)	-95.00
9660	04/13/23	D&K Auto Service	SD5 Truck Maint March 2023	-3,107.91
9661	04/13/23	Department of Motor Vehicles	Acct #037060, DL Pull Notices + Replenishment - April 2023	-75.00
9662 9663	04/13/23 04/13/23	DKF Solutions Group, LLC Environmental Resource Associates	My Safety Officer Subscription + CalOSHA Training - March 2023 Acc. #S057001, M.P. Lab Supplies - July 2022/April 2023	-8,916.25 -1,165.38
9664	04/13/23	Fastenal Company	CAPET0959, M.P. Supplies - January - March 2023	-14,498.25
9665	04/13/23	FireMaster	Annual Fire Extinguisher Maintenance, March 2023	-375.00
9666	04/13/23	FKC Co., Ltd.	M.P. Parts & Service - February 2023	-17,174.05
9667	04/13/23	Goodman Building Supply	Acct #20070, BP&L + Lab Project - February - March 2023	-943.07
9668	04/13/23	Hardiman Construction / Frenchle	FY21-22 SD5 Sewer Rehab Project, Progress Payment #2 - March 2023	-455,225.75
9669	04/13/23	HDR Engineering, Inc.	Consulting, SD5 MP Digester - March 2023	-16,952.40
9670	04/07/23	HF&H Consultants, LLC	Consulting - March 2023	-6,030.00
9671	04/13/23	Home Depot Credit Services	#6035 3221 4973 2921: M.P. Parts & Srvc - March 2023	-1,034.55
9672	04/13/23	JM Integration, LLC	M.P. Parts & Service - February - March 2023	-14,763.03
9673	04/13/23	Ken Grady Company, Inc.	SD5 Plant Parts - March 2023	-6,900.07
9674	04/13/23	Koffler Electrical Mechanical Repair	Cust #00-SAN060, M.P. Parts & Srvc March 2023	-2,917.98
9675	04/13/23	Lystek Int'l, LTD	Biosolids Transport - March 2023	-830.81
9676	04/13/23	Marin County Registrar of Voters	2022 Election Set up Fee - March 2023	-250.01
9677	04/13/23	McCampbell Analytical, Inc.	M.P. Monitoring, Acute Toxicity Testing - March 2023	-1,112.50
9678	04/13/23	Mill Valley Refuse Service, Inc.	Acct #063092, SLUDGE TRANSPORT - March 2023	-1,800.00
9679	04/13/23	Mill Valley Refuse Service, Inc.	Acct #032945, Garbage Service + 1 yd rental - April 2023	-258.27
9680 9681	04/13/23 04/13/23	MISCOwater Nute Engineering Corp.	SASM / SD5 M.P. Parts & Srvc March 2023 Consulting & Engr. Srvcs - March 2023	-5,734.80 -370.50
9682	04/13/23	Pacific Gas & Electric	Acct #2908031411-4, Utilities - March 2023	-25,363.87
9683	04/13/23	PAN-PACIFIC SUPPLY COMPANY	Cust #954206: M.P. Pump Repair - March 2023	-1,766.64
9684	04/13/23	Pape Material Handling	Cust #5081167, M.P. Parts & Service - March 2023	-1,706.01
9685	04/13/23	Robert L Talavera, LLC	SSGIS ArcView Support - February 2023	-300.00
9686	04/13/23	Roy's Sewer Service, Inc.	Tib & Belv P&L, February - March 2023	-3,408.75
9687	04/13/23	Shape Incorporated	Acct #400M14, P.C. Pumps - March 2023	-47,760.98
9688	04/13/23	Slembrouck-Many Corporation	Fire Sprinkler/Alarm System - March 2023	-1,460.29
9689	04/13/23	Solenis, LLC	Pyr #: 441488, M.P. Chemicals - February 2023	-4,989.13
9690	04/13/23	Special District Risk Management	Member #7665, Life, Vision, DDS & LTD Ins - May 2023	-2,038.33
9691	04/13/23	Streamline	Website Platform Provider & Mngmnt - March 2023	-1,250.00
9692	04/13/23	U.S. Bank	Acct#: 4246 0470 0067 9545 - January - February 2023	-7,929.29
9693	04/13/23	ULINE	Cust ID#:24834323, Lab supplies - March 2023	-1,880.58
9694	04/13/23	Univar	Cust ID #STDT001, Chemicals - March 2023	-14,471.40
9695	04/13/23	USABlueBook	Cust #933682, M.P. Parts & Lab Supplies - March 2023	-3,072.97
9696	04/13/23	Waste Management of Redwood	Acct #3-78482-75002, Sludge Disposal - March 2023	-1,653.98
9697	04/13/23	Water Components & Building Su	Acct #454, M.P. Supplies - March 2023	-213.22

Sanitary Distr. No.5 of Marin Co. Warrant List Summary

March 10 through April 13, 2023

Num	Date	Name	Memo	Amount
9698 9699 9700 9701	04/13/23 04/13/23 04/13/23 04/13/23	WorkSmart Automation, Inc. XMR Fire Emergency Services Co Salazar, Ignacio Triola, Joseph	SD5 Comm System Maintenance - March 2023 Website Hosting, Maint & Support, Contract re 2023 Service Travel Reimb./Training - March 2023 S/B Mileage Reimb April2023	-7,122.50 -600.00 -416.25 -58.75
Total	JP Morgan (Chase - Primary 7399		-780,672.72
TOTAL				-780,672.72



May 16 through June 15, 2023

Item #1B

Num	Date	Name	Memo	Account	Class	Paid Amount
EFT	05/16/23	CalPERS	EFT Health Premium, Cust #4163206459 - June 2023	JP Morgan Chase - Primary 7399		
			Active Employee Health Premium - June 2023 Active Employee Health Premium - June 2023 Active Employee Health Premium - June 2023 Retiree Health Premium - June 2023 Retiree Health Premium - June 2023 Retiree Health Premium - June 2023 Active Employee Health Premium - June 2023 - Admin Fee Active Employee Health Premium - June 2023 - Admin Fee Active Employee Health Premium - June 2023 - Admin Fee Retiree Health Premium - June 2023 - Admin Fee Retiree Health Premium - June 2023 - Admin Fee Retiree Health Premium - June 2023 - Admin Fee	8020.05 · Employee Health 8020.05 · Employee Health 8020.05 · Employee Health 8022.05 · Reitree Health 8022.05 · Reitree Health 8022.05 · Reitree Health 8020.05 · Employee Health 8020.05 · Employee Health 8020.05 · Employee Health 8020.05 · Employee Health 8020.05 · Reitree Health 8022.05 · Reitree Health 8022.05 · Reitree Health	Belvedere Tiburon:Paradise Tiburon Belvedere Tiburon:Paradise Tiburon Belvedere Tiburon:Paradise Tiburon Belvedere Tiburon Belvedere Tiburon:Paradise Tiburon	-8,373.78 -516.26 -11,760.46 -428.61 -26.43 -601.97 -27.63 -1.70 -38.81 -9.40 -0.58 -13.21
TOTAL	-					-21,798.84
EFT	06/06/23	PERS	EFT PERS Pension - May 2023	JP Morgan Chase - Primary 7399		
			Retirement May 2023 (Classic 1600 Rate): ER @ 14.030%; EE @ 8.0% Retirement May 2023 (Classic 1600 Rate): ER @ 14.030%; EE @ 8.0% Retirement May 2023 (Classic 1600 Rate): ER @ 14.030%; EE @ 8.0% Retirement May 2023 (PEPRA Rates: ER @ 7.47%; EE @ 6.75% Retirement May 2023 (PEPRA Rates: ER @ 7.47%; EE @ 6.75% Retirement May 2023 (PEPRA Rates: ER @ 7.47%; EE @ 6.75%	8019.05 · PERS Retirement 8019.05 · PERS Retirement	Belvedere Tiburon:Paradise Tiburon Belvedere Tiburon:Paradise Tiburon	-5,038.58 -310.64 -7,076.38 -4,066.62 -250.72 -5,711.32
TOTAL						-22,454.26
9764	06/15/23	Access Answering Service	Acct #4080C, Answering Service - June 2023	JP Morgan Chase - Primary 7399		
			Inv #29843, Answering Service re SSO & Alarm Notifications - June 2023 Inv #29843, Answering Service re SSO & Alarm Notifications - June 2023 Inv #29843, Answering Service re SSO & Alarm Notifications - June 2023	8510 · Data/Alarms/IT Supp & Licensing 8510 · Data/Alarms/IT Supp & Licensing 8510 · Data/Alarms/IT Supp & Licensing	Belvedere Tiburon:Paradise Tiburon	-30.78 -1.90 -43.22
TOTAL	-					-75.90
9765	06/15/23	Ad-Lite Crane Service, Inc.	Crane Service @ M.P. Secondary Clarifier - May 2023	JP Morgan Chase - Primary 7399		
			Inv #18577 (PO#DL753097), M.P. Secondary Clarifier Crane Service - May 2023 Inv #18577 (PO#DL753097), M.P. Secondary Clarifier Crane Service - May 2023	7022 · Plant Maint. Parts & Service 7022 · Plant Maint. Parts & Service	Belvedere Tiburon	-570.54 -804.26
TOTAL	-					-1,374.80
9766	06/15/23	Alameda Electrical Distributors, Inc.	Cust #56156, Electrical & Grounds Maintenance - May 2023	JP Morgan Chase - Primary 7399		
			\$5587068.001, \$5587049.001 (PO#753069), Front Landscaping Lights - May 20 \$5587068.001, \$5587049.001 (PO#753069), Front Landscaping Lights - May 20 \$5585376.001, \$5585376.002 (PO#753069), Front Landscaping Lights - May 20 \$5585376.001, \$5585376.002 (PO#753069), Front Landscaping Lights - May 20 \$5585376.001, \$5585376.001, \$5585376.002, \$5587049.001 (PO#753069) - M \$5585376.001, \$5587068.001, \$5585376.002, \$5587049.001 (PO#753069) - M	7028 · Grounds Maintenance 7027 · Electrical & Instrument 7027 · Electrical & Instrument 7021 · Plant Maintenance Supplies	Belvedere Tiburon Belvedere Tiburon Belvedere Tiburon	-252.18 -355.48 -252.18 -355.48 -252.18 -355.48

Num	Date	Name	Memo	Account	Class	Paid Amount
TOTAL	-					-1,822.98
9767	06/15/23	Alhambra	Acct #547945611762129, Water - May 2023	JP Morgan Chase - Primary 7399		
			Inv #12012314 052623, Water - May 2023 Inv #12012314 052623, Water - May 2023 Inv #12012314 052623, Water - May 2023	7023 · Janitorial Supplies & Service 7042 · Paradise Supplies & Chemicals 7023 · Janitorial Supplies & Service	Belvedere Tiburon:Paradise Tiburon	-82.68 -5.10 -116.11
TOTAL	-					-203.89
9768	06/15/23	APG Neuros, Inc.	M.P. Parts + Service - March 2023	JP Morgan Chase - Primary 7399		
			Inv #17292 (PO#RC955689), M.P. Parts + Service: 3C3-Coated VFD for Nx30 Inv #17292 (PO#RC955689), M.P. Parts + Service: 3C3-Coated VFD for Nx30	7022 · Plant Maint. Parts & Service 7022 · Plant Maint. Parts & Service	Belvedere Tiburon	-8,758.53 -12,346.37
TOTAL	-					-21,104.90
9769	06/15/23	AquaFix, Inc.	SD5 Lab Test Kits - May 2023	JP Morgan Chase - Primary 7399		
			Inv #IN007573 (PO#AB653685), SD5 Lab chemical test kits - May 2023 Inv #IN007573 (PO#AB653685), SD5 Lab chemical test kits - May 2023	7025 · Lab Supplies & Chemicals 7025 · Lab Supplies & Chemicals	Belvedere Tiburon	-581.00 -819.00
TOTAL	-					-1,400.00
9771	06/15/23	AT&T	Acct #960732-76375559 - May 2023	JP Morgan Chase - Primary 7399		
			PC Plant Telephones - May 2023 PC Pumps & Lines Telephones - May 2023 Tib Pumps & Lines Telephones - May 2023	8532 · Paradise Cove Telephones 8533 · Pumps & Lines Telephones 8533 · Pumps & Lines Telephones	Tiburon:Paradise Tiburon:Paradise Tiburon	-205.41 -12.66 -288.48
TOTAL	-					-506.55
9772	06/15/23	Banshee Networks, Inc.	Acct #400M14, M.P. Parts & Service - April 2023	JP Morgan Chase - Primary 7399		
			Inv #15864: 4.05.2023 - 5.01.2023: SD5 IT Support/Software upgrades/software Inv #15864: 4.05.2023 - 5.01.2023: SD5 IT Support/Software upgrades/software Inv #15864: 4.05.2023 - 5.01.2023: SD5 IT Support/Software upgrades/software	8510 · Data/Alarms/IT Supp & Licensing 8510 · Data/Alarms/IT Supp & Licensing 8510 · Data/Alarms/IT Supp & Licensing	Belvedere Tiburon:Paradise Tiburon	-623.59 -38.45 -875.78
TOTAL						-1,537.82
9773	06/15/23	Bay City Boiler	Acct #274428, M.P. Flue - May 2023	JP Morgan Chase - Primary 7399		
			Inv #26307 (PO#RC754209), M.P. ER Boiler Rental + Install - May 2023 Inv #26307 (PO#RC754209), M.P. ER Boiler Rental + Install - May 2023 Inv #26308 (PO#RC754209), M.P. Boiler service - May 2023 Inv #26308 (PO#RC754209), M.P. Boiler service - May 2023 Inv #26396 (PO#CB953679), M.P. Boiler service - May 2023 Inv #26396 (PO#CB953679), M.P. Boiler service - May 2023 Inv #26397 (PO#CB953679), M.P. Boiler service - May 2023 Inv #26397 (PO#CB953679), M.P. Boiler service - May 2023 Inv #26555 (PO#CB953679), M.P. Boiler service - May 2023 Inv #26555 (PO#CB953679), M.P. Boiler service - May 2023	7022 - Plant Maint. Parts & Service 7022 - Plant Maint. Parts & Service	Belvedere Tiburon Belvedere Tiburon Belvedere Tiburon Belvedere Tiburon Belvedere Tiburon	-2,224.40 -3,135.60 -2,408.78 -3,395.51 -880.52 -1,241.21 -1,214.54 -1,712.06 -522.90

Num	Date	Name	Memo	Account	Class	Paid Amount
			Inv #26555 (PO#CB953679), M.P. Boiler service - May 2023	7022 · Plant Maint. Parts & Service	Tiburon	-737.10
TOTAL						-17,472.62
9774	06/15/23	Brelje and Race Laboratories, Inc.	M.P./P.C. Plant Samples - April 2023	JP Morgan Chase - Primary 7399		
			Inv #148618: M.P. Samples - April 2023 Inv #148618: M.P. Samples - April 2023 Inv #148618: M.P. Samples - April 2023	7051 · Main Plant Lab Monitoring 7052 · Paradise Cove Monitoring 7051 · Main Plant Lab Monitoring	Belvedere Tiburon:Paradise Tiburon	-597.25 -60.84 -841.91
TOTAL						-1,500.00
9775	06/15/23	Burke, Williams & Sorensen, LLP	Legal Advice - May 2023	JP Morgan Chase - Primary 7399		
			Inv #302178, DCS - May 2023 Inv #302178, DCS - May 2023 Inv #302178, DCS - May 2023 Inv #302178, Non-Compliance - May 2023 Inv #302178, Non-Compliance - May 2023 Inv #302178, Non-Compliance - May 2023 Inv #302178, Zoning - May 2023 Inv #302178, 2022 Sewer Rehab Exceptions - May 2023 Inv #302178, BWS disbursements - May 2023	6039 · Legal 6039 · Legal	Belvedere Tiburon:Paradise Tiburon Belvedere Tiburon:Paradise Tiburon Belvedere Tiburon:Paradise Tiburon Tiburon Belvedere Tiburon Tiburon Belvedere Tiburon:Paradise Tiburon	-281.01 -17.33 -394.66 -13.14 -0.81 -18.45 -447.06 -27.56 -627.87 -377.11 -52.31 -3.23 -73.46
TOTAL						-2,334.00
9776	06/15/23	Cal-West Rentals, Inc.	Cust ID# 373124, M.P. Secondary Clarifier Scaffolding - April - May 2023	JP Morgan Chase - Primary 7399		
			Inv #378767, Secondary Clarifier Project - April - May 2023 Inv #378767, Secondary Clarifier Project - April - May 2023	7022 · Plant Maint. Parts & Service 7022 · Plant Maint. Parts & Service	Belvedere Tiburon	-195.22 -275.18
TOTAL						-470.40
9777	06/15/23	Caltest Analytical Laboratory	Acct: Tiburon5: M.P./P.C. Lab Sampling - April - May 2023	JP Morgan Chase - Primary 7399		
			M.P B: #708137, #708394, #708421, #708653, #708925, #709144 - April - Ma P.C #708544 - April - May 2023 M.P T: #708137, #708394, #708421, #708653, #708925, #709144 - April - Ma	7051 · Main Plant Lab Monitoring 7052 · Paradise Cove Monitoring 7051 · Main Plant Lab Monitoring	Belvedere Tiburon:Paradise Tiburon	-1,501.57 -81.70 -2,116.68
TOTAL						-3,699.95
9778	06/15/23	Caltronics Business Systems, Inc.	Acct #SD15, Multi-purpose Copier Contract - April 2023	JP Morgan Chase - Primary 7399		
			Inv #379020, Konica Multi-purpose copier (C308) contract - May 2023 Inv #379020, Konica Multi-purpose copier (C308) contract - May 2023 Inv #379020, Konica Multi-purpose copier (C308) contract - May 2023	6047 · Office Supplies 6047 · Office Supplies 6047 · Office Supplies	Belvedere Tiburon:Paradise Tiburon	-112.86 -6.96 -158.51

Num	Date	Name	Memo	Account	Class	Paid Amount
TOTAL						-278.33
9779	06/15/23	Cintas Corporation #626	Acct #626-00821, PPE/Safetywear - May 2023	JP Morgan Chase - Primary 7399		
			Inv #4154605966, #4155305520, #4156003163, 4156715776, #4157386833, #4 Inv #4154605966, #4155305520, #4156003163, 4156715776, #4157386833, #4 Inv #4154605966, #4155305520, #4156003163, 4156715776, #4157386833, #4 #1903995480, #1904002027 - May/June 2023 #1903995480, #1904002027 - May/June 2023 #1903995480, #1904002027 - May/June 2023	8520 · Personal Protection/Safety Wear 8520 · Personal Protection/Safety Wear	Belvedere Tiburon:Paradise Tiburon Belvedere Tiburon:Paradise Tiburon	-99.35 -6.13 -139.53 -174.19 -10.74 -244.64
TOTAL						-674.58
9780	06/15/23	Comcast Business	Acct# 963 425 517, VOIP Service - June 2023	JP Morgan Chase - Primary 7399		
			Inv #170234004, VOIP Phone Service (14) Land Line Phones - June 2023 Inv #170234004, VOIP Phone Service (14) Land Line Phones - June 2023 Inv #170234004, VOIP Phone Service (14) Land Line Phones - June 2023	8531 · Main Plant Telephones 8532 · Paradise Cove Telephones 8531 · Main Plant Telephones	Belvedere Tiburon:Paradise Tiburon	-150.40 -9.27 -211.22
TOTAL						-370.89
9781	06/15/23	Comcast Business	Acct# 8155 30 011 0149465, Bus. Voice, Internet & Cable - June - July 2023	JP Morgan Chase - Primary 7399		
			Bundle: Cable (\$234.75 + add'l fees \$59.75) June - July 2023 Bundle: Cable (\$234.75 + add'l fees \$59.75) June - July 2023 Bundle: Cable (\$234.75 + add'l fees \$59.75) June - July 2023 Bundle: Internet (\$24.95+\$10 add'l fees) June - July 2023 Bundle: Internet (\$24.95+\$10 add'l fees) June - July 2023 Bundle: Internet (\$24.95+\$10 add'l fees) June - July 2023 Bundle: Land Line Phones (\$249.50+ \$18.85 add'l Fees) June - July 2023 Bundle: Land Line Phones (\$249.50+ \$18.85 add'l Fees) June - July 2023 Bundle: Land Line Phones (\$249.50+ \$18.85 add'l Fees) June - July 2023	8510 · Data/Alarms/IT Supp & Licensing 8510 · Data/Alarms/IT Supp & Licensing 8531 · Main Plant Telephones 8532 · Paradise Cove Telephones 8531 · Main Plant Telephones	Belvedere Tiburon:Paradise Tiburon Belvedere Tiburon:Paradise Tiburon Belvedere Tiburon:Paradise Tiburon:Paradise Tiburon:Paradise	-111.31 -6.86 -156.33 -20.33 -1.25 -28.55 -52.35 -3.23 -73.51
TOTAL						-453.72
9782	06/15/23	CWEA	Certificates & Membership Renewals - August 2023 (AJE FY24-25)	JP Morgan Chase - Primary 7399		
			I Salazar (#434358), Membership Renewal: 8.1.2023 -6.30.2024 I Salazar (#434358), Membership Renewal: 8.1.2023 -6.30.2024 I Salazar (#434358), Membership Renewal: 8.1.2023 -6.30.2024 I Salazar (#434358), Membership Renewal: (AJE FY24-25): 7.1.2024 I Salazar (#434358), Membership Renewal: (AJE FY24-25): 7.1.2024 I Salazar (#434358), Membership Renewal: (AJE FY24-25): 7.1.2024	6025 · Dues & Subscriptions 6025 · Dues & Subscriptions	Belvedere Tiburon:Paradise Tiburon Belvedere Tiburon:Paradise Tiburon	-75.09 -4.63 -105.45 -6.82 -0.42 -9.59
TOTAL						-202.00
9783	06/15/23	D&K Auto Service	SD5 Vehicle Maint., May 2022	JP Morgan Chase - Primary 7399		
			Inv #71086, PO#954103 2011 Chevy Silverado 1500 - breakpads+resurface fr Inv #71086, PO#954103 2011 Chevy Silverado 1500 - breakpads+resurface fr Inv #71086, PO#954103 2011 Chevy Silverado 1500 - breakpads+resurface fr	7072 · Maintenance	Belvedere Tiburon:Paradise Tiburon	-166.30 -10.25 -233.56

9790 06/15/23 HF&H Consultants, LLC

Sanitary Distr. No.5 of Marin Co. Warrant List Detail

May 16 through June 15, 2023

Num	Date	Name	Memo	Account	Class	Paid Amount
TOTAL						-410.11
9784	06/15/23	DKF Solutions Group, LLC	My Safety Officer Subscription + CalOSHA Training - May 2023	JP Morgan Chase - Primary 7399		
			Inv #21327 (2nd Partial Pymnt), (PO #2107131) - DKF CalOSHA Safety - May Inv #21327 (2nd Partial Pymnt), (PO #2107131) - DKF CalOSHA Safety - May Inv #21327 (2nd Partial Pymnt), (PO #2107131) - DKF CalOSHA Safety - May Inv #21359, DKF Monthly "TrainingLINK" Subscription - June 2023 Inv #21359, DKF Monthly "TrainingLINK" Subscription - June 2023 Inv #21359, DKF Monthly "TrainingLINK" Subscription - June 2023	8515 · Safety 8515 · Safety 8515 · Safety 8515 · Safety 8515 · Safety 8515 · Safety	Belvedere Tiburon:Paradise Tiburon Belvedere Tiburon:Paradise Tiburon	-1,063.43 -65.56 -1,493.52 -160.17 -9.88 -224.95
TOTAL						-3,017.51
9785	06/15/23	Doc Bailey Construction Equipment,	Crane Service @ M.P. Boom Truck - May 2023	JP Morgan Chase - Primary 7399		
			Inv #39291, Crane service: Boom Truck repairs & replacements at M.P May 20 Inv #39291, Crane service: Boom Truck repairs & replacements at M.P May 20 Inv #39291, Crane service: Boom Truck repairs & replacements at M.P May 20		Belvedere Tiburon:Paradise Tiburon	-2,329.24 -143.60 -3,271.28
TOTAL						-5,744.12
9787	06/15/23	Fastenal Company	CASA10962, M.P. Supplies - May 2023	JP Morgan Chase - Primary 7399		
			Inv #65621 (PO#654038) restock at SD5 M.P. Supplies - May 2023 Inv #65621 (PO#654038) restock at SD5 M.P. Supplies - May 2023 Inv #65445 (PO#754204) restock at SD5 M.P. Supplies - May 2023 Inv #65445 (PO#754204) restock at SD5 M.P. Supplies - May 2023 Inv #65009 (PO#654038) restock at SD5 M.P. Supplies - May 2023 Inv #65009 (PO#654038) restock at SD5 M.P. Supplies - May 2023 Inv #65697 (PO#654038) restock at SD5 M.P. Supplies - May 2023 Inv #65697 (PO#654038) restock at SD5 M.P. Supplies - May 2023 Inv #65697 (PO#654038) restock at SD5 M.P. Supplies - May 2023 Inv #65697 (PO#654038) restock at SD5 M.P. Supplies - May 2023	7021 · Plant Maintenance Supplies 7021 · Plant Maintenance Supplies	Belvedere Tiburon Belvedere Tiburon Belvedere Tiburon Belvedere Tiburon	-122.86 -173.19 -2,968.17 -4,184.04 -454.46 -640.62 -205.03 -289.03
TOTAL						-9,037.40
9788	06/15/23	Goodman Building Supply Co.	Acct #20070, M.P. Supplies & Tools - May 2023	JP Morgan Chase - Primary 7399		
			Inv #869564 (PO#955708) - Electrical plugs & 1 Ratcheting pipe cutter - May 2023 Inv #869564 (PO#955708) - Electrical plugs & 1 Ratcheting pipe cutter - May 2023	7021 · Plant Maintenance Supplies 7021 · Plant Maintenance Supplies	Belvedere Tiburon	-70.34 -99.15
TOTAL						-169.49
9789	06/15/23	HDR Engineering, Inc.	Consulting, SD5 MP Digester - May 2023	JP Morgan Chase - Primary 7399		
			Inv #1200525593, HDR Consulting, SD5 M.P. Digester Rehab & Cleaning - May Inv #1200525593, HDR Consulting, SD5 M.P. Digester Rehab & Cleaning - May Inv #1200501992, HDR Consulting, SD5 P.C. Itemizing of projects, Improvement Inv #1200508660, HDR Consulting, SD5 P.C. Preparation of technical reports re	9213 · M.P. Digester 9213 · M.P. Digester 6017 · Consulting Fees 6017 · Consulting Fees	Belvedere Tiburon Tiburon:Paradise Tiburon:Paradise	-1,275.25 -1,797.64 -3,910.08 -3,732.27
TOTAL						-10,715.24

JP Morgan Chase - Primary 7399

Consulting - May 2023

Num	Date	Name	Memo	Account	Class	Paid Amount
			Inv #9720216, Project #W3829, SD5 Sewer Rate Study - May 2023 Inv #9720216, Project #W3829, SD5 Sewer Rate Study - May 2023 Inv #9720216, Project #W3829, SD5 Sewer Rate Study - May 2023	6017 · Consulting Fees 6017 · Consulting Fees 6017 · Consulting Fees	Belvedere Tiburon:Paradise Tiburon	-3,831.98 -236.25 -5,381.77
TOTAL						-9,450.00
9791	06/15/23	Jackson's Hardware, Inc.	Acct #7601, Uniforms/Lab supplies - May 2023	JP Morgan Chase - Primary 7399		
			Inv #130917 (P.O.#: 653690), PPE/Safety wear - May 2023 Inv #130917 (P.O.#: 653690), PPE/Safety wear - May 2023 Inv #130917 (P.O.#: 653690), PPE/Safety wear - May 2023 Inv #123041 (PO#952156), PPE/Uniforms - February 2023 Inv #123041 (PO#952156), PPE/Uniforms - February 2023	8520 · Personal Protection/Safety Wear 8520 · Personal Protection/Safety Wear 8520 · Personal Protection/Safety Wear 7025 · Lab Supplies & Chemicals 7025 · Lab Supplies & Chemicals	Belvedere Tiburon:Paradise Tiburon Belvedere Tiburon:Paradise	-52.79 -3.25 -74.14 -32.53 -45.86
TOTAL						-208.57
9792	06/15/23	JM Integration, LLC	M.P. Parts & Service - June 2023	JP Morgan Chase - Primary 7399		
			Inv #23270 (Agrmnt #: Q230413): programming at PLC/replace Tesco LIC conrol Inv #23270 (Agrmnt #: Q230413): programming at PLC/replace Tesco LIC conrol	7022 · Plant Maint. Parts & Service 7022 · Plant Maint. Parts & Service	Belvedere Tiburon	-544.48 -767.52
TOTAL						-1,312.00
9793	06/15/23	JWC Environmental	Cust ID #5034423, M.P. Parts & Service - May 2023	JP Morgan Chase - Primary 7399		
			Inv #115014 (PO#954020), M.P. Parts: New Cutter Cartidge re M.P. headworks Inv #115014 (PO#954020), M.P. Parts: New Cutter Cartidge re M.P. headworks Inv #115014 (PO#954020), M.P. Parts: New Cutter Cartidge re M.P. Digester line Inv #115014 (PO#954020), M.P. Parts: New Cutter Cartidge re M.P. Digester line	7022 · Plant Maint. Parts & Service 7022 · Plant Maint. Parts & Service	Belvedere Tiburon Belvedere Tiburon	-9,773.94 -13,777.73 -5,386.03 -7,592.35
TOTAL						-36,530.05
9794	06/15/23	Linscott Engineering Contractors Inc.	SD5 P.C. P&L - May 2023	JP Morgan Chase - Primary 7399		
			Inv #4081, Emergency Repair to clear sewer main at 233 Roundhill Rd. (165 Hrs Inv #4083, Emergency Repair to clear 8" sewer force main @ 210 San Rafael (2	7013 · Emergency Line Repair 7013 · Emergency Line Repair	Belvedere Belvedere	-26,292.32 -20,316.10
TOTAL						-46,608.42
9795	06/15/23	Lystek Int'l, LTD	Biosolids Transport - April - May 2023	JP Morgan Chase - Primary 7399		
			Inv #153-691, Biosolids Transport to Lystek Facility (8.19WT) - April 2023 Inv #153-691, Biosolids Transport to Lystek Facility (8.19WT) - April 2023 Inv #153-679, Biosolids Transport to Lustek Facility (8.73 WT) - May 2023 Inv #153-679, Biosolids Transport to Lustek Facility (8.73 WT) - May 2023	7029 · Main Plant Sludge Disposal 7029 · Main Plant Sludge Disposal 7029 · Main Plant Sludge Disposal 7029 · Main Plant Sludge Disposal	Belvedere Tiburon Belvedere Tiburon	-318.00 -448.26 -338.96 -477.82
TOTAL						-1,583.04
9796	06/15/23	McCampbell Analytical, Inc.	M.P. Monitoring, Acute & Aquatic Toxicity Testing - May 2023	JP Morgan Chase - Primary 7399		

Num	Date	Name	Memo	Account	Class	Paid Amount
			Inv #2305522 (3 tests), M.P. Monitoring, Aquatic Acute Toxicity Testing - May 2023 Inv #2305522 (3 tests), M.P. Monitoring, Aquatic Acute Toxicity Testing - May 2023 Inv #2305523 (2 tests), M.P. Monitoring, Chronic Acute Toxicity, Mysid Daily Ren Inv #2305523 (2 tests), M.P. Monitoring, Chronic Acute Toxicity, Mysid Daily Ren	7053 · Chronic Toxicity 7053 · Chronic Toxicity 7053 · Chronic Toxicity 7053 · Chronic Toxicity	Belvedere Tiburon Belvedere Tiburon	-461.69 -650.81 -795.76 -1,121.74
TOTAL	-					-3,030.00
9797	06/15/23	Medical Center of Marin, ES A/R	Acct #:SDN5_B1, I Salazar - April 2023	JP Morgan Chase - Primary 7399		
			Inv #00170715-00, Employee Health: Hep B Vacc. Injection for R Hage - April 2 Inv #00170715-00, Employee Health: Hep B Vacc. Injection for R Hage - April 2 Inv #00170715-00, Employee Health: Hep B Vacc. Injection for R Hage - April 2	8020.05 · Employee Health 8020.05 · Employee Health 8020.05 · Employee Health	Belvedere Tiburon:Paradise Tiburon	-50.69 -3.13 -71.18
TOTAL	•					-125.00
9798	06/15/23	MidAmerica Administrative & Retire	HRA Retiree Health Reimb. Admin Fees, 1Q23 - May 2023	JP Morgan Chase - Primary 7399		
			Inv #MAR2023, FSA + HRA Retiree Health Reimb. Admin Fees, 1Q23 - May 2023 Inv #MAR2023, FSA + HRA Retiree Health Reimb. Admin Fees, 1Q23 - May 2023 Inv #MAR2023, FSA + HRA Retiree Health Reimb. Admin Fees, 1Q23 - May 2023	8022.05 · Reitree Health 8022.05 · Reitree Health 8022.05 · Reitree Health	Belvedere Tiburon:Paradise Tiburon	-91.24 -5.63 -128.13
TOTAL	-					-225.00
9799	06/15/23	MidAmerica Administrative & Retire	HRA Retiree Health Reimb. + FSA Admin Fees, 4Q22 - March 2023	JP Morgan Chase - Primary 7399		
			Inv #DEC2022, HRA Retiree Health Reimb. Admin Fees, 4Q22 - March 2023 Inv #DEC2022, HRA Retiree Health Reimb. Admin Fees, 4Q22 - March 2023 Inv #DEC2022, HRA Retiree Health Reimb. Admin Fees, 4Q22 - March 2023 Inv #0209446, Admin/Platform FSA Fees, 4Q22 - March 2023 Inv #0209446, Admin/Platform FSA Fees, 4Q22 - March 2023 Inv #0209446, Admin/Platform FSA Fees, 4Q22 - March 2023	8022.05 · Reitree Health 8022.05 · Reitree Health 8022.05 · Reitree Health 8021.15 · EE Medical FSA (PreTax) 8021.15 · EE Medical FSA (PreTax) 8021.15 · EE Medical FSA (PreTax)	Belvedere Tiburon:Paradise Tiburon Belvedere Tiburon:Paradise Tiburon	-70.96 -4.38 -99.66 -20.28 -1.25 -28.47
TOTAL						-225.00
9800	06/15/23	Mill Valley Refuse Service, Inc.	Acct #032945, Garbage Service + 1 yd rental - June 2023	JP Morgan Chase - Primary 7399		
			Garbage Service, Including 1 yd trash + 1 yd cardboard rental - June 2023 Garbage Service, Including 1 yd trash + 1 yd cardboard rental - June 2023	7023 · Janitorial Supplies & Service 7023 · Janitorial Supplies & Service	Belvedere Tiburon	-107.18 -151.09
TOTAL	-					-258.27
9801	06/15/23	Miller Pacific Engineering Group	Geotech Srvcs, Tiburon - March 2023	JP Morgan Chase - Primary 7399		
TOTAL	-		Inv #25960, Geotech density testing + lab compaction curve Srvcs (3.13.2023 - 3	9301 · Tiburon Sewer Line Rehab Prog	Tiburon	-609.90 -609.90
9802	06/15/23	Nute Engineering Corp.	Consulting & Engr. Srvcs - Feb - June 2023	JP Morgan Chase - Primary 7399		
			Inv #8999, Cove Rd. pump station Improvements - February 2023 Inv #22654, Cove Rd. pump station Improvements - June 2023	6017 · Consulting Fees 6017 · Consulting Fees	Belvedere Belvedere	-1,494.00 -999.00

Num	Date	Name	Memo	Account	Class	Paid Amount
			Inv #22657, FY22-23 Sewer Rehab Project, technical admin support - June 2023 Inv #22657, FY22-23 Sewer Rehab Project, technical admin support - June 2023	6017 · Consulting Fees 6017 · Consulting Fees	Belvedere Tiburon	-252.00 -378.00
TOTAL			, , , , , , , , , , , , , , , , , , , ,	, and the second		-3,123.00
9803	06/15/23	Pacific Gas & Electric	Acct #2908031411-4, Utilities - May 2023	JP Morgan Chase - Primary 7399		
			Acct #2908031411-4, Main Plant Utilities - May 2023 Acct #2908031411-4, P.C. Plant Utilities - May 2023 Acct #2908031411-4, Main Plant Utilities - May 2023 Acct #2908031411-4, Belv Pump St Utilities - May 2023 Acct #2908031411-4, P.C. Pump St Utilities - May 2023 Acct #2908031411-4, Tib Pump St Utilities - May 2023	8542 · Main Plant Utilities 8543 · Paradise Cove Utilities 8542 · Main Plant Utilities 8544 · Pump Station Utilities 8544 · Pump Station Utilities 8544 · Pump Station Utilities	Belvedere Tiburon:Paradise Tiburon Belvedere Tiburon:Paradise Tiburon	-7,614.05 -1,977.03 -10,733.07 -1,549.26 -304.32 -3,011.61
TOTAL						-25,189.34
9804	06/15/23	Pipe Spy Marin	10 Tara View Rd., Tiburon - March 2023	JP Morgan Chase - Primary 7399		
			Snaking/clearing sewer line obstructions @ 10 Tara View Rd - March 20, 21, 22,	7011 · Pumps & Lines Maintenance	Tiburon	-3,687.50
TOTAL						-3,687.50
9805	06/15/23	PLATT Electric Supply	Cust #02241 8759, Groundscaping - June 2023	JP Morgan Chase - Primary 7399		
			Inv #4B80345 (PO#JT652186), Front landscaping lights - June 2023 Inv #4B80345 (PO#JT652186), Front landscaping lights - June 2023	7027 · Electrical & Instrument 7027 · Electrical & Instrument	Belvedere Tiburon	-84.47 -119.08
TOTAL						-203.55
9806	06/15/23	Regional Monitoring Program c/o SF	M.P. Permit/Core+AMR Fees - RMP 2023 (AJE FY23-24)	JP Morgan Chase - Primary 7399		
			Inv #3023301, 2023 Annual Fee (POWTs) - Regional Monitoring Program for Tra Inv #3023301, 2023 Annual Fee (POWTs) - Regional Monitoring Program for Tra Inv #3023301, 2023 Annual Fee (POWTs) - Regional Monitoring Program for Tra Inv #3023301, 2023 Annual Fee (POWTs) - Regional Monitoring Program for Tra	7062 · Permits/Fees - General 7062 · Permits/Fees - General 7062 · Permits/Fees - General 7062 · Permits/Fees - General	Belvedere Tiburon Belvedere Tiburon	-2,316.74 -3,265.76 -2,316.74 -3,265.76
TOTAL						-11,165.00
9807	06/15/23	Robert L Talavera, LLC	SSGIS ArcView Support - May 2023	JP Morgan Chase - Primary 7399		
			Inv #RLT0523F1, SSGIS ArcView Support: Upload pipe history data, install, test, Inv #RLT0523F1, SSGIS ArcView Support: Upload pipe history data, install, test, Inv #RLT0523F1, SSGIS ArcView Support: Upload pipe history data, install, test,	8510 · Data/Alarms/IT Supp & Licensing	Belvedere Tiburon:Paradise Tiburon	-60.83 -3.75 -85.42
TOTAL						-150.00
9809	06/15/23	Staples, Inc.	Acct #60111000714, Office Supplies - May 2023	JP Morgan Chase - Primary 7399		
			Inv #3261603351, Inv #3267768901 - Admin Supplies - May - June 2023 Inv #3261603351, Inv #3267768901 - Admin Supplies - May - June 2023 Inv #3261603351, Inv #3267768901 - Admin Supplies - May - June 2023	6047 · Office Supplies 6047 · Office Supplies 6047 · Office Supplies	Belvedere Tiburon:Paradise Tiburon	-86.01 -5.30 -120.80

Num	Date	Name	Memo	Account	Class	Paid Amount
			Inv #3268179371 (PO#953080) - Janitorial Supplies for M.P May 2023 Inv #3268179371 (PO#953080) - Janitorial Supplies for M.P May 2023	7023 · Janitorial Supplies & Service 7023 · Janitorial Supplies & Service	Belvedere Tiburon	-355.47 -501.08
TOTAL						-1,068.66
9810	06/15/23	Roy's Sewer Service, Inc.	Tib & Belv P&L, April - May 2023	JP Morgan Chase - Primary 7399		
			Inv #221706, Cleared SD5 Clogged 8" line at M.P. Digester - 5.19.2023 Inv #221706, Cleared SD5 Clogged 8" line at M.P. Digester - 5.19.2023 Inv #221809, Main Plant: Multiple Vactor Loads emptied at RWD Landfill - 5.4.2023 Inv #221809, Main Plant: Multiple Vactor Loads emptied at RWD Landfill - 5.4.2023 Inv #221735, Pumped + cleaned tanks @ P.C 5.2.2023 Inv #222002, Attempted to clear SD5 clogged 8' at M.P. Digester - 5.21.2023 Inv #222002, Attempted to clear SD5 clogged 8' at M.P. Digester - 5.21.2023	7011 · Pumps & Lines Maintenance 7011 · Pumps & Lines Maintenance	Belvedere Tiburon Belvedere Tiburon Tiburon:Paradise Belvedere Tiburon	-606.94 -855.56 -4,648.00 -6,552.00 -2,750.00 -2,075.00 -2,925.00
TOTAL						-20,412.50
9811	06/15/23	Royal Wholesale	Acct#: 50-93968: Electric Supplies - June 2023	JP Morgan Chase - Primary 7399		
			Inv #7914-1055504 (PO#652177), Electrical Breaker/MCC Replacement - May 2 Inv #7914-1055504 (PO#652177), Electrical Breaker/MCC Replacement - May 2 Inv #7914-1054891 (PO#652177), Electrical supplies/MCC Replacement - April 2 Inv #7914-1052143 (PO#652177), Electrical supplies/MCC Replacement - April 2 Inv #7914-1052143 (PO#652177), Electrical supplies/MCC Replacement - April 2 Inv #7914-1052143 (PO#652177), Electrical supplies/MCC Replacement - April 2 Inv #7914-1054878 (PO#652177), Electrical supplies/MCC Replacement - April 2 Inv #7914-1054878 (PO#652177), Electrical supplies/MCC Replacement - April 2	7027 · Electrical & Instrument 7027 · Electrical & Instrument 7027 · Electrical & Instrument 7027 · Electrical & Instrument	Belvedere Tiburon Belvedere Tiburon Belvedere Tiburon Belvedere Tiburon	-237.48 -334.75 -117.69 -165.91 -2,496.08 -3,518.57 -90.52 -127.59
TOTAL						-7,088.59
9812	06/15/23	SERVICE TOOL	Cust #56156, M.P. Parts & Supplies - May 2023	JP Morgan Chase - Primary 7399		
			Inv #S5498223.002 & S5585411.001 (PO#652170): M.P. Power Tools - May 2023 Inv #S5498223.002 & S5585411.001 (PO#652170): M.P. Power Tools - May 2023	7022 · Plant Maint. Parts & Service 7022 · Plant Maint. Parts & Service	Belvedere Tiburon	-203.81 -287.29
TOTAL						-491.10
9813	06/15/23	Solenis, LLC	Pyr #: 441488, M.P. Chemicals - May 2023	JP Morgan Chase - Primary 7399		
			Inv #132332170 (PO#AB653683), M.P. Maint, Chemicals - Praestol (\$2.11/ lb.) f Inv #132332170 (PO#AB653683), M.P. Maint, Chemicals - Praestol (\$2.11/ lb.) f	7024 · Main Plant Chemicals 7024 · Main Plant Chemicals	Belvedere Tiburon	-2,407.28 -3,393.39
TOTAL						-5,800.67
9814	06/15/23	Special District Risk Management A	Member #7665, Life, Vision, DDS & LTD Ins - July 2023	JP Morgan Chase - Primary 7399		
			Employee Life & ADD Insurance - Inv #H442210 - July 2023 Employee Life & ADD Insurance - Inv #H442210 - July 2023 Employee Life & ADD Insurance - Inv #H442210 - July 2023 Employee LTD Insurance - Inv #H442210 - July 2023 Employee LTD Insurance - Inv #H442210 - July 2023 Employee LTD Insurance - Inv #H442210 - July 2023	8020.05 · Employee Health 8020.05 · Employee Health	Belvedere Tiburon:Paradise Tiburon Belvedere Tiburon:Paradise Tiburon	-71.69 -4.42 -100.69 -177.41 -10.94 -249.15

Num	Date	Name	Memo	Account	Class	Paid Amount
			Employee DDS Insurance - Inv #H442210 - July 2023 Employee DDS Insurance - Inv #H442210 - July 2023 Employee DDS Insurance - Inv #H442210 - July 2023 Employee Vision Insurance - Inv #H442210 - July 2023 Employee Vision Insurance - Inv #H442210 - July 2023 Employee Vision Insurance - Inv #H442210 - July 2023 Employee Vision Insurance - Inv #H442210 - July 2023	8020.05 · Employee Health 8020.05 · Employee Health	Belvedere Tiburon:Paradise Tiburon Belvedere Tiburon:Paradise Tiburon	-491.74 -30.32 -690.62 -85.70 -5.28 -120.37
TOTAL	-					-2,038.33
9815	06/15/23	TESCO Controls, Inc.	Cust #TIBU, M.P.Screw Press - May 2023	JP Morgan Chase - Primary 7399		
TOTAL			Inv #0079842-IN (PO#RC754208), ER Repair @ M.P. Screw Press Repairs - VF Inv #0079842-IN (PO#RC754208), ER Repair @ M.P. Screw Press Repairs - VF	9209 · ScrewPress PolyBlend Redundan 9209 · ScrewPress PolyBlend Redundan		-743.56 -1,048.14 -1,791.70
TOTAL	-					-1,791.70
9816	06/15/23	The Sourcing Group	SD5 P218 Legal Notices - May 2023	JP Morgan Chase - Primary 7399		
			Inv #540804, SD5 Sewer Fee Increase Mailers via USPO - May 2023 Inv #540804, SD5 Sewer Fee Increase Mailers via USPO - May 2023 Inv #540804, SD5 Sewer Fee Increase Mailers via USPO - May 2023	6056 · Postage 6056 · Postage 6056 · Postage	Belvedere Belvedere Tiburon	-976.32 -60.19 -1,371.19
TOTAL	-					-2,407.70
9817	06/15/23	Town of Tiburon	Fuel - March 2023	JP Morgan Chase - Primary 7399		
			Fuel - April 2023 Fuel - April 2023 Fuel - April 2023	7071 · Fuel 7071 · Fuel 7071 · Fuel	Belvedere Tiburon:Paradise Tiburon	-830.79 -51.22 -1,166.79
TOTAL	-					-2,048.80
9818	06/15/23	U.S. Bank	Acct#: 4246 0470 0067 9545 - April - May 2023	JP Morgan Chase - Primary 7399		
			Zoom, Staff Meetings + F&B at SD5 - April - May 2023 Zoom, Staff Meetings + F&B at SD5 - April - May 2023 Zoom, Staff Meetings + F&B at SD5 - April - May 2023 (TR) Travel Accomodations - WEF Conferences - April - May 2023 (TR) Travel Accomodations - WEF Conferences - April - May 2023 (TR) Travel Accomodations - WEF Conferences - April - May 2023 (TR) Travel Accomodations - WEF Conferences - April - May 2023 CWEATraining, Testing, Certs + test booklets - April - May 2023 CWEATraining, Testing, Certs + test booklets - April - May 2023 CWEATraining, Testing, Certs + test booklets - April - May 2023 Fast Trak re-up - April - May 2023 Fast Trak re-up - April - May 2023 Fast Trak re-up - April - May 2023 Collxn + Admin of Sewer Fee Circulars, CoM - April - May 2023 Collxn + Admin of Sewer Fee Circulars, CoM - April - May 2023 Collxn + Admin of Sewer Fee Circulars, CoM - April - May 2023 Mailers for Tiburon & Belvedere re Sewer Fees Circulars- April - May 2023 Mailers for Tiburon & Belvedere re Sewer Fees Circulars- April - May 2023 Plant Supplies - M.P. Supplies + Parts (Home Depot, Teledyne, - April - May 2023	6018.1 · Meetings & Travel 6020 · Continuing Education 6020 · Continuing Education 6020 · Continuing Education 6025 · Dues & Subscriptions 6025 · Dues & Subscriptions 6025 · Dues & Subscriptions 6039 · Legal 6039 · Legal 6039 · Legal 6056 · Postage 6056 · Postage 6056 · Postage 7021 · Plant Maintenance Supplies	Belvedere Tiburon:Paradise Tiburon Belvedere	-131.30 -8.10 -184.40 -348.75 -21.50 -489.79 -204.78 -12.63 -287.59 -10.14 -0.63 -14.24 -314.05 -19.36 -441.06 -314.05 -19.36 -441.07 -273.92

Num	Date	Name	Memo	Account	Class	Paid Amount
			Plant Supplies - M.P. Supplies + Parts (Home Depot, - April - May 2023 Plant Parts & Service - JRL Solenoid valves, Refund at M.P. Digester scaffolding Plant Parts & Service- Cl2 H2O troughs (Tap Plastics) - April - May 2023 Janitorial/Laundry supplies - April - May 2023 Janitorial/Laundry supplies - April - May 2023 Lab supplies - Amazon - April - May 2023 Lab supplies - Amazon - April - May 2023 12V, 14V batteries(Batteries Plus) - April - May 2023 12V, 14V batteries(Batteries Plus) - April - May 2023 R&S + VW of Marin - April - May 2023 R&S + VW of Marin - April - May 2023 R&S + VW of Marin - April - May 2023 Eye Safety Supplies - April - May 2023	7021 · Plant Maintenance Supplies 7022 · Plant Maint. Parts & Service 7022 · Plant Maint. Parts & Service 7023 · Janitorial Supplies & Service 7023 · Janitorial Supplies & Service 7025 · Lab Supplies & Chemicals 7025 · Lab Supplies & Chemicals 7025 · Lab Supplies & Chemicals 7025 · Lelectrical & Instrument 7027 · Electrical & Instrument 7072 · Maintenance 7072 · Maintenance 7072 · Maintenance 8515 · Safety 8515 · Safety 8515 · Safety	Tiburon Belvedere Tiburon Belvedere Tiburon Belvedere Tiburon Belvedere Tiburon Belvedere Tiburon Belvedere Tiburon:Paradise Tiburon Belvedere Tiburon:Paradise Tiburon	-386.12 -351.97 -496.15 -8.51 -11.99 -10.85 -15.30 -154.57 -217.89 -120.65 -7.44 -169.45 -88.14 -5.43 -123.79
TOTAL				,		-5,704.97
9819	06/15/23	U.S. Postal Service	Box rental #227, 12 Months, FY23-24 (AJE FY23-24)	JP Morgan Chase - Primary 7399		
			Box rental #227, 7.1.23- 6.30.24 (AJE FY23-24) Box rental #227, 7.1.23- 6.30.24 (AJE FY23-24) Box rental #227, 7.1.23- 6.30.24 (AJE FY23-24)	6056 · Postage 6056 · Postage 6056 · Postage	Belvedere Tiburon:Paradise Tiburon	-78.67 -4.85 -110.48
TOTAL						-194.00
9820	06/15/23	United States Treasury	IRS Form 720, Excise Tax for SD5 Retiree Hith, 2022, 2nd Qtr	JP Morgan Chase - Primary 7399		
			Tax ID#: 94-6003055 - IRS Form 720, Excise Tax for SD5 Retiree Hlth, 2022, 2n Tax ID#: 94-6003055 - IRS Form 720, Excise Tax for SD5 Retiree Hlth, 2022, 2n Tax ID#: 94-6003055 - IRS Form 720, Excise Tax for SD5 Retiree Hlth, 2022, 2n	8022.05 · Reitree Health 8022.05 · Reitree Health 8022.05 · Reitree Health	Belvedere Tiburon:Paradise Tiburon	-12.17 -0.75 -17.08
TOTAL						-30.00
9821	06/15/23	Univar	Cust ID #STDT001, Chemicals - June 2023	JP Morgan Chase - Primary 7399		
			Inv #51180136 (PO #AB653686) Sodium Bisulfite 25% (\$1.4750/Gal) - June 2023 Inv #51180136 (PO #AB653686) Sodium Bisulfite 25% (\$1.4750/Gal) - June 2023 Inv #51180136 (PO #AB653686) Sodium Bisulfite 25% (\$1.4750/Gal) - June 2023	7024 · Main Plant Chemicals 7025 · Lab Supplies & Chemicals 7024 · Main Plant Chemicals	Belvedere Tiburon:Paradise Tiburon	-3,079.36 -189.85 -4,324.77
TOTAL						-7,593.98
9822	06/15/23	USABlueBook	Cust #933682, M.P. Parts & Lab Supplies - May 2023	JP Morgan Chase - Primary 7399		
			Inv #SO3011347 (PO#AB653682), Lab supplies - May 2023 Inv #SO3011347 (PO#AB653682), Lab supplies - May 2023 Inv#00020641 (PO#AB653689). Inv#00009069 (PO#653682), Wands + Sensor, Inv#00020641 (PO#AB653689). Inv#00009069 (PO#653682), Wands + Sensor, Inv #00020842, Inv#00020641 (PO#AB653689), Lab Probes (2) - May 2023 Inv #00020842, Inv#00020641 (PO#AB653689), Lab Probes (2) - May 2023	7025 · Lab Supplies & Chemicals 7025 · Lab Supplies & Chemicals 7025 · Lab Supplies & Chemicals 7025 · Lab Supplies & Chemicals 7022 · Plant Maint. Parts & Service 7022 · Plant Maint. Parts & Service	Belvedere Tiburon Belvedere Tiburon Belvedere Tiburon	-124.41 -175.37 -380.51 -536.39 -664.14 -936.19
TOTAL						-2,817.01

Num	Date	Name	Memo	Account	Class	Paid Amount
9823	06/15/23	USP Technologies	Cust ID #STDT001, Chemicals - June 2023	JP Morgan Chase - Primary 7399		
			Inv #CIN470008495 (PO #RC654001) Sulfelox Totes (\$6.91/Gal) - June 2023 Inv #CIN470008495 (PO #RC654001) Sulfelox Totes (\$6.91/Gal) - June 2023	7024 · Main Plant Chemicals 7024 · Main Plant Chemicals	Belvedere Tiburon	-2,914.22 -4,108.00
TOTAL			, , , , , , , , , , , , , , , , , ,			-7,022.22
9824	06/15/23	Verizon Wireless	Acct #0342125502-00001: iPhones & BPS Comm - May - June 2023	JP Morgan Chase - Primary 7399		
			Inv #9934368494: Monthly SD5 EE Cell phone Charges (@ \$175/mo.Plan+\$15/e Inv #9934368494: Monthly SD5 EE Cell phone Charges (@ \$175/mo.Plan+\$15/e Inv #9934368494: Monthly SD5 EE Cell phone Charges (@ \$175/mo.Plan+\$15/e Inv #9934368494: Monthly Charges for BPS Telephone lines (BPS#2, #13+#14 / Inv #9934368494: Monthly Charges for P.C. PS Telephone lines (SF#1+#2+P.C Inv #9934368494: Taxes, Gov't Surcharges & Fees - May - June 2023 Inv #9934368494: Taxes, Gov't Surcharges & Fees - May - June 2023 Inv #9934368494: Taxes, Gov't Surcharges & Fees - May - June 2023		Belvedere Tiburon:Paradise Tiburon Belvedere Tiburon:Paradise Belvedere Tiburon:Paradise Tiburon	-323.01 -19.91 -453.66 -35.00 -35.00 -10.76 -0.66 -15.11
TOTAL	•					-893.11
9825	06/15/23	Waste Management of Redwood La	Acct #3-78482-75002, Sludge Disposal - April - May 2023	JP Morgan Chase - Primary 7399		
			Inv #0107837-1507-2, Sludge Disposal - 3 pick-ups @ 18.11 tons - April 2023 Inv #0107837-1507-2, Sludge Disposal - 3 pick-ups @ 18.11 tons - April 2023 Inv #0107837-1507-2, Sludge Disposal - 3 pick-ups @ 18.11 tons - April 2023 Inv #0108147-1507-3, Sludge Disposal - 8 pick-ups @ 46.45 tons - May 2023 Inv #0108147-1507-3, Sludge Disposal - 8 pick-ups @ 46.45 tons - May 2023 Inv #0108147-1507-3, Sludge Disposal - 8 pick-ups @ 46.45 tons - May 2023 Inv #0108147-1507-3, Sludge Disposal - 8 pick-ups @ 46.45 tons - May 2023	7029 · Main Plant Sludge Disposal 7043 · Paradise Sludge Disposal 7029 · Main Plant Sludge Disposal 7029 · Main Plant Sludge Disposal 7043 · Paradise Sludge Disposal 7029 · Main Plant Sludge Disposal	Belvedere Tiburon:Paradise Tiburon Belvedere Tiburon:Paradise Tiburon	-319.08 -19.67 -448.12 -1,137.48 -70.13 -1,597.51
TOTAL						-3,591.99
9826	06/15/23	Water Components & Building Supply	Acct #454, TPS Supplies - May 2023	JP Morgan Chase - Primary 7399		
			Inv #30607739 (PO#PC952165), M.P. Supplies - May 2023 Inv #30607739 (PO#PC952165), M.P. Supplies - May 2023 Inv #30608736 (PO#PC952166), M.P. Parts & Service - May 2023 Inv #30608736 (PO#PC952166), M.P. Parts & Service - May 2023	7021 · Plant Maintenance Supplies 7021 · Plant Maintenance Supplies 7022 · Plant Maint. Parts & Service 7022 · Plant Maint. Parts & Service	Belvedere Tiburon Belvedere Tiburon	-462.10 -651.39 -462.10 -651.39
TOTAL						-2,226.98
9827	06/15/23	Water Environment Federation	Member ID #17978425, Chad Bilsborough - April 2023 (AJE FY23-24)	JP Morgan Chase - Primary 7399		
TOTAL			R Cottrell (ID#17586993) 2023-24 WEF Membership Dues, Code #RE90BE - 8.1 R Cottrell (ID#17586993) 2023-24 WEF Membership Dues, Code #RE90BE - 8.1 R Cottrell (ID#17586993) 2023-24 WEF Membership Dues, Code #RE90BE - 8.1 R Cottrell (ID#17586993) 2023-24 WEF Membership Dues, Code #RE90BE - 7.1 R Cottrell (ID#17586993) 2023-24 WEF Membership Dues, Code #RE90BE - 7.1 R Cottrell (ID#17586993) 2023-24 WEF Membership Dues, Code #RE90BE - 7.1	6025 · Dues & Subscriptions 6025 · Dues & Subscriptions 6025 · Dues & Subscriptions 6025 · Dues & Subscriptions	Belvedere Tiburon:Paradise Tiburon Belvedere Tiburon:Paradise Tiburon	-127.12 -7.84 -178.54 -11.56 -0.71 -16.23

Num	Date	Name	Memo	Account	Class	Paid Amount
9828	06/15/23	Weco Industries, LLC	Acct #:MARINC, Rodder Truck Parts & Supplies - May 2023	JP Morgan Chase - Primary 7399		
			Inv #0051556-IN (PO#DL954023), Rodder Truck parts & Supplies - May 2023 Inv #0051556-IN (PO#DL954023), Rodder Truck parts & Supplies - May 2023 Inv #0051556-IN (PO#DL954023), Rodder Truck Parts & Equipment - May 2023 Inv #0051556-IN (PO#DL954023), Rodder Truck Parts & Equipment - May 2023	7072 · Maintenance 7072 · Maintenance 7072 · Maintenance 7072 · Maintenance	Belvedere Tiburon Belvedere Tiburon	-577.68 -814.32 -1,014.80 -1,430.50
TOTAL						-3,837.30
9829	06/15/23	WorkSmart Automation, Inc.	SD5 Comm System Maintenance - May 2023	JP Morgan Chase - Primary 7399		
			Inv #5308, SCADA TopView troubleshootTopView alarm, SCADA + Aveva - May Inv #5308, SCADA TopView troubleshootTopView alarm, SCADA + Aveva - May		Belvedere Tiburon	-307.10 -432.90
TOTAL	•					-740.00
9830	06/15/23	Alvarez, Joel	Mileage Reimb May 2023	JP Morgan Chase - Primary 7399		
			Drop off/Pick up VW @ dealership + inspections, 5.2.2023 Drop off/Pick up VW @ dealership + inspections, 5.2.2023 Drop off/Pick up VW @ dealership + inspections, 5.2.2023	6018 · Travel & Meetings 6018 · Travel & Meetings 6018 · Travel & Meetings	Belvedere Tiburon:Paradise Tiburon	-8.24 -0.51 -11.56
TOTAL						-20.31
9831	06/15/23	Balf, Abigail	EE Incentive Program - June 2023	JP Morgan Chase - Primary 7399		
			EE Incentive Program: CSU- Sac: Disinfection, laboratory Procedure + Math (V1) EE Incentive Program: CSU- Sac: Disinfection, laboratory Procedure + Math (V1) EE Incentive Program: CSU- Sac: Disinfection, laboratory Procedure + Math (V1) EE Incentive Program: CSU- Sac: Membrane Bioreactors, Cert #620837, June 2 EE Incentive Program: CSU- Sac: Membrane Bioreactors, Cert #620837, June 2 EE Incentive Program: CSU- Sac: Membrane Bioreactors, Cert #620837, June 2 Reimbursement re Barstow CC: Chemistry, Spring 2023 Reimbursement re Barstow CC: Chemistry, Spring 2023 Reimbursement re Barstow CC: Chemistry, Spring 2023 Health & Wellness Program Pymnt #2: 9 mo. membership at City Sports, FY22-23 Health & Wellness Program Pymnt #2: 9 mo. membership at City Sports, FY22-23 Health & Wellness Program Pymnt #2: 9 mo. membership at City Sports, FY22-23 Standby mileage: 5.15.2023, 5.21.2023 Standby mileage: 5.15.2023, 5.21.2023 Standby mileage: 5.15.2023, 5.21.2023	8005 · Employee Incentives 6020 · Continuing Education 6020 · Continuing Education 6020 · Continuing Education 8021.05 · EE Health & Wellness 8021.05 · EE Health & Wellness 8021.05 · EE Health & Wellness 6018.2 · Standby Mileage Expense Reimb 6018.2 · Standby Mileage Expense Reimb 6018.2 · Standby Mileage Expense Reimb	Tiburon:Paradise	-405.50 -25.00 -569.50 -405.50 -25.00 -569.50 -98.13 -6.05 -137.82 -121.65 -7.50 -170.85 -35.06 -2.16 -49.24
TOTAL						-2,628.46
9832	06/15/23	Bilsborough, Chad	Hith& Wilns Reimb. re FY22-23 - June 2023	JP Morgan Chase - Primary 7399		
			FY22-23 Health & Wellness Reimbursement - June 2023 FY22-23 Health & Wellness Reimbursement - June 2023 FY22-23 Health & Wellness Reimbursement - June 2023	8021.05 · EE Health & Wellness 8021.05 · EE Health & Wellness 8021.05 · EE Health & Wellness	Belvedere Tiburon:Paradise Tiburon	-243.30 -15.00 -341.70
TOTAL	•					-600.00

Num	Date	Name	Memo	Account	Class	Paid Amount
9833	06/15/23	Rosser, John	S/B Mileage Reimb May 2023	JP Morgan Chase - Primary 7399		
			SD5 M.P. M.P Digester - Belvedere SD5 P.C. private call-out SD5 M.P. M.P Digester - Tiburon Sd5 Call-out BPS#11 (2xs) - Belvedere SD5 Call-out TPS#5 + TPS#9 (3xs) - Tiburon	6018.2 · Standby Mileage Expense Reimb 6018.2 · Standby Mileage Expense Reimb	Belvedere Tiburon:Paradise Tiburon Belvedere Tiburon	-24.79 -57.36 -34.54 -114.73 -172.09
TOTAL						-403.51
9834	06/15/23	Salazar, Ignacio	EE Incentive + Mileage Reimb December 2022 - January 2023	JP Morgan Chase - Primary 7399		
			Employee Incentive/Con't Ed Stipend: Completion of CSUSac, Disinfection, Lab Employee Incentive/Con't Ed Stipend: Completion of CSUSac, Disinfection, Lab Employee Incentive/Con't Ed Stipend: Completion of CSUSac, Disinfection, Lab Reimbursement re Textbook + test booklet, 5.16.2023 Reimbursement re Textbook + test booklet, 5.16.2023 Reimbursement re Textbook + test booklet, 5.16.2023	8005 · Employee Incentives 8005 · Employee Incentives 8005 · Employee Incentives 6020 · Continuing Education 6020 · Continuing Education 6020 · Continuing Education	Belvedere Tiburon:Paradise Tiburon Belvedere Tiburon:Paradise Tiburon	-405.25 -20.50 -569.25 -22.30 -1.38 -31.32
TOTAL						-1,050.00
9835	06/15/23	Triola, Joseph	S/B Mileage Reimb - April 2023	JP Morgan Chase - Primary 7399		
			Standby Mileage Reimb. for Belvedere P&L, thru 5.28.2023 Standby Mileage Reimb. for Tiburon P&L, thru 5.28.2023	6018.2 · Standby Mileage Expense Reimb 6018.2 · Standby Mileage Expense Reimb		-51.10 -72.04
TOTAL						-123.14
9836	06/12/23	Dohrmann, Robin	FY22-23 Health & Wellness Reimbursement	JP Morgan Chase - Primary 7399		
			FY22-23 Health & Wellness Reimbursement FY22-23 Health & Wellness Reimbursement FY22-23 Health & Wellness Reimbursement	8021.05 · EE Health & Wellness 8021.05 · EE Health & Wellness 8021.05 · EE Health & Wellness	Belvedere Tiburon:Paradise Tiburon	-243.30 -15.00 -341.70
TOTAL						-600.00
9837	06/15/23	GovInvest, Inc.	FY23 GASB 75 Full Valuation Report - May 2023	JP Morgan Chase - Primary 7399		
			Inv #2023-4549, FY22-23 GASB 75 - Full Valuation - May 2023 Inv #2023-4549, FY22-23 GASB 75 - Full Valuation - May 2023 Inv #2023-4549, FY22-23 GASB 75 - Full Valuation - May 2023	6017 · Consulting Fees 6017 · Consulting Fees 6017 · Consulting Fees	Belvedere Tiburon:Paradise Tiburon	-1,622.00 -100.00 -2,278.00
TOTAL						-4,000.00

May 16 through June 15, 2023

VOID #1B

Num	Date	Name	Memo	Account	Class	Paid Amount
EFT	05/16/23	CalPERS	EFT Health Premium, Cust #4163206459 - June 2023	JP Morgan Chase - Primary 7399		
			Active Employee Health Premium - June 2023 Active Employee Health Premium - June 2023 Active Employee Health Premium - June 2023 Retiree Health Premium - June 2023 Retiree Health Premium - June 2023 Retiree Health Premium - June 2023 Active Employee Health Premium - June 2023 - Admin Fee Active Employee Health Premium - June 2023 - Admin Fee Active Employee Health Premium - June 2023 - Admin Fee Retiree Health Premium - June 2023 - Admin Fee Retiree Health Premium - June 2023 - Admin Fee Retiree Health Premium - June 2023 - Admin Fee	8020.05 · Employee Health 8020.05 · Employee Health 8020.05 · Employee Health 8022.05 · Reitree Health 8022.05 · Reitree Health 8022.05 · Reitree Health 8020.05 · Employee Health 8020.05 · Employee Health 8020.05 · Employee Health 8020.05 · Employee Health 8020.05 · Reitree Health 8022.05 · Reitree Health 8022.05 · Reitree Health	Belvedere Tiburon:Paradise Tiburon Belvedere Tiburon:Paradise Tiburon Belvedere Tiburon:Paradise Tiburon Belvedere Tiburon:Paradise Tiburon	-8,373.78 -516.26 -11,760.46 -428.61 -26.43 -601.97 -27.63 -1.70 -38.81 -9.40 -0.58 -13.21
TOTAL						-21,798.84
EFT	06/06/23	PERS	EFT PERS Pension - May 2023	JP Morgan Chase - Primary 7399		
			Retirement May 2023 (Classic 1600 Rate): ER @ 14.030%; EE @ 8.0% Retirement May 2023 (Classic 1600 Rate): ER @ 14.030%; EE @ 8.0% Retirement May 2023 (Classic 1600 Rate): ER @ 14.030%; EE @ 8.0% Retirement May 2023 (PEPRA Rates: ER @ 7.47%; EE @ 6.75% Retirement May 2023 (PEPRA Rates: ER @ 7.47%; EE @ 6.75% Retirement May 2023 (PEPRA Rates: ER @ 7.47%; EE @ 6.75%	8019.05 · PERS Retirement 8019.05 · PERS Retirement	Belvedere Tiburon:Paradise Tiburon Belvedere Tiburon:Paradise Tiburon	-5,038.58 -310.64 -7,076.38 -4,066.62 -250.72 -5,711.32
TOTAL	-					-22,454.26
9764	06/15/23	Access Answering Service	Acct #4080C, Answering Service - June 2023	JP Morgan Chase - Primary 7399		
			Inv #29843, Answering Service re SSO & Alarm Notifications - June 2023 Inv #29843, Answering Service re SSO & Alarm Notifications - June 2023 Inv #29843, Answering Service re SSO & Alarm Notifications - June 2023	8510 · Data/Alarms/IT Supp & Licensing 8510 · Data/Alarms/IT Supp & Licensing 8510 · Data/Alarms/IT Supp & Licensing	Belvedere Tiburon:Paradise Tiburon	-30.78 -1.90 -43.22
TOTAL	•					-75.90
9765	06/15/23	Ad-Lite Crane Service, Inc.	Crane Service @ M.P. Secondary Clarifier - May 2023	JP Morgan Chase - Primary 7399		
			Inv #18577 (PO#DL753097), M.P. Secondary Clarifier Crane Service - May 2023 Inv #18577 (PO#DL753097), M.P. Secondary Clarifier Crane Service - May 2023	7022 · Plant Maint. Parts & Service 7022 · Plant Maint. Parts & Service	Belvedere Tiburon	-570.54 -804.26
TOTAL	•					-1,374.80
9766	06/15/23	Alameda Electrical Distributors, Inc.	Cust #56156, Electrical & Grounds Maintenance - May 2023	JP Morgan Chase - Primary 7399		
			\$5587068.001, \$5587049.001 (PO#753069), Front Landscaping Lights - May 20 \$5587068.001, \$5587049.001 (PO#753069), Front Landscaping Lights - May 20 \$5585376.001, \$5585376.002 (PO#753069), Front Landscaping Lights - May 20 \$5585376.001, \$5585376.002 (PO#753069), Front Landscaping Lights - May 20 \$5585376.001, \$5587068.001, \$5585376.002, \$5587049.001 (PO#753069) - M \$5585376.001, \$5587068.001, \$5585376.002, \$5587049.001 (PO#753069) - M	7028 · Grounds Maintenance 7027 · Electrical & Instrument 7027 · Electrical & Instrument 7021 · Plant Maintenance Supplies	Belvedere Tiburon Belvedere Tiburon Belvedere Tiburon	-252.18 -355.48 -252.18 -355.48 -252.18 -355.48

Num	Date	Name	Memo	Account	Class	Paid Amount
TOTAL	-					-1,822.98
9767	06/15/23	Alhambra	Acct #547945611762129, Water - May 2023	JP Morgan Chase - Primary 7399		
			Inv #12012314 052623, Water - May 2023 Inv #12012314 052623, Water - May 2023 Inv #12012314 052623, Water - May 2023	7023 · Janitorial Supplies & Service 7042 · Paradise Supplies & Chemicals 7023 · Janitorial Supplies & Service	Belvedere Tiburon:Paradise Tiburon	-82.68 -5.10 -116.11
TOTAL	-					-203.89
9768	06/15/23	APG Neuros, Inc.	M.P. Parts + Service - March 2023	JP Morgan Chase - Primary 7399		
			Inv #17292 (PO#RC955689), M.P. Parts + Service: 3C3-Coated VFD for Nx30 Inv #17292 (PO#RC955689), M.P. Parts + Service: 3C3-Coated VFD for Nx30	7022 · Plant Maint. Parts & Service 7022 · Plant Maint. Parts & Service	Belvedere Tiburon	-8,758.53 -12,346.37
TOTAL	-					-21,104.90
9769	06/15/23	AquaFix, Inc.	SD5 Lab Test Kits - May 2023	JP Morgan Chase - Primary 7399		
			Inv #IN007573 (PO#AB653685), SD5 Lab chemical test kits - May 2023 Inv #IN007573 (PO#AB653685), SD5 Lab chemical test kits - May 2023	7025 · Lab Supplies & Chemicals 7025 · Lab Supplies & Chemicals	Belvedere Tiburon	-581.00 -819.00
TOTAL	-					-1,400.00
9771	06/15/23	AT&T	Acct #960732-76375559 - May 2023	JP Morgan Chase - Primary 7399		
			PC Plant Telephones - May 2023 PC Pumps & Lines Telephones - May 2023 Tib Pumps & Lines Telephones - May 2023	8532 · Paradise Cove Telephones 8533 · Pumps & Lines Telephones 8533 · Pumps & Lines Telephones	Tiburon:Paradise Tiburon:Paradise Tiburon	-205.41 -12.66 -288.48
TOTAL	-					-506.55
9772	06/15/23	Banshee Networks, Inc.	Acct #400M14, M.P. Parts & Service - April 2023	JP Morgan Chase - Primary 7399		
			Inv #15864: 4.05.2023 - 5.01.2023: SD5 IT Support/Software upgrades/software Inv #15864: 4.05.2023 - 5.01.2023: SD5 IT Support/Software upgrades/software Inv #15864: 4.05.2023 - 5.01.2023: SD5 IT Support/Software upgrades/software	8510 · Data/Alarms/IT Supp & Licensing 8510 · Data/Alarms/IT Supp & Licensing 8510 · Data/Alarms/IT Supp & Licensing	Belvedere Tiburon:Paradise Tiburon	-623.59 -38.45 -875.78
TOTAL						-1,537.82
9773	06/15/23	Bay City Boiler	Acct #274428, M.P. Flue - May 2023	JP Morgan Chase - Primary 7399		
			Inv #26307 (PO#RC754209), M.P. ER Boiler Rental + Install - May 2023 Inv #26307 (PO#RC754209), M.P. ER Boiler Rental + Install - May 2023 Inv #26308 (PO#RC754209), M.P. Boiler service - May 2023 Inv #26308 (PO#RC754209), M.P. Boiler service - May 2023 Inv #26396 (PO#CB953679), M.P. Boiler service - May 2023 Inv #26396 (PO#CB953679), M.P. Boiler service - May 2023 Inv #26397 (PO#CB953679), M.P. Boiler service - May 2023 Inv #26397 (PO#CB953679), M.P. Boiler service - May 2023 Inv #26555 (PO#CB953679), M.P. Boiler service - May 2023 Inv #26555 (PO#CB953679), M.P. Boiler service - May 2023	7022 - Plant Maint. Parts & Service 7022 - Plant Maint. Parts & Service	Belvedere Tiburon Belvedere Tiburon Belvedere Tiburon Belvedere Tiburon Belvedere Tiburon	-2,224.40 -3,135.60 -2,408.78 -3,395.51 -880.52 -1,241.21 -1,214.54 -1,712.06 -522.90

Num	Date	Name	Memo	Account	Class	Paid Amount
			Inv #26555 (PO#CB953679), M.P. Boiler service - May 2023	7022 · Plant Maint. Parts & Service	Tiburon	-737.10
TOTAL						-17,472.62
9774	06/15/23	Brelje and Race Laboratories, Inc.	M.P./P.C. Plant Samples - April 2023	JP Morgan Chase - Primary 7399		
			Inv #148618: M.P. Samples - April 2023 Inv #148618: M.P. Samples - April 2023 Inv #148618: M.P. Samples - April 2023	7051 · Main Plant Lab Monitoring 7052 · Paradise Cove Monitoring 7051 · Main Plant Lab Monitoring	Belvedere Tiburon:Paradise Tiburon	-597.25 -60.84 -841.91
TOTAL						-1,500.00
9775	06/15/23	Burke, Williams & Sorensen, LLP	Legal Advice - May 2023	JP Morgan Chase - Primary 7399		
			Inv #302178, DCS - May 2023 Inv #302178, DCS - May 2023 Inv #302178, DCS - May 2023 Inv #302178, Non-Compliance - May 2023 Inv #302178, Non-Compliance - May 2023 Inv #302178, Non-Compliance - May 2023 Inv #302178, Zoning - May 2023 Inv #302178, 2022 Sewer Rehab Exceptions - May 2023 Inv #302178, BWS disbursements - May 2023	6039 · Legal 6039 · Legal	Belvedere Tiburon:Paradise Tiburon Belvedere Tiburon:Paradise Tiburon Belvedere Tiburon:Paradise Tiburon Tiburon Belvedere Tiburon Tiburon Belvedere Tiburon:Paradise Tiburon	-281.01 -17.33 -394.66 -13.14 -0.81 -18.45 -447.06 -27.56 -627.87 -377.11 -52.31 -3.23 -73.46
TOTAL						-2,334.00
9776	06/15/23	Cal-West Rentals, Inc.	Cust ID# 373124, M.P. Secondary Clarifier Scaffolding - April - May 2023	JP Morgan Chase - Primary 7399		
			Inv #378767, Secondary Clarifier Project - April - May 2023 Inv #378767, Secondary Clarifier Project - April - May 2023	7022 · Plant Maint. Parts & Service 7022 · Plant Maint. Parts & Service	Belvedere Tiburon	-195.22 -275.18
TOTAL						-470.40
9777	06/15/23	Caltest Analytical Laboratory	Acct: Tiburon5: M.P./P.C. Lab Sampling - April - May 2023	JP Morgan Chase - Primary 7399		
			M.P B: #708137, #708394, #708421, #708653, #708925, #709144 - April - Ma P.C #708544 - April - May 2023 M.P T: #708137, #708394, #708421, #708653, #708925, #709144 - April - Ma	7051 · Main Plant Lab Monitoring 7052 · Paradise Cove Monitoring 7051 · Main Plant Lab Monitoring	Belvedere Tiburon:Paradise Tiburon	-1,501.57 -81.70 -2,116.68
TOTAL						-3,699.95
9778	06/15/23	Caltronics Business Systems, Inc.	Acct #SD15, Multi-purpose Copier Contract - April 2023	JP Morgan Chase - Primary 7399		
			Inv #379020, Konica Multi-purpose copier (C308) contract - May 2023 Inv #379020, Konica Multi-purpose copier (C308) contract - May 2023 Inv #379020, Konica Multi-purpose copier (C308) contract - May 2023	6047 · Office Supplies 6047 · Office Supplies 6047 · Office Supplies	Belvedere Tiburon:Paradise Tiburon	-112.86 -6.96 -158.51

Num	Date	Name	Memo	Account	Class	Paid Amount
TOTAL						-278.33
9779	06/15/23	Cintas Corporation #626	Acct #626-00821, PPE/Safetywear - May 2023	JP Morgan Chase - Primary 7399		
			Inv #4154605966, #4155305520, #4156003163, 4156715776, #4157386833, #4 Inv #4154605966, #4155305520, #4156003163, 4156715776, #4157386833, #4 Inv #4154605966, #4155305520, #4156003163, 4156715776, #4157386833, #4 #1903995480, #1904002027 - May/June 2023 #1903995480, #1904002027 - May/June 2023 #1903995480, #1904002027 - May/June 2023	8520 · Personal Protection/Safety Wear 8520 · Personal Protection/Safety Wear	Belvedere Tiburon:Paradise Tiburon Belvedere Tiburon:Paradise Tiburon	-99.35 -6.13 -139.53 -174.19 -10.74 -244.64
TOTAL						-674.58
9780	06/15/23	Comcast Business	Acct# 963 425 517, VOIP Service - June 2023	JP Morgan Chase - Primary 7399		
			Inv #170234004, VOIP Phone Service (14) Land Line Phones - June 2023 Inv #170234004, VOIP Phone Service (14) Land Line Phones - June 2023 Inv #170234004, VOIP Phone Service (14) Land Line Phones - June 2023	8531 · Main Plant Telephones 8532 · Paradise Cove Telephones 8531 · Main Plant Telephones	Belvedere Tiburon:Paradise Tiburon	-150.40 -9.27 -211.22
TOTAL						-370.89
9781	06/15/23	Comcast Business	Acct# 8155 30 011 0149465, Bus. Voice, Internet & Cable - June - July 2023	JP Morgan Chase - Primary 7399		
			Bundle: Cable (\$234.75 + add'l fees \$59.75) June - July 2023 Bundle: Cable (\$234.75 + add'l fees \$59.75) June - July 2023 Bundle: Cable (\$234.75 + add'l fees \$59.75) June - July 2023 Bundle: Internet (\$24.95+\$10 add'l fees) June - July 2023 Bundle: Internet (\$24.95+\$10 add'l fees) June - July 2023 Bundle: Internet (\$24.95+\$10 add'l fees) June - July 2023 Bundle: Land Line Phones (\$249.50+ \$18.85 add'l Fees) June - July 2023 Bundle: Land Line Phones (\$249.50+ \$18.85 add'l Fees) June - July 2023 Bundle: Land Line Phones (\$249.50+ \$18.85 add'l Fees) June - July 2023	8510 · Data/Alarms/IT Supp & Licensing 8510 · Data/Alarms/IT Supp & Licensing 8531 · Main Plant Telephones 8532 · Paradise Cove Telephones 8531 · Main Plant Telephones	Belvedere Tiburon:Paradise Tiburon Belvedere Tiburon:Paradise Tiburon Belvedere Tiburon:Paradise Tiburon:Paradise Tiburon:Paradise	-111.31 -6.86 -156.33 -20.33 -1.25 -28.55 -52.35 -3.23 -73.51
TOTAL						-453.72
9782	06/15/23	CWEA	Certificates & Membership Renewals - August 2023 (AJE FY24-25)	JP Morgan Chase - Primary 7399		
			I Salazar (#434358), Membership Renewal: 8.1.2023 -6.30.2024 I Salazar (#434358), Membership Renewal: 8.1.2023 -6.30.2024 I Salazar (#434358), Membership Renewal: 8.1.2023 -6.30.2024 I Salazar (#434358), Membership Renewal: (AJE FY24-25): 7.1.2024 I Salazar (#434358), Membership Renewal: (AJE FY24-25): 7.1.2024 I Salazar (#434358), Membership Renewal: (AJE FY24-25): 7.1.2024	6025 · Dues & Subscriptions 6025 · Dues & Subscriptions	Belvedere Tiburon:Paradise Tiburon Belvedere Tiburon:Paradise Tiburon	-75.09 -4.63 -105.45 -6.82 -0.42 -9.59
TOTAL						-202.00
9783	06/15/23	D&K Auto Service	SD5 Vehicle Maint., May 2022	JP Morgan Chase - Primary 7399		
			Inv #71086, PO#954103 2011 Chevy Silverado 1500 - breakpads+resurface fr Inv #71086, PO#954103 2011 Chevy Silverado 1500 - breakpads+resurface fr Inv #71086, PO#954103 2011 Chevy Silverado 1500 - breakpads+resurface fr	7072 · Maintenance	Belvedere Tiburon:Paradise Tiburon	-166.30 -10.25 -233.56

9790 06/15/23 HF&H Consultants, LLC

Sanitary Distr. No.5 of Marin Co. Warrant List Detail

May 16 through June 15, 2023

Num	Date	Name	Memo	Account	Class	Paid Amount
TOTAL						-410.11
9784	06/15/23	DKF Solutions Group, LLC	My Safety Officer Subscription + CalOSHA Training - May 2023	JP Morgan Chase - Primary 7399		
			Inv #21327 (2nd Partial Pymnt), (PO #2107131) - DKF CalOSHA Safety - May Inv #21327 (2nd Partial Pymnt), (PO #2107131) - DKF CalOSHA Safety - May Inv #21327 (2nd Partial Pymnt), (PO #2107131) - DKF CalOSHA Safety - May Inv #21359, DKF Monthly "TrainingLINK" Subscription - June 2023 Inv #21359, DKF Monthly "TrainingLINK" Subscription - June 2023 Inv #21359, DKF Monthly "TrainingLINK" Subscription - June 2023	8515 · Safety 8515 · Safety 8515 · Safety 8515 · Safety 8515 · Safety 8515 · Safety	Belvedere Tiburon:Paradise Tiburon Belvedere Tiburon:Paradise Tiburon	-1,063.43 -65.56 -1,493.52 -160.17 -9.88 -224.95
TOTAL						-3,017.51
9785	06/15/23	Doc Bailey Construction Equipment,	Crane Service @ M.P. Boom Truck - May 2023	JP Morgan Chase - Primary 7399		
			Inv #39291, Crane service: Boom Truck repairs & replacements at M.P May 20 Inv #39291, Crane service: Boom Truck repairs & replacements at M.P May 20 Inv #39291, Crane service: Boom Truck repairs & replacements at M.P May 20		Belvedere Tiburon:Paradise Tiburon	-2,329.24 -143.60 -3,271.28
TOTAL						-5,744.12
9787	06/15/23	Fastenal Company	CASA10962, M.P. Supplies - May 2023	JP Morgan Chase - Primary 7399		
			Inv #65621 (PO#654038) restock at SD5 M.P. Supplies - May 2023 Inv #65621 (PO#654038) restock at SD5 M.P. Supplies - May 2023 Inv #65445 (PO#754204) restock at SD5 M.P. Supplies - May 2023 Inv #65445 (PO#754204) restock at SD5 M.P. Supplies - May 2023 Inv #65009 (PO#654038) restock at SD5 M.P. Supplies - May 2023 Inv #65009 (PO#654038) restock at SD5 M.P. Supplies - May 2023 Inv #65697 (PO#654038) restock at SD5 M.P. Supplies - May 2023 Inv #65697 (PO#654038) restock at SD5 M.P. Supplies - May 2023 Inv #65697 (PO#654038) restock at SD5 M.P. Supplies - May 2023 Inv #65697 (PO#654038) restock at SD5 M.P. Supplies - May 2023	7021 · Plant Maintenance Supplies 7021 · Plant Maintenance Supplies	Belvedere Tiburon Belvedere Tiburon Belvedere Tiburon Belvedere Tiburon	-122.86 -173.19 -2,968.17 -4,184.04 -454.46 -640.62 -205.03 -289.03
TOTAL						-9,037.40
9788	06/15/23	Goodman Building Supply Co.	Acct #20070, M.P. Supplies & Tools - May 2023	JP Morgan Chase - Primary 7399		
			Inv #869564 (PO#955708) - Electrical plugs & 1 Ratcheting pipe cutter - May 2023 Inv #869564 (PO#955708) - Electrical plugs & 1 Ratcheting pipe cutter - May 2023	7021 · Plant Maintenance Supplies 7021 · Plant Maintenance Supplies	Belvedere Tiburon	-70.34 -99.15
TOTAL						-169.49
9789	06/15/23	HDR Engineering, Inc.	Consulting, SD5 MP Digester - May 2023	JP Morgan Chase - Primary 7399		
			Inv #1200525593, HDR Consulting, SD5 M.P. Digester Rehab & Cleaning - May Inv #1200525593, HDR Consulting, SD5 M.P. Digester Rehab & Cleaning - May Inv #1200501992, HDR Consulting, SD5 P.C. Itemizing of projects, Improvement Inv #1200508660, HDR Consulting, SD5 P.C. Preparation of technical reports re	9213 · M.P. Digester 9213 · M.P. Digester 6017 · Consulting Fees 6017 · Consulting Fees	Belvedere Tiburon Tiburon:Paradise Tiburon:Paradise	-1,275.25 -1,797.64 -3,910.08 -3,732.27
TOTAL						-10,715.24

JP Morgan Chase - Primary 7399

Consulting - May 2023

Num	Date	Name	Memo	Account	Class	Paid Amount
			Inv #9720216, Project #W3829, SD5 Sewer Rate Study - May 2023 Inv #9720216, Project #W3829, SD5 Sewer Rate Study - May 2023 Inv #9720216, Project #W3829, SD5 Sewer Rate Study - May 2023	6017 · Consulting Fees 6017 · Consulting Fees 6017 · Consulting Fees	Belvedere Tiburon:Paradise Tiburon	-3,831.98 -236.25 -5,381.77
TOTAL						-9,450.00
9791	06/15/23	Jackson's Hardware, Inc.	Acct #7601, Uniforms/Lab supplies - May 2023	JP Morgan Chase - Primary 7399		
			Inv #130917 (P.O.#: 653690), PPE/Safety wear - May 2023 Inv #130917 (P.O.#: 653690), PPE/Safety wear - May 2023 Inv #130917 (P.O.#: 653690), PPE/Safety wear - May 2023 Inv #123041 (PO#952156), PPE/Uniforms - February 2023 Inv #123041 (PO#952156), PPE/Uniforms - February 2023	8520 · Personal Protection/Safety Wear 8520 · Personal Protection/Safety Wear 8520 · Personal Protection/Safety Wear 7025 · Lab Supplies & Chemicals 7025 · Lab Supplies & Chemicals	Belvedere Tiburon:Paradise Tiburon Belvedere Tiburon:Paradise	-52.79 -3.25 -74.14 -32.53 -45.86
TOTAL						-208.57
9792	06/15/23	JM Integration, LLC	M.P. Parts & Service - June 2023	JP Morgan Chase - Primary 7399		
			Inv #23270 (Agrmnt #: Q230413): programming at PLC/replace Tesco LIC conrol Inv #23270 (Agrmnt #: Q230413): programming at PLC/replace Tesco LIC conrol	7022 · Plant Maint. Parts & Service 7022 · Plant Maint. Parts & Service	Belvedere Tiburon	-544.48 -767.52
TOTAL						-1,312.00
9793	06/15/23	JWC Environmental	Cust ID #5034423, M.P. Parts & Service - May 2023	JP Morgan Chase - Primary 7399		
			Inv #115014 (PO#954020), M.P. Parts: New Cutter Cartidge re M.P. headworks Inv #115014 (PO#954020), M.P. Parts: New Cutter Cartidge re M.P. headworks Inv #115014 (PO#954020), M.P. Parts: New Cutter Cartidge re M.P. Digester line Inv #115014 (PO#954020), M.P. Parts: New Cutter Cartidge re M.P. Digester line	7022 · Plant Maint. Parts & Service 7022 · Plant Maint. Parts & Service	Belvedere Tiburon Belvedere Tiburon	-9,773.94 -13,777.73 -5,386.03 -7,592.35
TOTAL						-36,530.05
9794	06/15/23	Linscott Engineering Contractors Inc.	SD5 P.C. P&L - May 2023	JP Morgan Chase - Primary 7399		
			Inv #4081, Emergency Repair to clear sewer main at 233 Roundhill Rd. (165 Hrs Inv #4083, Emergency Repair to clear 8" sewer force main @ 210 San Rafael (2	7013 · Emergency Line Repair 7013 · Emergency Line Repair	Belvedere Belvedere	-26,292.32 -20,316.10
TOTAL						-46,608.42
9795	06/15/23	Lystek Int'l, LTD	Biosolids Transport - April - May 2023	JP Morgan Chase - Primary 7399		
			Inv #153-691, Biosolids Transport to Lystek Facility (8.19WT) - April 2023 Inv #153-691, Biosolids Transport to Lystek Facility (8.19WT) - April 2023 Inv #153-679, Biosolids Transport to Lustek Facility (8.73 WT) - May 2023 Inv #153-679, Biosolids Transport to Lustek Facility (8.73 WT) - May 2023	7029 · Main Plant Sludge Disposal 7029 · Main Plant Sludge Disposal 7029 · Main Plant Sludge Disposal 7029 · Main Plant Sludge Disposal	Belvedere Tiburon Belvedere Tiburon	-318.00 -448.26 -338.96 -477.82
TOTAL						-1,583.04
9796	06/15/23	McCampbell Analytical, Inc.	M.P. Monitoring, Acute & Aquatic Toxicity Testing - May 2023	JP Morgan Chase - Primary 7399		

Num	Date	Name	Memo	Account	Class	Paid Amount
			Inv #2305522 (3 tests), M.P. Monitoring, Aquatic Acute Toxicity Testing - May 2023 Inv #2305522 (3 tests), M.P. Monitoring, Aquatic Acute Toxicity Testing - May 2023 Inv #2305523 (2 tests), M.P. Monitoring, Chronic Acute Toxicity, Mysid Daily Ren Inv #2305523 (2 tests), M.P. Monitoring, Chronic Acute Toxicity, Mysid Daily Ren	7053 · Chronic Toxicity 7053 · Chronic Toxicity 7053 · Chronic Toxicity 7053 · Chronic Toxicity	Belvedere Tiburon Belvedere Tiburon	-461.69 -650.81 -795.76 -1,121.74
TOTAL	-					-3,030.00
9797	06/15/23	Medical Center of Marin, ES A/R	Acct #:SDN5_B1, I Salazar - April 2023	JP Morgan Chase - Primary 7399		
			Inv #00170715-00, Employee Health: Hep B Vacc. Injection for R Hage - April 2 Inv #00170715-00, Employee Health: Hep B Vacc. Injection for R Hage - April 2 Inv #00170715-00, Employee Health: Hep B Vacc. Injection for R Hage - April 2	8020.05 · Employee Health 8020.05 · Employee Health 8020.05 · Employee Health	Belvedere Tiburon:Paradise Tiburon	-50.69 -3.13 -71.18
TOTAL	•					-125.00
9798	06/15/23	MidAmerica Administrative & Retire	HRA Retiree Health Reimb. Admin Fees, 1Q23 - May 2023	JP Morgan Chase - Primary 7399		
			Inv #MAR2023, FSA + HRA Retiree Health Reimb. Admin Fees, 1Q23 - May 2023 Inv #MAR2023, FSA + HRA Retiree Health Reimb. Admin Fees, 1Q23 - May 2023 Inv #MAR2023, FSA + HRA Retiree Health Reimb. Admin Fees, 1Q23 - May 2023	8022.05 · Reitree Health 8022.05 · Reitree Health 8022.05 · Reitree Health	Belvedere Tiburon:Paradise Tiburon	-91.24 -5.63 -128.13
TOTAL	-					-225.00
9799	06/15/23	MidAmerica Administrative & Retire	HRA Retiree Health Reimb. + FSA Admin Fees, 4Q22 - March 2023	JP Morgan Chase - Primary 7399		
			Inv #DEC2022, HRA Retiree Health Reimb. Admin Fees, 4Q22 - March 2023 Inv #DEC2022, HRA Retiree Health Reimb. Admin Fees, 4Q22 - March 2023 Inv #DEC2022, HRA Retiree Health Reimb. Admin Fees, 4Q22 - March 2023 Inv #0209446, Admin/Platform FSA Fees, 4Q22 - March 2023 Inv #0209446, Admin/Platform FSA Fees, 4Q22 - March 2023 Inv #0209446, Admin/Platform FSA Fees, 4Q22 - March 2023	8022.05 · Reitree Health 8022.05 · Reitree Health 8022.05 · Reitree Health 8021.15 · EE Medical FSA (PreTax) 8021.15 · EE Medical FSA (PreTax) 8021.15 · EE Medical FSA (PreTax)	Belvedere Tiburon:Paradise Tiburon Belvedere Tiburon:Paradise Tiburon	-70.96 -4.38 -99.66 -20.28 -1.25 -28.47
TOTAL						-225.00
9800	06/15/23	Mill Valley Refuse Service, Inc.	Acct #032945, Garbage Service + 1 yd rental - June 2023	JP Morgan Chase - Primary 7399		
			Garbage Service, Including 1 yd trash + 1 yd cardboard rental - June 2023 Garbage Service, Including 1 yd trash + 1 yd cardboard rental - June 2023	7023 · Janitorial Supplies & Service 7023 · Janitorial Supplies & Service	Belvedere Tiburon	-107.18 -151.09
TOTAL	-					-258.27
9801	06/15/23	Miller Pacific Engineering Group	Geotech Srvcs, Tiburon - March 2023	JP Morgan Chase - Primary 7399		
TOTAL	-		Inv #25960, Geotech density testing + lab compaction curve Srvcs (3.13.2023 - 3	9301 · Tiburon Sewer Line Rehab Prog	Tiburon	-609.90 -609.90
9802	06/15/23	Nute Engineering Corp.	Consulting & Engr. Srvcs - Feb - June 2023	JP Morgan Chase - Primary 7399		
			Inv #8999, Cove Rd. pump station Improvements - February 2023 Inv #22654, Cove Rd. pump station Improvements - June 2023	6017 · Consulting Fees 6017 · Consulting Fees	Belvedere Belvedere	-1,494.00 -999.00

Num	Date	Name	Memo	Account	Class	Paid Amount
			Inv #22657, FY22-23 Sewer Rehab Project, technical admin support - June 2023 Inv #22657, FY22-23 Sewer Rehab Project, technical admin support - June 2023	6017 · Consulting Fees 6017 · Consulting Fees	Belvedere Tiburon	-252.00 -378.00
TOTAL			, , , , , , , , , , , , , , , , , , , ,	, and the second		-3,123.00
9803	06/15/23	Pacific Gas & Electric	Acct #2908031411-4, Utilities - May 2023	JP Morgan Chase - Primary 7399		
			Acct #2908031411-4, Main Plant Utilities - May 2023 Acct #2908031411-4, P.C. Plant Utilities - May 2023 Acct #2908031411-4, Main Plant Utilities - May 2023 Acct #2908031411-4, Belv Pump St Utilities - May 2023 Acct #2908031411-4, P.C. Pump St Utilities - May 2023 Acct #2908031411-4, Tib Pump St Utilities - May 2023	8542 · Main Plant Utilities 8543 · Paradise Cove Utilities 8542 · Main Plant Utilities 8544 · Pump Station Utilities 8544 · Pump Station Utilities 8544 · Pump Station Utilities	Belvedere Tiburon:Paradise Tiburon Belvedere Tiburon:Paradise Tiburon	-7,614.05 -1,977.03 -10,733.07 -1,549.26 -304.32 -3,011.61
TOTAL						-25,189.34
9804	06/15/23	Pipe Spy Marin	10 Tara View Rd., Tiburon - March 2023	JP Morgan Chase - Primary 7399		
			Snaking/clearing sewer line obstructions @ 10 Tara View Rd - March 20, 21, 22,	7011 · Pumps & Lines Maintenance	Tiburon	-3,687.50
TOTAL						-3,687.50
9805	06/15/23	PLATT Electric Supply	Cust #02241 8759, Groundscaping - June 2023	JP Morgan Chase - Primary 7399		
			Inv #4B80345 (PO#JT652186), Front landscaping lights - June 2023 Inv #4B80345 (PO#JT652186), Front landscaping lights - June 2023	7027 · Electrical & Instrument 7027 · Electrical & Instrument	Belvedere Tiburon	-84.47 -119.08
TOTAL						-203.55
9806	06/15/23	Regional Monitoring Program c/o SF	M.P. Permit/Core+AMR Fees - RMP 2023 (AJE FY23-24)	JP Morgan Chase - Primary 7399		
			Inv #3023301, 2023 Annual Fee (POWTs) - Regional Monitoring Program for Tra Inv #3023301, 2023 Annual Fee (POWTs) - Regional Monitoring Program for Tra Inv #3023301, 2023 Annual Fee (POWTs) - Regional Monitoring Program for Tra Inv #3023301, 2023 Annual Fee (POWTs) - Regional Monitoring Program for Tra	7062 · Permits/Fees - General 7062 · Permits/Fees - General 7062 · Permits/Fees - General 7062 · Permits/Fees - General	Belvedere Tiburon Belvedere Tiburon	-2,316.74 -3,265.76 -2,316.74 -3,265.76
TOTAL						-11,165.00
9807	06/15/23	Robert L Talavera, LLC	SSGIS ArcView Support - May 2023	JP Morgan Chase - Primary 7399		
			Inv #RLT0523F1, SSGIS ArcView Support: Upload pipe history data, install, test, Inv #RLT0523F1, SSGIS ArcView Support: Upload pipe history data, install, test, Inv #RLT0523F1, SSGIS ArcView Support: Upload pipe history data, install, test,	8510 · Data/Alarms/IT Supp & Licensing	Belvedere Tiburon:Paradise Tiburon	-60.83 -3.75 -85.42
TOTAL						-150.00
9809	06/15/23	Staples, Inc.	Acct #60111000714, Office Supplies - May 2023	JP Morgan Chase - Primary 7399		
			Inv #3261603351, Inv #3267768901 - Admin Supplies - May - June 2023 Inv #3261603351, Inv #3267768901 - Admin Supplies - May - June 2023 Inv #3261603351, Inv #3267768901 - Admin Supplies - May - June 2023	6047 · Office Supplies 6047 · Office Supplies 6047 · Office Supplies	Belvedere Tiburon:Paradise Tiburon	-86.01 -5.30 -120.80

Num	Date	Name	Memo	Account	Class	Paid Amount
			Inv #3268179371 (PO#953080) - Janitorial Supplies for M.P May 2023 Inv #3268179371 (PO#953080) - Janitorial Supplies for M.P May 2023	7023 · Janitorial Supplies & Service 7023 · Janitorial Supplies & Service	Belvedere Tiburon	-355.47 -501.08
TOTAL						-1,068.66
9810	06/15/23	Roy's Sewer Service, Inc.	Tib & Belv P&L, April - May 2023	JP Morgan Chase - Primary 7399		
			Inv #221706, Cleared SD5 Clogged 8" line at M.P. Digester - 5.19.2023 Inv #221706, Cleared SD5 Clogged 8" line at M.P. Digester - 5.19.2023 Inv #221809, Main Plant: Multiple Vactor Loads emptied at RWD Landfill - 5.4.2023 Inv #221809, Main Plant: Multiple Vactor Loads emptied at RWD Landfill - 5.4.2023 Inv #221735, Pumped + cleaned tanks @ P.C 5.2.2023 Inv #222002, Attempted to clear SD5 clogged 8' at M.P. Digester - 5.21.2023 Inv #222002, Attempted to clear SD5 clogged 8' at M.P. Digester - 5.21.2023	7011 · Pumps & Lines Maintenance 7011 · Pumps & Lines Maintenance	Belvedere Tiburon Belvedere Tiburon Tiburon:Paradise Belvedere Tiburon	-606.94 -855.56 -4,648.00 -6,552.00 -2,750.00 -2,075.00 -2,925.00
TOTAL						-20,412.50
9811	06/15/23	Royal Wholesale	Acct#: 50-93968: Electric Supplies - June 2023	JP Morgan Chase - Primary 7399		
			Inv #7914-1055504 (PO#652177), Electrical Breaker/MCC Replacement - May 2 Inv #7914-1055504 (PO#652177), Electrical Breaker/MCC Replacement - May 2 Inv #7914-1054891 (PO#652177), Electrical supplies/MCC Replacement - April 2 Inv #7914-1052143 (PO#652177), Electrical supplies/MCC Replacement - April 2 Inv #7914-1052143 (PO#652177), Electrical supplies/MCC Replacement - April 2 Inv #7914-1052143 (PO#652177), Electrical supplies/MCC Replacement - April 2 Inv #7914-1054878 (PO#652177), Electrical supplies/MCC Replacement - April 2 Inv #7914-1054878 (PO#652177), Electrical supplies/MCC Replacement - April 2	7027 · Electrical & Instrument 7027 · Electrical & Instrument 7027 · Electrical & Instrument 7027 · Electrical & Instrument	Belvedere Tiburon Belvedere Tiburon Belvedere Tiburon Belvedere Tiburon	-237.48 -334.75 -117.69 -165.91 -2,496.08 -3,518.57 -90.52 -127.59
TOTAL						-7,088.59
9812	06/15/23	SERVICE TOOL	Cust #56156, M.P. Parts & Supplies - May 2023	JP Morgan Chase - Primary 7399		
			Inv #S5498223.002 & S5585411.001 (PO#652170): M.P. Power Tools - May 2023 Inv #S5498223.002 & S5585411.001 (PO#652170): M.P. Power Tools - May 2023	7022 · Plant Maint. Parts & Service 7022 · Plant Maint. Parts & Service	Belvedere Tiburon	-203.81 -287.29
TOTAL						-491.10
9813	06/15/23	Solenis, LLC	Pyr #: 441488, M.P. Chemicals - May 2023	JP Morgan Chase - Primary 7399		
			Inv #132332170 (PO#AB653683), M.P. Maint, Chemicals - Praestol (\$2.11/ lb.) f Inv #132332170 (PO#AB653683), M.P. Maint, Chemicals - Praestol (\$2.11/ lb.) f	7024 · Main Plant Chemicals 7024 · Main Plant Chemicals	Belvedere Tiburon	-2,407.28 -3,393.39
TOTAL						-5,800.67
9814	06/15/23	Special District Risk Management A	Member #7665, Life, Vision, DDS & LTD Ins - July 2023	JP Morgan Chase - Primary 7399		
			Employee Life & ADD Insurance - Inv #H442210 - July 2023 Employee Life & ADD Insurance - Inv #H442210 - July 2023 Employee Life & ADD Insurance - Inv #H442210 - July 2023 Employee LTD Insurance - Inv #H442210 - July 2023 Employee LTD Insurance - Inv #H442210 - July 2023 Employee LTD Insurance - Inv #H442210 - July 2023	8020.05 · Employee Health 8020.05 · Employee Health	Belvedere Tiburon:Paradise Tiburon Belvedere Tiburon:Paradise Tiburon	-71.69 -4.42 -100.69 -177.41 -10.94 -249.15

Num	Date	Name	Memo	Account	Class	Paid Amount
			Employee DDS Insurance - Inv #H442210 - July 2023 Employee DDS Insurance - Inv #H442210 - July 2023 Employee DDS Insurance - Inv #H442210 - July 2023 Employee Vision Insurance - Inv #H442210 - July 2023 Employee Vision Insurance - Inv #H442210 - July 2023 Employee Vision Insurance - Inv #H442210 - July 2023 Employee Vision Insurance - Inv #H442210 - July 2023	8020.05 · Employee Health 8020.05 · Employee Health	Belvedere Tiburon:Paradise Tiburon Belvedere Tiburon:Paradise Tiburon	-491.74 -30.32 -690.62 -85.70 -5.28 -120.37
TOTAL	-					-2,038.33
9815	06/15/23	TESCO Controls, Inc.	Cust #TIBU, M.P.Screw Press - May 2023	JP Morgan Chase - Primary 7399		
TOTAL			Inv #0079842-IN (PO#RC754208), ER Repair @ M.P. Screw Press Repairs - VF Inv #0079842-IN (PO#RC754208), ER Repair @ M.P. Screw Press Repairs - VF	9209 · ScrewPress PolyBlend Redundan 9209 · ScrewPress PolyBlend Redundan		-743.56 -1,048.14 -1,791.70
TOTAL	-					-1,791.70
9816	06/15/23	The Sourcing Group	SD5 P218 Legal Notices - May 2023	JP Morgan Chase - Primary 7399		
			Inv #540804, SD5 Sewer Fee Increase Mailers via USPO - May 2023 Inv #540804, SD5 Sewer Fee Increase Mailers via USPO - May 2023 Inv #540804, SD5 Sewer Fee Increase Mailers via USPO - May 2023	6056 · Postage 6056 · Postage 6056 · Postage	Belvedere Belvedere Tiburon	-976.32 -60.19 -1,371.19
TOTAL	-					-2,407.70
9817	06/15/23	Town of Tiburon	Fuel - March 2023	JP Morgan Chase - Primary 7399		
			Fuel - April 2023 Fuel - April 2023 Fuel - April 2023	7071 · Fuel 7071 · Fuel 7071 · Fuel	Belvedere Tiburon:Paradise Tiburon	-830.79 -51.22 -1,166.79
TOTAL	-					-2,048.80
9818	06/15/23	U.S. Bank	Acct#: 4246 0470 0067 9545 - April - May 2023	JP Morgan Chase - Primary 7399		
			Zoom, Staff Meetings + F&B at SD5 - April - May 2023 Zoom, Staff Meetings + F&B at SD5 - April - May 2023 Zoom, Staff Meetings + F&B at SD5 - April - May 2023 (TR) Travel Accomodations - WEF Conferences - April - May 2023 (TR) Travel Accomodations - WEF Conferences - April - May 2023 (TR) Travel Accomodations - WEF Conferences - April - May 2023 (TR) Travel Accomodations - WEF Conferences - April - May 2023 CWEATraining, Testing, Certs + test booklets - April - May 2023 CWEATraining, Testing, Certs + test booklets - April - May 2023 CWEATraining, Testing, Certs + test booklets - April - May 2023 Fast Trak re-up - April - May 2023 Fast Trak re-up - April - May 2023 Fast Trak re-up - April - May 2023 Collxn + Admin of Sewer Fee Circulars, CoM - April - May 2023 Collxn + Admin of Sewer Fee Circulars, CoM - April - May 2023 Collxn + Admin of Sewer Fee Circulars, CoM - April - May 2023 Mailers for Tiburon & Belvedere re Sewer Fees Circulars- April - May 2023 Mailers for Tiburon & Belvedere re Sewer Fees Circulars- April - May 2023 Plant Supplies - M.P. Supplies + Parts (Home Depot, Teledyne, - April - May 2023	6018.1 · Meetings & Travel 6020 · Continuing Education 6020 · Continuing Education 6020 · Continuing Education 6025 · Dues & Subscriptions 6025 · Dues & Subscriptions 6025 · Dues & Subscriptions 6039 · Legal 6039 · Legal 6039 · Legal 6056 · Postage 6056 · Postage 6056 · Postage 7021 · Plant Maintenance Supplies	Belvedere Tiburon:Paradise Tiburon Belvedere	-131.30 -8.10 -184.40 -348.75 -21.50 -489.79 -204.78 -12.63 -287.59 -10.14 -0.63 -14.24 -314.05 -19.36 -441.06 -314.05 -19.36 -441.07 -273.92

Num	Date	Name	Memo	Account	Class	Paid Amount
			Plant Supplies - M.P. Supplies + Parts (Home Depot, - April - May 2023 Plant Parts & Service - JRL Solenoid valves, Refund at M.P. Digester scaffolding Plant Parts & Service- Cl2 H2O troughs (Tap Plastics) - April - May 2023 Janitorial/Laundry supplies - April - May 2023 Janitorial/Laundry supplies - April - May 2023 Lab supplies - Amazon - April - May 2023 Lab supplies - Amazon - April - May 2023 12V, 14V batteries(Batteries Plus) - April - May 2023 12V, 14V batteries(Batteries Plus) - April - May 2023 R&S + VW of Marin - April - May 2023 R&S + VW of Marin - April - May 2023 R&S + VW of Marin - April - May 2023 Eye Safety Supplies - April - May 2023	7021 · Plant Maintenance Supplies 7022 · Plant Maint. Parts & Service 7022 · Plant Maint. Parts & Service 7023 · Janitorial Supplies & Service 7023 · Janitorial Supplies & Service 7025 · Lab Supplies & Chemicals 7025 · Lab Supplies & Chemicals 7025 · Lab Supplies & Chemicals 7025 · Lelectrical & Instrument 7027 · Electrical & Instrument 7072 · Maintenance 7072 · Maintenance 7072 · Maintenance 8515 · Safety 8515 · Safety 8515 · Safety	Tiburon Belvedere Tiburon Belvedere Tiburon Belvedere Tiburon Belvedere Tiburon Belvedere Tiburon Belvedere Tiburon:Paradise Tiburon Belvedere Tiburon:Paradise Tiburon	-386.12 -351.97 -496.15 -8.51 -11.99 -10.85 -15.30 -154.57 -217.89 -120.65 -7.44 -169.45 -88.14 -5.43 -123.79
TOTAL				,		-5,704.97
9819	06/15/23	U.S. Postal Service	Box rental #227, 12 Months, FY23-24 (AJE FY23-24)	JP Morgan Chase - Primary 7399		
			Box rental #227, 7.1.23- 6.30.24 (AJE FY23-24) Box rental #227, 7.1.23- 6.30.24 (AJE FY23-24) Box rental #227, 7.1.23- 6.30.24 (AJE FY23-24)	6056 · Postage 6056 · Postage 6056 · Postage	Belvedere Tiburon:Paradise Tiburon	-78.67 -4.85 -110.48
TOTAL						-194.00
9820	06/15/23	United States Treasury	IRS Form 720, Excise Tax for SD5 Retiree Hith, 2022, 2nd Qtr	JP Morgan Chase - Primary 7399		
			Tax ID#: 94-6003055 - IRS Form 720, Excise Tax for SD5 Retiree Hlth, 2022, 2n Tax ID#: 94-6003055 - IRS Form 720, Excise Tax for SD5 Retiree Hlth, 2022, 2n Tax ID#: 94-6003055 - IRS Form 720, Excise Tax for SD5 Retiree Hlth, 2022, 2n	8022.05 · Reitree Health 8022.05 · Reitree Health 8022.05 · Reitree Health	Belvedere Tiburon:Paradise Tiburon	-12.17 -0.75 -17.08
TOTAL						-30.00
9821	06/15/23	Univar	Cust ID #STDT001, Chemicals - June 2023	JP Morgan Chase - Primary 7399		
			Inv #51180136 (PO #AB653686) Sodium Bisulfite 25% (\$1.4750/Gal) - June 2023 Inv #51180136 (PO #AB653686) Sodium Bisulfite 25% (\$1.4750/Gal) - June 2023 Inv #51180136 (PO #AB653686) Sodium Bisulfite 25% (\$1.4750/Gal) - June 2023	7024 · Main Plant Chemicals 7025 · Lab Supplies & Chemicals 7024 · Main Plant Chemicals	Belvedere Tiburon:Paradise Tiburon	-3,079.36 -189.85 -4,324.77
TOTAL						-7,593.98
9822	06/15/23	USABlueBook	Cust #933682, M.P. Parts & Lab Supplies - May 2023	JP Morgan Chase - Primary 7399		
			Inv #SO3011347 (PO#AB653682), Lab supplies - May 2023 Inv #SO3011347 (PO#AB653682), Lab supplies - May 2023 Inv#00020641 (PO#AB653689). Inv#00009069 (PO#653682), Wands + Sensor, Inv#00020641 (PO#AB653689). Inv#00009069 (PO#653682), Wands + Sensor, Inv #00020842, Inv#00020641 (PO#AB653689), Lab Probes (2) - May 2023 Inv #00020842, Inv#00020641 (PO#AB653689), Lab Probes (2) - May 2023	7025 · Lab Supplies & Chemicals 7025 · Lab Supplies & Chemicals 7025 · Lab Supplies & Chemicals 7025 · Lab Supplies & Chemicals 7022 · Plant Maint. Parts & Service 7022 · Plant Maint. Parts & Service	Belvedere Tiburon Belvedere Tiburon Belvedere Tiburon	-124.41 -175.37 -380.51 -536.39 -664.14 -936.19
TOTAL						-2,817.01

Num	Date	Name	Memo	Account	Class	Paid Amount
9823	06/15/23	USP Technologies	Cust ID #STDT001, Chemicals - June 2023	JP Morgan Chase - Primary 7399		
			Inv #CIN470008495 (PO #RC654001) Sulfelox Totes (\$6.91/Gal) - June 2023 Inv #CIN470008495 (PO #RC654001) Sulfelox Totes (\$6.91/Gal) - June 2023	7024 · Main Plant Chemicals 7024 · Main Plant Chemicals	Belvedere Tiburon	-2,914.22 -4,108.00
TOTAL			, , , , , , , , , , , , , , , , , ,			-7,022.22
9824	06/15/23	Verizon Wireless	Acct #0342125502-00001: iPhones & BPS Comm - May - June 2023	JP Morgan Chase - Primary 7399		
			Inv #9934368494: Monthly SD5 EE Cell phone Charges (@ \$175/mo.Plan+\$15/e Inv #9934368494: Monthly SD5 EE Cell phone Charges (@ \$175/mo.Plan+\$15/e Inv #9934368494: Monthly SD5 EE Cell phone Charges (@ \$175/mo.Plan+\$15/e Inv #9934368494: Monthly Charges for BPS Telephone lines (BPS#2, #13+#14 / Inv #9934368494: Monthly Charges for P.C. PS Telephone lines (SF#1+#2+P.C Inv #9934368494: Taxes, Gov't Surcharges & Fees - May - June 2023 Inv #9934368494: Taxes, Gov't Surcharges & Fees - May - June 2023 Inv #9934368494: Taxes, Gov't Surcharges & Fees - May - June 2023		Belvedere Tiburon:Paradise Tiburon Belvedere Tiburon:Paradise Belvedere Tiburon:Paradise Tiburon	-323.01 -19.91 -453.66 -35.00 -35.00 -10.76 -0.66 -15.11
TOTAL	•					-893.11
9825	06/15/23	Waste Management of Redwood La	Acct #3-78482-75002, Sludge Disposal - April - May 2023	JP Morgan Chase - Primary 7399		
			Inv #0107837-1507-2, Sludge Disposal - 3 pick-ups @ 18.11 tons - April 2023 Inv #0107837-1507-2, Sludge Disposal - 3 pick-ups @ 18.11 tons - April 2023 Inv #0107837-1507-2, Sludge Disposal - 3 pick-ups @ 18.11 tons - April 2023 Inv #0108147-1507-3, Sludge Disposal - 8 pick-ups @ 46.45 tons - May 2023 Inv #0108147-1507-3, Sludge Disposal - 8 pick-ups @ 46.45 tons - May 2023 Inv #0108147-1507-3, Sludge Disposal - 8 pick-ups @ 46.45 tons - May 2023 Inv #0108147-1507-3, Sludge Disposal - 8 pick-ups @ 46.45 tons - May 2023	7029 · Main Plant Sludge Disposal 7043 · Paradise Sludge Disposal 7029 · Main Plant Sludge Disposal 7029 · Main Plant Sludge Disposal 7043 · Paradise Sludge Disposal 7029 · Main Plant Sludge Disposal	Belvedere Tiburon:Paradise Tiburon Belvedere Tiburon:Paradise Tiburon	-319.08 -19.67 -448.12 -1,137.48 -70.13 -1,597.51
TOTAL						-3,591.99
9826	06/15/23	Water Components & Building Supply	Acct #454, TPS Supplies - May 2023	JP Morgan Chase - Primary 7399		
			Inv #30607739 (PO#PC952165), M.P. Supplies - May 2023 Inv #30607739 (PO#PC952165), M.P. Supplies - May 2023 Inv #30608736 (PO#PC952166), M.P. Parts & Service - May 2023 Inv #30608736 (PO#PC952166), M.P. Parts & Service - May 2023	7021 · Plant Maintenance Supplies 7021 · Plant Maintenance Supplies 7022 · Plant Maint. Parts & Service 7022 · Plant Maint. Parts & Service	Belvedere Tiburon Belvedere Tiburon	-462.10 -651.39 -462.10 -651.39
TOTAL						-2,226.98
9827	06/15/23	Water Environment Federation	Member ID #17978425, Chad Bilsborough - April 2023 (AJE FY23-24)	JP Morgan Chase - Primary 7399		
TOTAL			R Cottrell (ID#17586993) 2023-24 WEF Membership Dues, Code #RE90BE - 8.1 R Cottrell (ID#17586993) 2023-24 WEF Membership Dues, Code #RE90BE - 8.1 R Cottrell (ID#17586993) 2023-24 WEF Membership Dues, Code #RE90BE - 8.1 R Cottrell (ID#17586993) 2023-24 WEF Membership Dues, Code #RE90BE - 7.1 R Cottrell (ID#17586993) 2023-24 WEF Membership Dues, Code #RE90BE - 7.1 R Cottrell (ID#17586993) 2023-24 WEF Membership Dues, Code #RE90BE - 7.1	6025 · Dues & Subscriptions 6025 · Dues & Subscriptions 6025 · Dues & Subscriptions 6025 · Dues & Subscriptions	Belvedere Tiburon:Paradise Tiburon Belvedere Tiburon:Paradise Tiburon	-127.12 -7.84 -178.54 -11.56 -0.71 -16.23

Num	Date	Name	Memo	Account	Class	Paid Amount
9828	06/15/23	Weco Industries, LLC	Acct #:MARINC, Rodder Truck Parts & Supplies - May 2023	JP Morgan Chase - Primary 7399		
			Inv #0051556-IN (PO#DL954023), Rodder Truck parts & Supplies - May 2023 Inv #0051556-IN (PO#DL954023), Rodder Truck parts & Supplies - May 2023 Inv #0051556-IN (PO#DL954023), Rodder Truck Parts & Equipment - May 2023 Inv #0051556-IN (PO#DL954023), Rodder Truck Parts & Equipment - May 2023	7072 · Maintenance 7072 · Maintenance 7072 · Maintenance 7072 · Maintenance	Belvedere Tiburon Belvedere Tiburon	-577.68 -814.32 -1,014.80 -1,430.50
TOTAL						-3,837.30
9829	06/15/23	WorkSmart Automation, Inc.	SD5 Comm System Maintenance - May 2023	JP Morgan Chase - Primary 7399		
			Inv #5308, SCADA TopView troubleshootTopView alarm, SCADA + Aveva - May Inv #5308, SCADA TopView troubleshootTopView alarm, SCADA + Aveva - May		Belvedere Tiburon	-307.10 -432.90
TOTAL						-740.00
9830	06/15/23	Alvarez, Joel	Mileage Reimb May 2023	JP Morgan Chase - Primary 7399		
			Drop off/Pick up VW @ dealership + inspections, 5.2.2023 Drop off/Pick up VW @ dealership + inspections, 5.2.2023 Drop off/Pick up VW @ dealership + inspections, 5.2.2023	6018 · Travel & Meetings 6018 · Travel & Meetings 6018 · Travel & Meetings	Belvedere Tiburon:Paradise Tiburon	-8.24 -0.51 -11.56
TOTAL						-20.31
9831	06/15/23	Balf, Abigail	EE Incentive Program - June 2023	JP Morgan Chase - Primary 7399		
			EE Incentive Program: CSU- Sac: Disinfection, laboratory Procedure + Math (V1) EE Incentive Program: CSU- Sac: Disinfection, laboratory Procedure + Math (V1) EE Incentive Program: CSU- Sac: Disinfection, laboratory Procedure + Math (V1) EE Incentive Program: CSU- Sac: Membrane Bioreactors, Cert #620837, June 2 EE Incentive Program: CSU- Sac: Membrane Bioreactors, Cert #620837, June 2 EE Incentive Program: CSU- Sac: Membrane Bioreactors, Cert #620837, June 2 Reimbursement re Barstow CC: Chemistry, Spring 2023 Reimbursement re Barstow CC: Chemistry, Spring 2023 Reimbursement re Barstow CC: Chemistry, Spring 2023 Health & Wellness Program Pymnt #2: 9 mo. membership at City Sports, FY22-23 Health & Wellness Program Pymnt #2: 9 mo. membership at City Sports, FY22-23 Health & Wellness Program Pymnt #2: 9 mo. membership at City Sports, FY22-23 Standby mileage: 5.15.2023, 5.21.2023 Standby mileage: 5.15.2023, 5.21.2023 Standby mileage: 5.15.2023, 5.21.2023	8005 · Employee Incentives 6020 · Continuing Education 6020 · Continuing Education 6020 · Continuing Education 8021.05 · EE Health & Wellness 8021.05 · EE Health & Wellness 8021.05 · EE Health & Wellness 6018.2 · Standby Mileage Expense Reimb 6018.2 · Standby Mileage Expense Reimb 6018.2 · Standby Mileage Expense Reimb	Belvedere Tiburon:Paradise Tiburon	-405.50 -25.00 -569.50 -405.50 -25.00 -569.50 -98.13 -6.05 -137.82 -121.65 -7.50 -170.85 -35.06 -2.16 -49.24
TOTAL	-					-2,628.46
9832	06/15/23	Bilsborough, Chad	Hith& Wilns Reimb. re FY22-23 - June 2023	JP Morgan Chase - Primary 7399		
			FY22-23 Health & Wellness Reimbursement - June 2023 FY22-23 Health & Wellness Reimbursement - June 2023 FY22-23 Health & Wellness Reimbursement - June 2023	8021.05 · EE Health & Wellness 8021.05 · EE Health & Wellness 8021.05 · EE Health & Wellness	Belvedere Tiburon:Paradise Tiburon	-243.30 -15.00 -341.70
TOTAL	•					-600.00

Num	Date	Name	Memo	Account	Class	Paid Amount
9833	06/15/23	Rosser, John	S/B Mileage Reimb May 2023	JP Morgan Chase - Primary 7399		
			SD5 M.P. M.P Digester - Belvedere SD5 P.C. private call-out SD5 M.P. M.P Digester - Tiburon Sd5 Call-out BPS#11 (2xs) - Belvedere SD5 Call-out TPS#5 + TPS#9 (3xs) - Tiburon	6018.2 · Standby Mileage Expense Reimb 6018.2 · Standby Mileage Expense Reimb	Belvedere Tiburon:Paradise Tiburon Belvedere Tiburon	-24.79 -57.36 -34.54 -114.73 -172.09
TOTAL						-403.51
9834	06/15/23	Salazar, Ignacio	EE Incentive + Mileage Reimb December 2022 - January 2023	JP Morgan Chase - Primary 7399		
			Employee Incentive/Con't Ed Stipend: Completion of CSUSac, Disinfection, Lab Employee Incentive/Con't Ed Stipend: Completion of CSUSac, Disinfection, Lab Employee Incentive/Con't Ed Stipend: Completion of CSUSac, Disinfection, Lab Reimbursement re Textbook + test booklet, 5.16.2023 Reimbursement re Textbook + test booklet, 5.16.2023 Reimbursement re Textbook + test booklet, 5.16.2023	8005 · Employee Incentives 8005 · Employee Incentives 8005 · Employee Incentives 6020 · Continuing Education 6020 · Continuing Education 6020 · Continuing Education	Belvedere Tiburon:Paradise Tiburon Belvedere Tiburon:Paradise Tiburon	-405.25 -20.50 -569.25 -22.30 -1.38 -31.32
TOTAL						-1,050.00
9835	06/15/23	Triola, Joseph	S/B Mileage Reimb - April 2023	JP Morgan Chase - Primary 7399		
			Standby Mileage Reimb. for Belvedere P&L, thru 5.28.2023 Standby Mileage Reimb. for Tiburon P&L, thru 5.28.2023	6018.2 · Standby Mileage Expense Reimb 6018.2 · Standby Mileage Expense Reimb		-51.10 -72.04
TOTAL						-123.14
9836	06/12/23	Dohrmann, Robin	FY22-23 Health & Wellness Reimbursement	JP Morgan Chase - Primary 7399		
			FY22-23 Health & Wellness Reimbursement FY22-23 Health & Wellness Reimbursement FY22-23 Health & Wellness Reimbursement	8021.05 · EE Health & Wellness 8021.05 · EE Health & Wellness 8021.05 · EE Health & Wellness	Belvedere Tiburon:Paradise Tiburon	-243.30 -15.00 -341.70
TOTAL						-600.00
9837	06/15/23	GovInvest, Inc.	FY23 GASB 75 Full Valuation Report - May 2023	JP Morgan Chase - Primary 7399		
			Inv #2023-4549, FY22-23 GASB 75 - Full Valuation - May 2023 Inv #2023-4549, FY22-23 GASB 75 - Full Valuation - May 2023 Inv #2023-4549, FY22-23 GASB 75 - Full Valuation - May 2023	6017 · Consulting Fees 6017 · Consulting Fees 6017 · Consulting Fees	Belvedere Tiburon:Paradise Tiburon	-1,622.00 -100.00 -2,278.00
TOTAL						-4,000.00

May 16 through June 15, 2023

VOID #1B

Num	Date	Name	Memo	Account	Class	Paid Amount
EFT	05/16/23	CalPERS	EFT Health Premium, Cust #4163206459 - June 2023	JP Morgan Chase - Primary 7399		
			Active Employee Health Premium - June 2023 Active Employee Health Premium - June 2023 Active Employee Health Premium - June 2023 Retiree Health Premium - June 2023 Retiree Health Premium - June 2023 Retiree Health Premium - June 2023 Active Employee Health Premium - June 2023 - Admin Fee Active Employee Health Premium - June 2023 - Admin Fee Active Employee Health Premium - June 2023 - Admin Fee Retiree Health Premium - June 2023 - Admin Fee Retiree Health Premium - June 2023 - Admin Fee Retiree Health Premium - June 2023 - Admin Fee	8020.05 · Employee Health 8020.05 · Employee Health 8020.05 · Employee Health 8022.05 · Reitree Health 8022.05 · Reitree Health 8022.05 · Reitree Health 8020.05 · Employee Health 8020.05 · Employee Health 8020.05 · Employee Health 8020.05 · Employee Health 8022.05 · Reitree Health 8022.05 · Reitree Health 8022.05 · Reitree Health	Belvedere Tiburon:Paradise Tiburon Belvedere Tiburon:Paradise Tiburon Belvedere Tiburon:Paradise Tiburon Belvedere Tiburon Belvedere Tiburon:Paradise Tiburon	-8,373.78 -516.26 -11,760.46 -428.61 -26.43 -601.97 -27.63 -1.70 -38.81 -9.40 -0.58 -13.21
TOTAL	-					-21,798.84
EFT	06/06/23	PERS	EFT PERS Pension - May 2023	JP Morgan Chase - Primary 7399		
TOTAL	-		Retirement May 2023 (Classic 1600 Rate): ER @ 14.030% EE @ 8.0% Retirement May 2023 (Classic 1600 Rate): ER @ 14.030%; EE @ 8.0% Retirement May 2023 (Classic 1600 Rate): ER @ 14.030%; EE @ 8.0% Retirement May 2023 (PEPRA Rates: ER @ 7.47%; EE @ 6.75% Retirement May 2023 (PEPRA Rates: ER @ 7.47%; EE @ 6.75% Retirement May 2023 (PEPRA Rates: ER @ 7.47%; EE @ 6.75%	8019.05 · PERS Retirement 8019.05 · PERS Retirement	Belvedere Tiburon:Paradise Tiburon Belvedere Tiburon:Paradise Tiburon	-5,038.58 -310.64 -7,076.38 -4,066.62 -250.72 -5,711.32 -22,454.26
То	06/15/23	GovInvest, Inc.	FY23 GASB 75 Full Valuation Report - May 2023	JP Morgan Chase - Primary 7399		
			Inv #2023-4549, FY22-23 GASB 75 - Full Valuation - May 2023 Inv #2023-4549, FY22-23 GASB 75 - Full Valuation - May 2023 Inv #2023-4549, FY22-23 GASB 75 - Full Valuation - May 2023	6017 · Consulting Fees 6017 · Consulting Fees 6017 · Consulting Fees	Belvedere Tiburon:Paradise Tiburon	-1,622.00 -100.00 -2,278.00
TOTAL	-					-4,000.00
9764	06/15/23	Access Answering Service	Acct #4080C, Answering Service - June 2023	JP Morgan Chase - Primary 7399		
			Inv #29843, Answering Service re SSO & Alarm Notifications - June 2023 Inv #29843, Answering Service re SSO & Alarm Notifications - June 2023 Inv #29843, Answering Service re SSO & Alarm Notifications - June 2023	8510 · Data/Alarms/IT Supp & Licensing 8510 · Data/Alarms/IT Supp & Licensing 8510 · Data/Alarms/IT Supp & Licensing	Belvedere Tiburon:Paradise Tiburon	-30.78 -1.90 -43.22
TOTAL	-					-75.90
9765	06/15/23	Ad-Lite Crane Service, Inc.	Crane Service @ M.P. Secondary Clarifier - May 2023	JP Morgan Chase - Primary 7399		
			Inv #18577 (PO#DL753097), M.P. Secondary Clarifier Crane Service - May 2023 Inv #18577 (PO#DL753097), M.P. Secondary Clarifier Crane Service - May 2023	7022 · Plant Maint. Parts & Service 7022 · Plant Maint. Parts & Service	Belvedere Tiburon	-570.54 -804.26
TOTAL	_					-1,374.80

Num	Date	Name	Memo	Account	Class	Paid Amount
9766	06/15/23	Alameda Electrical Distributors, Inc.	Cust #56156, Electrical & Grounds Maintenance - May 2023	JP Morgan Chase - Primary 7399		
			\$5587068.001, \$5587049.001 (PO#753069), Front Landscaping Lights - May 20 \$5587068.001, \$5587049.001 (PO#753069), Front Landscaping Lights - May 20 \$5585376.001, \$5585376.002 (PO#753069), Front Landscaping Lights - May 20 \$5585376.001, \$5585376.002 (PO#753069), Front Landscaping Lights - May 20 \$5585376.001, \$5585376.001, \$5585376.002, \$5587049.001 (PO#753069) - M \$5585376.001, \$5587068.001, \$5585376.002, \$5587049.001 (PO#753069) - M	7028 · Grounds Maintenance 7027 · Electrical & Instrument	Belvedere Tiburon Belvedere Tiburon Belvedere Tiburon	-252.18 -355.48 -252.18 -355.48 -252.18 -355.48
TOTAL						-1,822.98
9767	06/15/23	Alhambra	Acct #547945611762129, Water - May 2023	JP Morgan Chase - Primary 7399		
			Inv #12012314 052623, Water - May 2023 Inv #12012314 052623, Water - May 2023 Inv #12012314 052623, Water - May 2023	7023 · Janitorial Supplies & Service 7042 · Paradise Supplies & Chemicals 7023 · Janitorial Supplies & Service	Belvedere Tiburon:Paradise Tiburon	-82.68 -5.10 -116.11
TOTAL						-203.89
9768	06/15/23	APG Neuros, Inc.	M.P. Parts + Service - March 2023	JP Morgan Chase - Primary 7399		
			Inv #17292 (PO#RC955689), M.P. Parts + Service: 3C3-Coated VFD for Nx30 Inv #17292 (PO#RC955689), M.P. Parts + Service: 3C3-Coated VFD for Nx30	7022 · Plant Maint. Parts & Service 7022 · Plant Maint. Parts & Service	Belvedere Tiburon	-8,758.53 -12,346.37
TOTAL						-21,104.90
9769	06/15/23	AquaFix, Inc.	SD5 Lab Test Kits - May 2023	JP Morgan Chase - Primary 7399		
			Inv #IN007573 (PO#AB653685), SD5 Lab chemical test kits - May 2023 Inv #IN007573 (PO#AB653685), SD5 Lab chemical test kits - May 2023	7025 · Lab Supplies & Chemicals 7025 · Lab Supplies & Chemicals	Belvedere Tiburon	-581.00 -819.00
TOTAL						-1,400.00
9771	06/15/23	AT&T	Acct #960732-76375559 - May 2023	JP Morgan Chase - Primary 7399		
			PC Plant Telephones - May 2023 PC Pumps & Lines Telephones - May 2023 Tib Pumps & Lines Telephones - May 2023	8532 · Paradise Cove Telephones 8533 · Pumps & Lines Telephones 8533 · Pumps & Lines Telephones	Tiburon:Paradise Tiburon:Paradise Tiburon	-205.41 -12.66 -288.48
TOTAL						-506.55
9772	06/15/23	Banshee Networks, Inc.	Acct #400M14, M.P. Parts & Service - April 2023	JP Morgan Chase - Primary 7399		
			Inv #15864: 4.05.2023 - 5.01.2023: SD5 IT Support/Software upgrades/software Inv #15864: 4.05.2023 - 5.01.2023: SD5 IT Support/Software upgrades/software Inv #15864: 4.05.2023 - 5.01.2023: SD5 IT Support/Software upgrades/software	8510 · Data/Alarms/IT Supp & Licensing 8510 · Data/Alarms/IT Supp & Licensing 8510 · Data/Alarms/IT Supp & Licensing	Belvedere Tiburon:Paradise Tiburon	-623.59 -38.45 -875.78
TOTAL						-1,537.82
9773	06/15/23	Bay City Boiler	Acct #274428, M.P. Flue - May 2023	JP Morgan Chase - Primary 7399		

Num	Date	Name	Memo	Account	Class	Paid Amount
			Inv #26307 (PO#RC754209), M.P. ER Boiler Rental + Install - May 2023	7022 · Plant Maint. Parts & Service 7022 · Plant Maint. Parts & Service	Belvedere Tiburon	-2,224.40 -3,135.60
			Inv #26307 (PO#RC754209), M.P. ER Boiler Rental + Install - May 2023 Inv #26308 (PO#RC754209), M.P. Boiler service - May 2023	7022 · Plant Maint. Parts & Service 7022 · Plant Maint. Parts & Service	Belvedere	-3,135.60 -2,408.78
			Inv #26308 (PO#RC754209), M.P. Boiler service - May 2023	7022 · Plant Maint. Parts & Service	Tiburon	-3,395.51
			Inv #26396 (PO#CB953679), M.P. Boiler service - May 2023	7022 · Plant Maint. Parts & Service	Belvedere	-880.52
			Inv #26396 (PO#CB953679), M.P. Boiler service - May 2023	7022 · Plant Maint. Parts & Service	Tiburon	-1,241.21
			Inv #26397 (PO#CB953679), M.P. Boiler service - May 2023 Inv #26397 (PO#CB953679), M.P. Boiler service - May 2023	7022 · Plant Maint. Parts & Service 7022 · Plant Maint. Parts & Service	Belvedere Tiburon	-1,214.54 -1,712.06
			Inv #26555 (PO#CB953679), M.P. Boiler service - May 2023	7022 · Plant Maint. Parts & Service	Belvedere	-522.90
			Inv #26555 (PO#CB953679), M.P. Boiler service - May 2023	7022 · Plant Maint. Parts & Service	Tiburon	-737.10
TOTAL	-					-17,472.62
9774	06/15/23	Brelje and Race Laboratories, Inc.	M.P./P.C. Plant Samples - April 2023	JP Morgan Chase - Primary 7399		
			Inv #148618: M.P. Samples - April 2023	7051 · Main Plant Lab Monitoring	Belvedere	-597.25
			Inv #148618: M.P. Samples - April 2023	7052 · Paradise Cove Monitoring	Tiburon:Paradise	-60.84
			Inv #148618: M.P. Samples - April 2023	7051 · Main Plant Lab Monitoring	Tiburon	-841.91
TOTAL	-					-1,500.00
9775	06/15/23	Burke, Williams & Sorensen, LLP	Legal Advice - May 2023	JP Morgan Chase - Primary 7399		
			Inv #302178, DCS - May 2023	6039 · Legal	Belvedere	-281.01
			Inv #302178, DCS - May 2023	6039 · Legal	Tiburon:Paradise	-17.33
			Inv #302178, DCS - May 2023	6039 · Legal	Tiburon	-394.66
			Inv #302178, Non-Compliance - May 2023 Inv #302178, Non-Compliance - May 2023	6039 · Legal 6039 · Legal	Belvedere Tiburon:Paradise	-13.14 -0.81
			Inv #302178, Non-Compliance - May 2023	6039 · Legal	Tiburon	-18.45
			Inv #302178, Zoning - May 2023	6039 · Legal	Belvedere	-447.06
			Inv #302178, Zoning - May 2028	6039 · Legal	Tiburon:Paradise	-27.56
			Inv #302178, Zoning - May 2023	6039 · Legal	Tiburon	-627.87
			Inv #302178, 2022 Sewer Rehab Exceptions - May 2023 Inv #302178, BWS disbursements - May 2023	6039 · Legal 6039 · Legal	Tiburon Belvedere	-377.11 -52.31
			Inv #302178, BWS disbursements - May 2023	6039 · Legal	Tiburon:Paradise	-3.23
			Inv #302178, BWS disbursements - May 2023	6039 · Legal	Tiburon	-73.46
TOTAL	-					-2,334.00
9776	06/15/23	Cal-West Rentals, Inc.	Cust ID# 373124, M.P. Secondary Clarifier Scaffolding - April - May 2023	JP Morgan Chase - Primary 7399		
			Inv #378767, Secondary Clarifier Project - April - May 2023	7022 · Plant Maint. Parts & Service	Belvedere	-195.22
			Inv #378767, Secondary Clarifier Project - April - May 2023	7022 · Plant Maint. Parts & Service	Tiburon	-275.18
TOTAL	-					-470.40
9777	06/15/23	Caltest Analytical Laboratory	Acct: Tiburon5: M.P./P.C. Lab Sampling - April - May 2023	JP Morgan Chase - Primary 7399		
			M.P B: #708137, #708394, #708421, #708653, #708925, #709144 - April - Ma	7051 · Main Plant Lab Monitoring	Belvedere	-1,501.57
			P.C #708544 - April - May 2023	7052 · Paradise Cove Monitoring	Tiburon:Paradise	-81.70
			M.P T: #708137, #708394, #708421, #708653, #708925, #709144 - April - Ma	7051 · Main Plant Lab Monitoring	Tiburon	-2,116.68

Num	Date	Name	Memo	Account	Class	Paid Amount
TOTAL						-3,699.95
9778	06/15/23	Caltronics Business Systems, Inc.	Acct #SD15, Multi-purpose Copier Contract - April 2023	JP Morgan Chase - Primary 7399		
			Inv #379020, Konica Multi-purpose copier (C308) contract - May 2023 Inv #379020, Konica Multi-purpose copier (C308) contract - May 2023 Inv #379020, Konica Multi-purpose copier (C308) contract - May 2023	6047 · Office Supplies 6047 · Office Supplies 6047 · Office Supplies	Belvedere Tiburon:Paradise Tiburon	-112.86 -6.96 -158.51
TOTAL						-278.33
9779	06/15/23	Cintas Corporation #626	Acct #626-00821, PPE/Safetywear - May 2023	JP Morgan Chase - Primary 7399		
			Inv #4154605966, #4155305520, #4156003163, 4156715776, #4157386833, #4 Inv #4154605966, #4155305520, #4156003163, 4156715776, #4157386833, #4 Inv #4154605966, #4155305520, #4156003163, 4156715776, #4157386833, #4 #1903995480, #1904002027 - May/June 2023 #1903995480, #1904002027 - May/June 2023 #1903995480, #1904002027 - May/June 2023	8520 · Personal Protection/Safety Wear 8520 · Personal Protection/Safety Wear	Belvedere Tiburon:Paradise Tiburon Belvedere Tiburon:Paradise Tiburon	-99.35 -6.13 -139.53 -174.19 -10.74 -244.64
TOTAL			Y			-674.58
9780	06/15/23	Comcast Business	Acct# 963 425 517, VOIP Service - June 2023	JP Morgan Chase - Primary 7399		
			Inv #170234004, VOIP Phone Service (14) Land Line Phones - June 2023 Inv #170234004, VOIP Phone Service (14) Land Line Phones - June 2023 Inv #170234004, VOIP Phone Service (14) Land Line Phones - June 2023	8531 · Main Plant Telephones 8532 · Paradise Cove Telephones 8531 · Main Plant Telephones	Belvedere Tiburon:Paradise Tiburon	-150.40 -9.27 -211.22
TOTAL						-370.89
9781	06/15/23	Comcast Business	Acct# 8155 30 011 0149465, Bus. Voice, Internet & Cable - June - July 2023	JP Morgan Chase - Primary 7399		
			Bundle: Cable (\$234.75 + add'l fees \$59.75) June - July 2023 Bundle: Cable (\$234.75 + add'l fees \$59.75) June - July 2023 Bundle: Cable (\$234.75 + add'l fees \$59.75) June - July 2023 Bundle: Internet (\$24.95+\$10 add'l fees) June - July 2023 Bundle: Internet (\$24.95+\$10 add'l fees) June - July 2023 Bundle: Internet (\$24.95+\$10 add'l fees) June - July 2023 Bundle: Land Line Phones (\$249.50+\$18.85 add'l Fees) June - July 2023 Bundle: Land Line Phones (\$249.50+\$18.85 add'l Fees) June - July 2023 Bundle: Land Line Phones (\$249.50+\$18.85 add'l Fees) June - July 2023 Bundle: Land Line Phones (\$249.50+\$18.85 add'l Fees) June - July 2023	8510 · Data/Alarms/IT Supp & Licensing 8510 · Data/Alarms/IT Supp & Licensing 8531 · Main Plant Telephones 8532 · Paradise Cove Telephones 8531 · Main Plant Telephones	Belvedere Tiburon:Paradise Tiburon Belvedere Tiburon:Paradise Tiburon Belvedere Tiburon:Paradise Tiburon:Paradise	-111.31 -6.86 -156.33 -20.33 -1.25 -28.55 -52.35 -3.23 -73.51
TOTAL						-453.72
9782	06/15/23	CWEA	Certificates & Membership Renewals - August 2023 (AJE FY24-25)	JP Morgan Chase - Primary 7399		
			I Salazar (#434358), Membership Renewal: 8.1.2023 -6.30.2024 I Salazar (#434358), Membership Renewal: 8.1.2023 -6.30.2024 I Salazar (#434358), Membership Renewal: 8.1.2023 -6.30.2024 I Salazar (#434358), Membership Renewal: (AJE FY24-25): 7.1.2024 I Salazar (#434358), Membership Renewal: (AJE FY24-25): 7.1.2024 I Salazar (#434358), Membership Renewal: (AJE FY24-25): 7.1.2024	6025 · Dues & Subscriptions 6025 · Dues & Subscriptions	Belvedere Tiburon:Paradise Tiburon Belvedere Tiburon:Paradise Tiburon	-75.09 -4.63 -105.45 -6.82 -0.42 -9.59

Num	Date	Name	Memo	Account	Class	Paid Amount
TOTAL						-202.00
9783	06/15/23	D&K Auto Service	SD5 Vehicle Maint., May 2022	JP Morgan Chase - Primary 7399		
			Inv #71086, PO#954103 2011 Chevy Silverado 1500 - breakpads+resurface fr Inv #71086, PO#954103 2011 Chevy Silverado 1500 - breakpads+resurface fr Inv #71086, PO#954103 2011 Chevy Silverado 1500 - breakpads+resurface fr	7072 · Maintenance	Belvedere Tiburon:Paradise Tiburon	-166.30 -10.25 -233.56
TOTAL						-410.11
9784	06/15/23	DKF Solutions Group, LLC	My Safety Officer Subscription + CalOSHA Training - May 2023	JP Morgan Chase - Primary 7399		
			Inv #21327 (2nd Partial Pymnt), (PO #2107131) - DKF CalOSHA Safety - May Inv #21327 (2nd Partial Pymnt), (PO #2107131) - DKF CalOSHA Safety - May Inv #21327 (2nd Partial Pymnt), (PO #2107131) - DKF CalOSHA Safety - May Inv #21359, DKF Monthly "TrainingLINK" Subscription - June 2023 Inv #21359, DKF Monthly "TrainingLINK" Subscription - June 2023	8515 · Safety 8515 · Safety 8515 · Safety 8515 · Safety 8515 · Safety 8515 · Safety	Belvedere Tiburon:Paradise Tiburon Belvedere Tiburon:Paradise Tiburon	-1,063.43 -65.56 -1,493.52 -160.17 -9.88 -224.95
TOTAL						-3,017.51
9785	06/15/23	Doc Bailey Construction Equipment,	Crane Service @ M.P. Boom Truck - May 2023	JP Morgan Chase - Primary 7399		
			Inv #39291, Crane service: Boom Truck repairs & replacements at M.P May 20 Inv #39291, Crane service: Boom Truck repairs & replacements at M.P May 20 Inv #39291, Crane service: Boom Truck repairs & replacements at M.P May 20		Belvedere Tiburon:Paradise Tiburon	-2,329.24 -143.60 -3,271.28
TOTAL						-5,744.12
9787	06/15/23	Fastenal Company	CASA10962, M.P. Supplies - May 2023	JP Morgan Chase - Primary 7399		
			Inv #65621 (PO#654038) restock at SD5 M.P. Supplies - May 2023 Inv #65621 (PO#654038) restock at SD5 M.P. Supplies - May 2023 Inv #65445 (PO#754204) restock at SD5 M.P. Supplies - May 2023 Inv #65445 (PO#754204) restock at SD5 M.P. Supplies - May 2023 Inv #65009 (PO#654038) restock at SD5 M.P. Supplies - May 2023 Inv #65009 (PO#654038) restock at SD5 M.P. Supplies - May 2023 Inv #65697 (PO#654038) restock at SD5 M.P. Supplies - May 2023 Inv #65697 (PO#654038) restock at SD5 M.P. Supplies - May 2023 Inv #65697 (PO#654038) restock at SD5 M.P. Supplies - May 2023 Inv #65697 (PO#654038) restock at SD5 M.P. Supplies - May 2023	7021 · Plant Maintenance Supplies 7021 · Plant Maintenance Supplies	Belvedere Tiburon Belvedere Tiburon Belvedere Tiburon Belvedere Tiburon	-122.86 -173.19 -2,968.17 -4,184.04 -454.46 -640.62 -205.03 -289.03
TOTAL						-9,037.40
9788	06/15/23	Goodman Building Supply Co.	Acct #20070, M.P. Supplies & Tools - May 2023	JP Morgan Chase - Primary 7399		
			Inv #869564 (PO#955708) - Electrical plugs & 1 Ratcheting pipe cutter - May 2023 Inv #869564 (PO#955708) - Electrical plugs & 1 Ratcheting pipe cutter - May 2023	7021 · Plant Maintenance Supplies 7021 · Plant Maintenance Supplies	Belvedere Tiburon	-70.34 -99.15
TOTAL						-169.49
9789	06/15/23	HDR Engineering, Inc.	Consulting, SD5 MP Digester - May 2023	JP Morgan Chase - Primary 7399		

Num	Date	Name	Memo	Account	Class	Paid Amount
			Inv #1200525593, HDR Consulting, SD5 M.P. Digester Rehab & Cleaning - May Inv #1200525593, HDR Consulting, SD5 M.P. Digester Rehab & Cleaning - May Inv #1200501992, HDR Consulting, SD5 P.C. Itemizing of projects, Improvement Inv #1200508660, HDR Consulting, SD5 P.C. Preparation of technical reports re	9213 · M.P. Digester 9213 · M.P. Digester 6017 · Consulting Fees 6017 · Consulting Fees	Belvedere Tiburon Tiburon:Paradise Tiburon:Paradise	-1,275.25 -1,797.64 -3,910.08 -3,732.27
TOTAL						-10,715.24
9790	06/15/23	HF&H Consultants, LLC	Consulting - May 2023	JP Morgan Chase - Primary 7399		
			Inv #9720216, Project #W3829, SD5 Sewer Rate Study - May 2023 Inv #9720216, Project #W3829, SD5 Sewer Rate Study - May 2023 Inv #9720216, Project #W3829, SD5 Sewer Rate Study - May 2023	6017 · Consulting Fees 6017 · Consulting Fees 6017 · Consulting Fees	Belvedere Tiburon:Paradise Tiburon	-3,831.98 -236.25 -5,381.77
TOTAL						-9,450.00
9791	06/15/23	Jackson's Hardware, Inc.	Acct #7601, Uniforms/Lab supplies - May 2023	JP Morgan Chase - Primary 7399		
			Inv #130917 (P.O.#: 653690), PPE/Safety wear - May 2023 Inv #130917 (P.O.#: 653690), PPE/Safety wear - May 2023 Inv #130917 (P.O.#: 653690), PPE/Safety wear - May 2023 Inv #123041 (PO#952156), PPE/Uniforms - February 2023 Inv #123041 (PO#952156), PPE/Uniforms - February 2023	8520 · Personal Protection/Safety Wear 8520 · Personal Protection/Safety Wear 8520 · Personal Protection/Safety Wear 7025 · Lab Supplies & Chemicals 7025 · Lab Supplies & Chemicals	Belvedere Tiburon:Paradise Tiburon Belvedere Tiburon:Paradise	-52.79 -3.25 -74.14 -32.53 -45.86
TOTAL						-208.57
9792	06/15/23	JM Integration, LLC	M.P. Parts & Service - June 2023	JP Morgan Chase - Primary 7399		
			Inv #23270 (Agrmnt #: Q230413): programming at PLC/replace Tesco LIC conrol Inv #23270 (Agrmnt #: Q230413): programming at PLC/replace Tesco LIC conrol	7022 · Plant Maint. Parts & Service 7022 · Plant Maint. Parts & Service	Belvedere Tiburon	-544.48 -767.52
TOTAL						-1,312.00
9793	06/15/23	JWC Environmental	Cust ID #5034423, M.P. Parts & Service - May 2023	JP Morgan Chase - Primary 7399		
			Inv #115014 (PO#954020), M.P. Parts: New Cutter Cartidge re M.P. headworks Inv #115014 (PO#954020), M.P. Parts: New Cutter Cartidge re M.P. headworks Inv #115014 (PO#954020), M.P. Parts: New Cutter Cartidge re M.P. Digester line Inv #115014 (PO#954020), M.P. Parts: New Cutter Cartidge re M.P. Digester line	7022 · Plant Maint. Parts & Service 7022 · Plant Maint. Parts & Service	Belvedere Tiburon Belvedere Tiburon	-9,773.94 -13,777.73 -5,386.03 -7,592.35
TOTAL						-36,530.05
9794	06/15/23	Linscott Engineering Contractors Inc.	SD5 P.C. P&L - May 2023	JP Morgan Chase - Primary 7399		
			Inv #4081, Emergency Repair to clear sewer main at 233 Roundhill Rd. (165 Hrs Inv #4083, Emergency Repair to clear 8" sewer force main @ 210 San Rafael (2	7013 · Emergency Line Repair 7013 · Emergency Line Repair	Belvedere Belvedere	-26,292.32 -20,316.10
TOTAL						-46,608.42
9795	06/15/23	Lystek Int'l, LTD	Biosolids Transport - April - May 2023	JP Morgan Chase - Primary 7399		
			Inv #153-691, Biosolids Transport to Lystek Facility (8.19WT) - April 2023	7029 · Main Plant Sludge Disposal	Belvedere	-318.00

Num	Date	Name	Memo	Account	Class	Paid Amount
			Inv #153-691, Biosolids Transport to Lystek Facility (8.19WT) - April 2023 Inv #153-679, Biosolids Transport to Lustek Facility (8.73 WT) - May 2023 Inv #153-679, Biosolids Transport to Lustek Facility (8.73 WT) - May 2023	7029 · Main Plant Sludge Disposal 7029 · Main Plant Sludge Disposal 7029 · Main Plant Sludge Disposal	Tiburon Belvedere Tiburon	-448.26 -338.96 -477.82
TOTAL						-1,583.04
9796	06/15/23	McCampbell Analytical, Inc.	M.P. Monitoring, Acute & Aquatic Toxicity Testing - May 2023	JP Morgan Chase - Primary 7399		
			Inv #2305522 (3 tests), M.P. Monitoring, Aquatic Acute Toxicity Testing - May 2023 Inv #2305522 (3 tests), M.P. Monitoring, Aquatic Acute Toxicity Testing - May 2023 Inv #2305523 (2 tests), M.P. Monitoring, Chronic Acute Toxicity, Mysid Daily Ren Inv #2305523 (2 tests), M.P. Monitoring, Chronic Acute Toxicity, Mysid Daily Ren	7053 · Chronic Toxicity 7053 · Chronic Toxicity 7053 · Chronic Toxicity 7053 · Chronic Toxicity	Belvedere Tiburon Belvedere Tiburon	-461.69 -650.81 -795.76 -1,121.74
TOTAL						-3,030.00
9797	06/15/23	Medical Center of Marin, ES A/R	Acct #:SDN5_B1, I Salazar - April 2023	JP Morgan Chase - Primary 7399		
			Inv #00170715-00, Employee Health: Hep B Vacc. Injection for R Hage - April 2 Inv #00170715-00, Employee Health: Hep B Vacc. Injection for R Hage April 2 Inv #00170715-00, Employee Health: Hep B Vacc. Injection for R Hage - April 2	8020.05 · Employee Health 8020.05 · Employee Health 8020.05 · Employee Health	Belvedere Tiburon:Paradise Tiburon	-50.69 -3.13 -71.18
TOTAL						-125.00
9798	06/15/23	MidAmerica Administrative & Retire	HRA Retiree Health Reimb. Admin Fees, 1Q23 - May 2023	JP Morgan Chase - Primary 7399		
			Inv #MAR2023, FSA + HRA Retiree Health Reimb. Admin Fees, 1Q23 - May 2023 Inv #MAR2023, FSA + HRA Retiree Health Reimb. Admin Fees, 1Q23 - May 2023 Inv #MAR2023, FSA + HRA Retiree Health Reimb. dmin Fees, 1Q23 - May 2023	8022.05 · Reitree Health 8022.05 · Reitree Health 8022.05 · Reitree Health	Belvedere Tiburon:Paradise Tiburon	-91.24 -5.63 -128.13
TOTAL			(1)			-225.00
9799	06/15/23	MidAmerica Administrative & Retire	HRA Retiree Health Reimb. + FSA Admin Fees, 4Q22 - March 2023	JP Morgan Chase - Primary 7399		
			Inv #DEC2022, HRA Retiree Health Reimb. Admin Fees, 4Q22 - March 2023 Inv #DEC2022, HRA Retiree Health Reimb. Admin Fees, 4Q22 - March 2023 Inv #DEC2022, HRA Retiree Health Reimb. Admin Fees, 4Q22 - March 2023 Inv #0209446, Admin/Platform FSA Fees, 4Q22 - March 2023 Inv #0209446, Admin/Platform FSA Fees, 4Q22 - March 2023 Inv #0209446, Admin/Platform FSA Fees, 4Q22 - March 2023	8022.05 · Reitree Health 8022.05 · Reitree Health 8022.05 · Reitree Health 8021.15 · EE Medical FSA (PreTax) 8021.15 · EE Medical FSA (PreTax) 8021.15 · EE Medical FSA (PreTax)	Belvedere Tiburon:Paradise Tiburon Belvedere Tiburon:Paradise Tiburon	-70.96 -4.38 -99.66 -20.28 -1.25 -28.47
TOTAL						-225.00
9800	06/15/23	Mill Valley Refuse Service, Inc.	Acct #032945, Garbage Service + 1 yd rental - June 2023	JP Morgan Chase - Primary 7399		
			Garbage Service, Including 1 yd trash + 1 yd cardboard rental - June 2023 Garbage Service, Including 1 yd trash + 1 yd cardboard rental - June 2023	7023 · Janitorial Supplies & Service 7023 · Janitorial Supplies & Service	Belvedere Tiburon	-107.18 -151.09
TOTAL						-258.27
9801	06/15/23	Miller Pacific Engineering Group	Geotech Srvcs, Tiburon - March 2023	JP Morgan Chase - Primary 7399		

Num	Date	Name	Memo	Account	Class	Paid Amount
			Inv #25960, Geotech density testing + lab compaction curve Srvcs (3.13.2023 - 3	9301 · Tiburon Sewer Line Rehab Prog	Tiburon	-609.90
TOTAL						-609.90
9802	06/15/23	Nute Engineering Corp.	Consulting & Engr. Srvcs - Feb - June 2023	JP Morgan Chase - Primary 7399		
			Inv #8999, Cove Rd. pump station Improvements - February 2023 Inv #22654, Cove Rd. pump station Improvements - June 2023 Inv #22657, FY22-23 Sewer Rehab Project, technical admin support - June 2023 Inv #22657, FY22-23 Sewer Rehab Project, technical admin support - June 2023	6017 · Consulting Fees 6017 · Consulting Fees 6017 · Consulting Fees 6017 · Consulting Fees	Belvedere Belvedere Belvedere Tiburon	-1,494.00 -999.00 -252.00 -378.00
TOTAL						-3,123.00
9803	06/15/23	Pacific Gas & Electric	Acct #2908031411-4, Utilities - May 2023	JP Morgan Chase - Primary 7399		
			Acct #2908031411-4, Main Plant Utilities - May 2023 Acct #2908031411-4, P.C. Plant Utilities - May 2023 Acct #2908031411-4, Main Plant Utilities - May 2023 Acct #2908031411-4, Belv Pump St Utilities - May 2023 Acct #2908031411-4, P.C. Pump St Utilities - May 2023 Acct #2908031411-4, Tib Pump St Utilities - May 2023	8542 · Main Plant Utilities 8543 · Paradise Cove Utilities 8542 · Main Plant Utilities 8544 · Pump Station Utilities 8544 · Pump Station Utilities 8544 · Pump Station Utilities	Belvedere Tiburon:Paradise Tiburon Belvedere Tiburon:Paradise Tiburon	-7,614.05 -1,977.03 -10,733.07 -1,549.26 -304.32 -3,011.61
TOTAL						-25,189.34
9804	06/15/23	Pipe Spy Marin	10 Tara View Rd., Tiburon - March 2023	JP Morgan Chase - Primary 7399		
			Snaking/clearing sewer line obstructions @ 10 Tara View Rd - March 20, 21, 22,	7011 · Pumps & Lines Maintenance	Tiburon	-3,687.50
TOTAL						-3,687.50
9805	06/15/23	PLATT Electric Supply	Cust #02241 8759, Groundscaping - June 2023	JP Morgan Chase - Primary 7399		
			Inv #4B80345 (PO#JT652186), Front landscaping lights - June 2023 Inv #4B80345 (PO#JT652186), Front landscaping lights - June 2023	7027 · Electrical & Instrument 7027 · Electrical & Instrument	Belvedere Tiburon	-84.47 -119.08
TOTAL						-203.55
9806	06/15/23	Regional Monitoring Program c/o SF	M.P. Permit/Core+AMR Fees - RMP 2023 (AJE FY23-24)	JP Morgan Chase - Primary 7399		
TOTAL			Inv #3023301, 2023 Annual Fee (POWTs) - Regional Monitoring Program for Tra Inv #3023301, 2023 Annual Fee (POWTs) - Regional Monitoring Program for Tra Inv #3023301, 2023 Annual Fee (POWTs) - Regional Monitoring Program for Tra Inv #3023301, 2023 Annual Fee (POWTs) - Regional Monitoring Program for Tra	7062 · Permits/Fees - General 7062 · Permits/Fees - General 7062 · Permits/Fees - General 7062 · Permits/Fees - General	Belvedere Tiburon Belvedere Tiburon	-2,316.74 -3,265.76 -2,316.74 -3,265.76 -11,165.00
						,
9807	06/15/23	Robert L Talavera, LLC	SSGIS ArcView Support - May 2023	JP Morgan Chase - Primary 7399		
			Inv #RLT0523F1, SSGIS ArcView Support: Upload pipe history data, install, test, Inv #RLT0523F1, SSGIS ArcView Support: Upload pipe history data, install, test,		Belvedere Tiburon:Paradise	-60.83 -3.75

Num	Date	Name	Memo	Account	Class	Paid Amount
			Inv #RLT0523F1, SSGIS ArcView Support: Upload pipe history data, install, test,	8510 · Data/Alarms/IT Supp & Licensing	Tiburon	-85.42
TOTAL						-150.00
9809	06/15/23	Staples, Inc.	Acct #60111000714, Office Supplies - May 2023	JP Morgan Chase - Primary 7399		
			Inv #3261603351, Inv #3267768901 - Admin Supplies - May - June 2023 Inv #3261603351, Inv #3267768901 - Admin Supplies - May - June 2023 Inv #3261603351, Inv #3267768901 - Admin Supplies - May - June 2023 Inv #3268179371 (PO#953080) - Janitorial Supplies for M.P May 2023 Inv #3268179371 (PO#953080) - Janitorial Supplies for M.P May 2023	6047 · Office Supplies 6047 · Office Supplies 6047 · Office Supplies 7023 · Janitorial Supplies & Service 7023 · Janitorial Supplies & Service	Belvedere Tiburon:Paradise Tiburon Belvedere Tiburon	-86.01 -5.30 -120.80 -355.47 -501.08
TOTAL						-1,068.66
9810	06/15/23	Roy's Sewer Service, Inc.	Tib & Belv P&L, April - May 2023	JP Morgan Chase - Primary 7399		
			Inv #221706, Cleared SD5 Clogged 8" line at M.P. Digester - 5.19.2023 Inv #221706, Cleared SD5 Clogged 8" line at M.P. Digester - 5.19.2023 Inv #221809, Main Plant: Multiple Vactor Loads emptied at RWD Landfill - 5.4.2023 Inv #221809, Main Plant: Multiple Vactor Loads emptied at RWD Landfill - 5.4.2023 Inv #221735, Pumped + cleaned tanks @ P.C 5.2.2023. Inv #222002, Attempted to clear SD5 clogged 8" at M.P. Digester - 5.21.2023 Inv #222002, Attempted to clear SD5 clogged 8" at M.P. Digester - 5.21.2023	7011 · Pumps & Lines Maintenance 7011 · Pumps & Lines Maintenance	Belvedere Tiburon Belvedere Tiburon Tiburon:Paradise Belvedere Tiburon	-606.94 -855.56 -4,648.00 -6,552.00 -2,750.00 -2,075.00 -2,925.00
TOTAL						-20,412.50
9811	06/15/23	Royal Wholesale	Acct#: 50-93968: Electric Supplies - June 2023	JP Morgan Chase - Primary 7399		
			Inv #7914-1055504 (PO#652 77), Electrical Breaker/MCC Replacement - May 2 Inv #7914-1055504 (PO#6521 7), Electrical Breaker/MCC Replacement - May 2 Inv #7914-1054891 (PO#6521 77), Electrical supplies/MCC Replacement - April 2 Inv #7914-1054891 (PO#6521 77) Electrical supplies/MCC Replacement - April 2 Inv #7914-1052143 (PO#6521 77), Electrical supplies/MCC Replacement - April 2 Inv #7914-1052143 (PO#6521 77), Electrical supplies/MCC Replacement - April 2 Inv #7914-10548 (PO#6521 77), Electrical supplies/MCC Replacement - April 2 Inv #7914-10548 (PO#6521 77), Electrical supplies/MCC Replacement - April 2	7027 · Electrical & Instrument 7027 · Electrical & Instrument 7027 · Electrical & Instrument 7027 · Electrical & Instrument	Belvedere Tiburon Belvedere Tiburon Belvedere Tiburon Belvedere Tiburon	-237.48 -334.75 -117.69 -165.91 -2,496.07 -3,518.57 -90.52 -127.59
TOTAL						-7,088.59
9812	06/15/23	SERVICE TOOL	Cust #56156, M.P. Parts & Supplies - May 2023	JP Morgan Chase - Primary 7399		
TOTAL			Inv #S5498223.002 & S5585411.001 (PO#652170): M.P. Power Tools - May 2023 Inv #S5498223.002 & S5585411.001 (PO#652170): M.P. Power Tools - May 2023	7022 · Plant Maint. Parts & Service 7022 · Plant Maint. Parts & Service	Belvedere Tiburon	-203.81 -287.29 -491.10
9813	06/15/23	Solenis, LLC	Pyr #: 441488, M.P. Chemicals - May 2023	JP Morgan Chase - Primary 7399		
			Inv #132332170 (PO#AB653683), M.P. Maint, Chemicals - Praestol (\$2.11/ lb.) f Inv #132332170 (PO#AB653683), M.P. Maint, Chemicals - Praestol (\$2.11/ lb.) f	7024 · Main Plant Chemicals 7024 · Main Plant Chemicals	Belvedere Tiburon	-2,407.28 -3,393.39

Num	Date	Name	Memo	Account	Class	Paid Amount
TOTAL						-5,800.67
9814	06/15/23	Special District Risk Management A	Member #7665, Life, Vision, DDS & LTD Ins - July 2023	JP Morgan Chase - Primary 7399		
			Employee Life & ADD Insurance - Inv #H442210 - July 2023	8020.05 · Employee Health	Belvedere	-71.69
			Employee Life & ADD Insurance - Inv #H442210 - July 2023	8020.05 · Employee Health	Tiburon:Paradise	-4.42
			Employee Life & ADD Insurance - Inv #H442210 - July 2023	8020.05 · Employee Health	Tiburon	-100.69
			Employee LTD Insurance - Inv #H442210 - July 2023 Employee LTD Insurance - Inv #H442210 - July 2023	8020.05 · Employee Health 8020.05 · Employee Health	Belvedere Tiburon:Paradise	-177.41 -10.94
			Employee LTD Insurance - Inv #H442210 - July 2023	8020.05 · Employee Health	Tiburon	-249.15
			Employee DDS Insurance - Inv #H442210 - July 2023	8020.05 · Employee Health	Belvedere	-491.74
			Employee DDS Insurance - Inv #H442210 - July 2023	8020.05 · Employee Health	Tiburon:Paradise	-30.32
			Employee DDS Insurance - Inv #H442210 - July 2023	8020.05 · Employee Health	Tiburon	-690.62
			Employee Vision Insurance - Inv #H442210 - July 2023	8020.05 · Employee Health	Belvedere	-85.70
			Employee Vision Insurance - Inv #H442210 - July 2023	8020.05 · Employee Health	Tiburon:Paradise	-5.28
			Employee Vision Insurance - Inv #H442210 - July 2023	8020.05 · Employee Health	Tiburon	-120.37
OTAL						-2,038.33
815	06/15/23	TESCO Controls, Inc.	Cust #TIBU, M.P.Screw Press - May 2023	JP Morgan Chase - Primary 7399		
			#0070040 N (DO#DO7E4000) ED Domaio	0000 C	Dalvadana	740.50
			Inv #0079842-IN (PO#RC754208), ER Repair @ M.P. Screw Press Repairs - VF Inv #0079842-IN (PO#RC754208), ER Repair @ M.P. Screw Press Repairs - VF	9209 · ScrewPress PolyBlend Redundan 9209 · ScrewPress PolyBlend Redundan		-743.56 -1,048.14
			111 #00/3042-114 (1 O#10/04200), Elt Repair to W.1 . Ociew 1 to 3 Repairs - VI	9209 Ociewi ress i olybiena redundan	ributori	-1,040.14
TOTAL						-1,791.70
9816	06/15/23	The Sourcing Group	SD5 P218 Legal Notices - May 2023	JP Morgan Chase - Primary 7399		
			Inv #540804, SD5 Sewer Fee Increase Mailers via USPO - May 2023	6056 · Postage	Belvedere	-976.32
			Inv #540804, SD5 Sewer Fee Increase Mailers via USPO - May 2023	6056 · Postage	Belvedere	-60.19
			Inv #540804, SD5 Sewer Fee Increase Mailers via USPO - May 2023	6056 · Postage	Tiburon	-1,371.19
				3		
TOTAL						-2,407.70
9817	06/15/23	Town of Tiburon	Fuel - March 2023	JP Morgan Chase - Primary 7399		
			Fuel - April 2023	7071 · Fuel	Belvedere	-830.79
			Fuel - April 2023	7071 · Fuel	Tiburon:Paradise	-51.22
			Fuel - April 2023	7071 · Fuel	Tiburon	-1,166.79
TOTAL			'			0.040.00
TOTAL						-2,048.80
9818	06/15/23	U.S. Bank	Acct#: 4246 0470 0067 9545 - April - May 2023	JP Morgan Chase - Primary 7399		
			Zoom, Staff Meetings + F&B at SD5 - April - May 2023	6018.1 · Meetings & Travel	Belvedere	-131.30
			Zoom, Staff Meetings + F&B at SD5 - April - May 2023	6018.1 · Meetings & Travel	Tiburon:Paradise	-8.10
			Zoom, Staff Meetings + F&B at SD5 - April - May 2023	6018.1 · Meetings & Travel	Tiburon	-184.40
			(TR) Travel Accomodations - WEF Conferences - April - May 2023	6018.1 · Meetings & Travel	Belvedere	-348.75
			(TR) Travel Accomodations - WEF Conferences - April - May 2023	6018.1 · Meetings & Travel	Tiburon:Paradise	-21.50
			(TR) Travel Accomodations - WEF Conferences - April - May 2023	6018.1 · Meetings & Travel	Tiburon	-489.79
			CWEATraining, Testing, Certs + test booklets - April - May 2023 CWEATraining, Testing, Certs + test booklets - April - May 2023	6020 · Continuing Education 6020 · Continuing Education	Belvedere Tiburon:Paradise	-204.78 -12.63

Num	Date	Name	Memo	Account	Class	Paid Amount
			CWEATraining, Testing, Certs + test booklets - April - May 2023	6020 · Continuing Education	Tiburon	-287.59
			Fast Trak re-up - April - May 2023	6025 · Dues & Subscriptions	Belvedere	-10.14
			Fast Trak re-up - April - May 2023	6025 Dues & Subscriptions	Tiburon:Paradise	-0.63
			Fast Trak re-up - April - May 2023	6025 · Dues & Subscriptions	Tiburon	-14.24
			Collxn + Admin of Sewer Fee Circulars, CoM - April - May 2023	6039 · Legal	Belvedere	-314.05
			Collxn + Admin of Sewer Fee Circulars, CoM - April - May 2023	6039 · Legal	Tiburon:Paradise	-19.36
			Collxn + Admin of Sewer Fee Circulars, CoM - April - May 2023	6039 · Legal	Tiburon	-441.06
			Mailers for Tiburon & Belvedere re Sewer Fees Circulars- April - May 2023	6056 · Postage	Belvedere	-314.05
			Mailers for Tiburon & Belvedere re Sewer Fees Circulars- April - May 2023	6056 · Postage	Tiburon:Paradise	-19.36
			Mailers for Tiburon & Belvedere re Sewer Fees Circulars- April - May 2023	6056 · Postage	Tiburon	-441.07
			Plant Supplies - M.P. Supplies + Parts (Home Depot, Teledyne, - April - May 2023	7021 · Plant Maintenance Supplies	Belvedere	-273.92
			Plant Supplies - M.P. Supplies + Parts (Home Depot, - April - May 2023	7021 · Plant Maintenance Supplies	Tiburon	-386.12
			Plant Parts & Service - JRL Solenoid valves, Refund at M.P. Digester scaffolding	7022 · Plant Maint. Parts & Service	Belvedere	-351.97
			Plant Parts & Service- Cl2 H2O troughs (Tap Plastics) - April - May 2023	7022 · Plant Maint. Parts & Service	Tiburon	-496.15
			Janitorial/Laundry supplies - April - May 2023	7023 · Janitorial Supplies & Service	Belvedere	-8.51
			Janitorial/Laundry supplies - April - May 2023	7023 · Janitorial Supplies & Service	Tiburon	-11.99
			Lab supplies - Amazon - April - May 2023	7025 · Lab Supplies & Chemicals	Belvedere	-10.85
			Lab supplies - Amazon - April - May 2023	7025 · Lab Supplies & Chemicals	Tiburon	-15.30
			12V, 14V batteries(Batteries Plus) - April - May 2023	7027 · Electrical & Instrument	Belvedere	-154.57
			12V, 14V batteries(Batteries Plus) - April - May 2023	7027 · Electrical & Instrument	Tiburon	-217.89
			R&S + VW of Marin - April - May 2023	7072 · Maintenance	Belvedere	-120.65
			R&S + VW of Marin - April - May 2023	7072 · Maintenance	Tiburon:Paradise	-7.44
			R&S + VW of Marin - April - May 2023	7072 · Maintenance	Tiburon	-169.45
			Eye Safety Supplies - April - May 2023	8515 · Safety	Belvedere	-88.14
			Eye Safety Supplies - April - May 2023	8515 · Safety	Tiburon:Paradise	-5.43
			Eye Safety Supplies - April - May 2023	8515 · Safety	Tiburon	-123.79
TOTAL						-5,704.97
9819	06/15/23	U.S. Postal Service	Box rental #227, 12 Months, FY23-24 (AJE FY23-24)	JP Morgan Chase - Primary 7399		
			Box rental #227, 7.1.23/6.30.24 (AJE FY23-24)	6056 · Postage	Belvedere	-78.67
			Box rental #227, 7.1.23 - 6.30.24 (AJE FY23-24)	6056 Postage	Tiburon:Paradise	-4.85
			Box rental #227, 7.1.23-6.30.24 (AJE FY23-24)	6056 · Postage	Tiburon	-110.48
			55X 1611(cl. 1/221 , 1.1.25	ooco i oolage	ribaron	
TOTAL						-194.00
9820	06/15/23	United States Treasury	IRS Form 720, Excise Tax for SD5 Retiree Hlth, 2022, 2nd Qtr	JP Morgan Chase - Primary 7399		
			Tax ID#: 94-6003055 - IRS Form 720, Excise Tax for SD5 Retiree Hlth, 2022, 2n	8022.05 · Reitree Health	Belvedere	-12.17
			Tax ID#: 94-6003055 - IRS Form 720, Excise Tax for SD5 Retiree Hith, 2022, 2n	8022.05 · Reitree Health	Tiburon:Paradise	-0.75
			Tax ID#: 94-6003055 - IRS Form 720, Excise Tax for SD5 Retiree Hith, 2022, 2n	8022.05 · Reitree Health	Tiburon	-17.08
			143.157.101000000 11.01011120, 2.3000 143.101 020 11011, 2022, 2.1111	0022.00 1.0001.00		
TOTAL						-30.00
9821	06/15/23	Univar	Cust ID #STDT001, Chemicals - June 2023	JP Morgan Chase - Primary 7399		
			Inv #51180136 (PO #AB653686) Sodium Bisulfite 25% (\$1.4750/Gal) - June 2023	7024 · Main Plant Chemicals	Belvedere	-3.079.36
			Inv #51180136 (PO #Ab653686) Sodium Bisulfite 25% (\$1.4750/Gai) - June 2023	7024 · Main Plant Chemicals 7025 · Lab Supplies & Chemicals		-3,079.36 -189.85
			Inv #51180136 (PO #AB653686) Sodium Bisulfite 25% (\$1.4750/Gai) - June 2023	7025 · Lab Supplies & Chemicals 7024 · Main Plant Chemicals	Tiburon:Paradise Tiburon	-189.85 -4,324.77
			1117 #3 1 100 130 (FO #AD033000) Soulutti Disutite 2370 (\$1.4/30/Gal) - Julie 2023	1024 Walli Flant Chemicals	IDUIOII	-4,324.77
TOTAL						-7,593.98

Sanitary Distr. No.5 of Marin Co. **Warrant List Detail**

May 16 through June 15, 2023

Num	Date	Name	Memo	Account	Class	Paid Amount
9822	06/15/23	USABlueBook	Cust #933682, M.P. Parts & Lab Supplies - May 2023	JP Morgan Chase - Primary 7399		
			Inv #SO3011347 (PO#AB653682), Lab supplies - May 2023 Inv #SO3011347 (PO#AB653682), Lab supplies - May 2023 Inv#00020641 (PO#AB653689). Inv#0009069 (PO#653682), Wands + Sensor, Inv#00020641 (PO#AB653689). Inv#0009069 (PO#653682), Wands + Sensor, Inv #00020842, Inv#00020641 (PO#AB653689), Lab Probes (2) - May 2023 Inv #00020842, Inv#00020641 (PO#AB653689), Lab Probes (2) - May 2023	7025 · Lab Supplies & Chemicals 7025 · Lab Supplies & Chemicals 7025 · Lab Supplies & Chemicals 7025 · Lab Supplies & Chemicals 7022 · Plant Maint. Parts & Service 7022 · Plant Maint. Parts & Service	Belvedere Tiburon Belvedere Tiburon Belvedere Tiburon	-124.41 -175.37 -380.51 -536.39 -664.14 -936.19
TOTAL						-2,817.01
9823	06/15/23	USP Technologies	Cust ID #STDT001, Chemicals - June 2023	JP Morgan Chase - Primary 7399		
TOTAL			Inv #CIN470008495 (PO #RC654001) Sulfelox Totes (\$6.91/Gal) - June 2023 Inv #CIN470008495 (PO #RC654001) Sulfelox Totes (\$6.91/Gal) - June 2023	7024 · Main Plant Chemicals 7024 · Main Plant Chemicals	Belvedere Tiburon	-2,914.22 -4,108.00 -7,022.22
9824	06/15/23	Verizon Wireless	Acct #0342125502-00001: iPhones & BPS Comm - May - June 2023	JP Morgan Chase - Primary 7399		
			Inv #9934368494: Monthly SD5 EE Cell phone Charges (@ \$175/mo.Plan+\$15/e Inv #9934368494: Monthly SD5 EE Cell phone Charges (@ \$175/mo.Plan+\$15/e Inv #9934368494: Monthly SD5 EE Cell phone Charges (@ \$175/mo.Plan+\$15/e Inv #9934368494: Monthly Charges for BD5 Telephone lines (BPS#2, #13+#14 / Inv #9934368494: Monthly Charges for Jr.C. PS Telephone lines (SF#1+#2+P.C Inv #9934368494: Taxes, Gov't Surcharges & Fees May - June 2023 Inv #9934368494: Taxes, Gov't Surcharges & Fees May - June 2023 Inv #9934368494: Taxes, Gov't Surcharges & Fees May - June 2023	8531 · Main Plant Telephones 8532 · Paradise Cove Telephones 8531 · Main Plant Telephones 8533 · Pumps & Lines Telephones 8533 · Pumps & Lines Telephones 8531 · Main Plant Telephones 8532 · Paradise Cove Telephones 8531 · Main Plant Telephones	Belvedere Tiburon:Paradise Tiburon Belvedere Tiburon:Paradise Belvedere Tiburon:Paradise Tiburon:Paradise	-323.01 -19.91 -453.66 -35.00 -35.00 -10.76 -0.66 -15.11
TOTAL						-893.11
9825	06/15/23	Waste Management of Redwood La	Acct #3-78482-75002, Sludge Disposal - April - May 2023	JP Morgan Chase - Primary 7399		
			Inv #0107837-1507-2, Sludge Disposal - 3 pick-ups @ 18.11 tons - April 2023 Inv #0107837-1507-2, Sludge Disposal - 3 pick-ups @ 18.11 tons - April 2023 Inv #0107837-1507-2, Sludge Disposal - 3 pick-ups @ 18.11 tons - April 2023 Inv #0108147-1507-3, Sludge Disposal - 8 pick-ups @ 46.45 tons - May 2023 Inv #0108147-1507-3, Sludge Disposal - 8 pick-ups @ 46.45 tons - May 2023 Inv #0108147-1507-3, Sludge Disposal - 8 pick-ups @ 46.45 tons - May 2023 Inv #0108147-1507-3, Sludge Disposal - 8 pick-ups @ 46.45 tons - May 2023	7029 · Main Plant Sludge Disposal 7043 · Paradise Sludge Disposal 7029 · Main Plant Sludge Disposal 7029 · Main Plant Sludge Disposal 7043 · Paradise Sludge Disposal 7029 · Main Plant Sludge Disposal	Belvedere Tiburon:Paradise Tiburon Belvedere Tiburon:Paradise Tiburon	-319.08 -19.67 -448.12 -1,137.48 -70.13 -1,597.51
TOTAL						-3,591.99
9826	06/15/23	Water Components & Building Supply	Acct #454, TPS Supplies - May 2023	JP Morgan Chase - Primary 7399		
			Inv #30607739 (PO#PC952165), M.P. Supplies - May 2023 Inv #30607739 (PO#PC952165), M.P. Supplies - May 2023 Inv #30608736 (PO#PC952166), M.P. Parts & Service - May 2023 Inv #30608736 (PO#PC952166), M.P. Parts & Service - May 2023	7021 · Plant Maintenance Supplies 7021 · Plant Maintenance Supplies 7022 · Plant Maint. Parts & Service 7022 · Plant Maint. Parts & Service	Belvedere Tiburon Belvedere Tiburon	-462.10 -651.39 -462.10 -651.39
TOTAL						-2,226.98
9827	06/15/23	Water Environment Federation	Member ID #17978425, Chad Bilsborough - April 2023 (AJE FY23-24)	JP Morgan Chase - Primary 7399		

Num	Date	Name	Memo	Account	Class	Paid Amount
			R Cottrell (ID#17586993) 2023-24 WEF Membership Dues, Code #RE90BE - 8.1 R Cottrell (ID#17586993) 2023-24 WEF Membership Dues, Code #RE90BE - 8.1 R Cottrell (ID#17586993) 2023-24 WEF Membership Dues, Code #RE90BE - 8.1 R Cottrell (ID#17586993) 2023-24 WEF Membership Dues, Code #RE90BE - 7.1 R Cottrell (ID#17586993) 2023-24 WEF Membership Dues, Code #RE90BE - 7.1 R Cottrell (ID#17586993) 2023-24 WEF Membership Dues, Code #RE90BE - 7.1	6025 · Dues & Subscriptions	Belvedere Tiburon:Paradise Tiburon Belvedere Tiburon:Paradise Tiburon	-127.12 -7.84 -178.54 -11.56 -0.71 -16.23
TOTAL						-342.00
9828	06/15/23	Weco Industries, LLC	Acct #:MARINC, Rodder Truck Parts & Supplies - May 2023	JP Morgan Chase - Primary 7399		
			Inv #0051556-IN (PO#DL954023), Rodder Truck parts & Supplies - May 2023 Inv #0051556-IN (PO#DL954023), Rodder Truck parts & Supplies - May 2023 Inv #0051556-IN (PO#DL954023), Rodder Truck Parts & Equipment - May 2023 Inv #0051556-IN (PO#DL954023), Rodder Truck Parts & Equipment - May 2023	7072 · Maintenance 7072 · Maintenance 7072 · Maintenance 7072 · Maintenance	Belvedere Tiburon Belvedere Tiburon	-577.68 -814.32 -1,014.80 -1,430.50
TOTAL						-3,837.30
9829	06/15/23	WorkSmart Automation, Inc.	SD5 Comm System Maintenance - May 2023	JP Morgan Chase - Primary 7399		
			Inv #5308, SCADA TopView troubleshootTopView alarm, SCADA + Aveva - May Inv #5308, SCADA TopView troubleshootTop <u>Vie</u> w alarm, SCADA - Aveva - May	8510 · Data/Alarms/IT Supp & Licensing 8510 · Data/Alarms/IT Supp & Licensing	Belvedere Tiburon	-307.10 -432.90
TOTAL						-740.00
9830	06/15/23	Alvarez, Joel	Mileage Reimb May 2023	JP Morgan Chase - Primary 7399		
			Drop off/Pick up VW @ dealership + inspections, 5.2.2023 Drop off/Pick up VW @ dealership + inspections, 5.2.2023 Drop off/Pick up VW @ dealership + inspections, 5.2.2023	6018 · Travel & Meetings 6018 · Travel & Meetings 6018 · Travel & Meetings	Belvedere Tiburon:Paradise Tiburon	-8.24 -0.51 -11.56
TOTAL						-20.31
9831	06/15/23	Balf, Abigail	EE Incentive Program - June 2023	JP Morgan Chase - Primary 7399		
			EE Incentive Program: CSU- Sac: Disinfection, laboratory Procedure + Math (V1) EE Incentive Program: CSU- Sac: Disinfection, laboratory Procedure + Math (V1) EE Incentive Program: CSU- Sac: Disinfection, laboratory Procedure + Math (V1) EE Incentive Program: CSU- Sac: Membrane Bioreactors, Cert #620837, June 2 EE Incentive Program: CSU- Sac: Membrane Bioreactors, Cert #620837, June 2 EE Incentive Program: CSU- Sac: Membrane Bioreactors, Cert #620837, June 2 Reimbursement re Barstow CC: Chemistry, Spring 2023 Reimbursement re Barstow CC: Chemistry, Spring 2023 Reimbursement re Barstow CC: Chemistry, Spring 2023 Health & Wellness Program Pymnt #2: 9 mo. membership at City Sports, FY22-23 Health & Wellness Program Pymnt #2: 9 mo. membership at City Sports, FY22-23 Standby mileage: 5.15.2023, 5.21.2023 Standby mileage: 5.15.2023, 5.21.2023 Standby mileage: 5.15.2023, 5.21.2023	8005 · Employee Incentives 8005 · Employee Incentives 6020 · Continuing Education 6020 · Continuing Education 6020 · Continuing Education 8021.05 · EE Health & Wellness 8021.05 · EE Health & Wellness 8021.05 · EE Health & Wellness 8021.05 · EE Health & Wellness 6018.2 · Standby Mileage Expense Reimb 6018.2 · Standby Mileage Expense Reimb 6018.2 · Standby Mileage Expense Reimb	Tiburon:Paradise	-405.50 -25.00 -569.50 -405.50 -25.00 -569.50 -98.13 -6.05 -137.82 -121.65 -7.50 -170.85 -35.06 -2.16 -49.24

Num	Date	Name	Memo	Account	Class	Paid Amount
TOTAL						-2,628.46
9832	06/15/23	Bilsborough, Chad	Hlth& Wllns Reimb. re FY22-23 - June 2023	JP Morgan Chase - Primary 7399		
			FY22-23 Health & Wellness Reimbursement - June 2023 FY22-23 Health & Wellness Reimbursement - June 2023 FY22-23 Health & Wellness Reimbursement - June 2023	8021.05 · EE Health & Wellness 8021.05 · EE Health & Wellness 8021.05 · EE Health & Wellness	Belvedere Tiburon:Paradise Tiburon	-243.30 -15.00 -341.70
TOTAL						-600.00
9833	06/15/23	Rosser, John	S/B Mileage Reimb May 2023	JP Morgan Chase - Primary 7399		
			SD5 M.P. M.P Digester - Belvedere SD5 P.C. private call-out SD5 M.P. M.P Digester - Tiburon Sd5 Call-out BPS#11 (2xs) - Belvedere SD5 Call-out TPS#5 + TPS#9 (3xs) - Tiburon	6018.2 · Standby Mileage Expense Reimb 6018.2 · Standby Mileage Expense Reimb	Tiburon:Paradise Tiburon Belvedere	-24.79 -57.36 -34.54 -114.73 -172.09
TOTAL						-403.51
9834	06/15/23	Salazar, Ignacio	EE Incentive + Mileage Reimb December 2022 - January 2023	JP Morgan Chase - Primary 7399		
			Employee Incentive/Con't Ed Stipend: Completion of CSUSac, Disinfection, Lab Employee Incentive/Con't Ed Stipend: Completion of CSUSac, Disinfection, Lab Employee Incentive/Con't Ed Stipend: Completion of CSUSac, Disinfection, Lab Reimbursement re Textbook + test booklet, 5.16.2023 Reimbursement re Textbook + test booklet, 5.16.2023 Reimbursement re Textbook + test booklet, 5.16.2023	8005 · Employee Incentives 8005 · Employee Incentives 8005 · Employee Incentives 6020 · Continuing Education 6020 · Continuing Education 6020 · Continuing Education	Belvedere Tiburon:Paradise Tiburon Belvedere Tiburon:Paradise Tiburon	-405.25 -20.50 -569.25 -22.30 -1.38 -31.32
TOTAL			∡ \ \			-1,050.00
9835	06/15/23	Triola, Joseph	S/B Mileage Reimb - April 2023	JP Morgan Chase - Primary 7399		
			Standby Mileage Reimb. for Belvedere P&L, thru 5.28.2023 Standby Mileage Reimb. for Tiburon P&L, thru 5.28.2023	6018.2 · Standby Mileage Expense Reimb 6018.2 · Standby Mileage Expense Reimb	Belvedere Tiburon	-51.10 -72.04
TOTAL						-123.14
9836	06/12/23	Dohrmann, Robin	FY22-23 Health & Wellness Reimbursement	JP Morgan Chase - Primary 7399		
			FY22-23 Health & Wellness Reimbursement FY22-23 Health & Wellness Reimbursement FY22-23 Health & Wellness Reimbursement	8021.05 · EE Health & Wellness 8021.05 · EE Health & Wellness 8021.05 · EE Health & Wellness	Belvedere Tiburon:Paradise Tiburon	-243.30 -15.00 -341.70
TOTAL						-600.00

	May 31, 23	Apr 30, 23	\$ Change
ASSETS			
Current Assets			
Checking/Savings	04.464.06	07.044.56	60 077 50
JP Morgan Chase - Payroll 7506 JP Morgan Chase - Primary 7399	24,164.06 354,255.82	87,041.56 -289,366.96	-62,877.50 643,622.78
JP Morgan Chase - Frinary 7599 JP Morgan Chase - Transfer 7522	191,973.47	4,028,556.55	-3,836,583.08
Local Agency Investment Fund	101,070.47	4,020,000.00	0,000,000.00
Belvedere			
Belvedere Capital & CIP Reserve	4,558,501.71	4,543,490.96	15,010.75
Belvedere Disaster RecoveryFund	356,250.00	356,250.00	0.00
Belvedere Operating	1,303,594.83	1,467,362.11	-163,767.28
Belvedere Operating Reserve	516,923.05	516,923.05	0.00
Belvedere PERS Retirement Trust	356,250.00	356,250.00	0.00
Total Belvedere	7,091,519.59	7,240,276.12	-148,756.53
Tiburon			
Tiburon Capital & CIP Reserve	8,111,338.16	5,018,792.24	3,092,545.92
Tiburon Disaster Recovery Fund	643,750.00	643,750.00	0.00
Tiburon Operating	-879,961.38	-936,171.99	56,210.61
Tiburon Operating Reserve Tiburon PERS Retirement Trust	683,930.00 643,750.00	683,930.00 643,750.00	0.00 0.00
Total Tiburon	9,202,806.78	6,054,050.25	3,148,756.53
Total Local Agency Investment Fund	16,294,326.37	13,294,326.37	3,000,000.00
Total Checking/Savings	16,864,719.72	17,120,557.52	-255,837.80
Accounts Receivable			
Accounts Receivable	58,223.96	91,316.11	-33,092.15
Total Accounts Receivable	58,223.96	91,316.11	-33,092.15
Other Current Assets			
Petty Cash	881.92	881.92	0.00
Total Other Current Assets	881.92	881.92	0.00
Total Current Assets	16,923,825.60	17,212,755.55	-288,929.95
Fixed Assets	19,118,200.30	19,118,200.30	0.00
TOTAL ASSETS	36,042,025.90	36,330,955.85	-288,929.95
LIABILITIES & EQUITY			
Liabilities	7,382,179.95	7,382,179.95	0.00
Equity			
3900 · Net Assets	28,056,157.76	28,056,157.76	0.00
Net Income	603,688.19	892,618.14	-288,929.95
Total Equity	28,659,845.95	28,948,775.90	-288,929.95
TOTAL LIABILITIES & EQUITY	36,042,025.90	36,330,955.85	-288,929.95

Item #2B

	Jul '22 - May 23	Budget	\$ Over Budget	% of Bu
Ordinary Income/Expense				
Income				
5000 · Property Taxes / AD VELOREM 5001.2 · TEETER	908,891.40	875,000.00	33,891.40	103.9%
5002 · UNSEC	16,910.43	16,000.00	910.43	105.7%
5003 · PUNS / PRIOR UNSECURED	955.59	0.00	955.59	100.0%
5004 · REDEMPTION / RDMPT	678.44	0.00	678.44	100.0%
5006 · SPLU 5041 · SUPSEC	1,110.61 30,901.48	5,000.00 15,000.00	-3,889.39 15,901.48	22.2% 206.0%
5041 · SUPSEC 5043 · SECU	0.00	300.00	-300.00	0.0%
5046 · Excess ERAF	375,208.60	275,000.00	100,208.60	136.4%
5280 · HOPTR	3,060.86	3,333.00	-272.14	91.8%
5483 · Other tax	10,258.45	0.00	10,258.45	100.0%
Total 5000 · Property Taxes / AD VELOREM	1,347,975.86	1,189,633.00	158,342.86	113.3%
5007 · Sewer Service Charge				
5007.1 · Sewer Service - Tiburon Ops	2,545,783.15	2,368,000.00	177,783.15	107.5%
5007.2 · Sewer Service-Belv Ops 5007.3 · Sewer Service-Belv Cap	1,700,488.84 529,079.68	1,570,581.00 605,719.00	129,907.84 -76,639.32	108.3% 87.3%
5007.4 · Other User Fees	0.00	38,700.00	-38,700.00	0.0%
5007.5 · Sewer Service - Tiburon Cap	0.00	0.00	0.00	0.0%
Total 5007 · Sewer Service Charge	4,775,351.67	4,583,000.00	192,351.67	104.2%
5201 · Interest				
5201.1 · Interest County of Marin	18.13	0.00	18.13	100.0%
5201.2 Interest LAIF	219,583.51	100,000.00	119,583.51	219.6%
Total 5201 · Interest	219,601.64	100,000.00	119,601.64	219.6%
5900.10 · Paradise Sewer Line Ext. Fees 5900.3 · Connection Fees	14,491.00	0.00	14,491.00	100.0%
5900.30 · Connection Permit Fees	17,334.00	10,000.00	7,334.00	173.3%
5900.31 · Collection	191,649.20	125,000.00	66,649.20	153.3%
5900.34 · Treatment	262,778.80	125,000.00	137,778.80	210.2%
Total 5900.3 · Connection Fees	471,762.00	260,000.00	211,762.00	181.4%
5900.4 · Inspection Permit Fees	11,597.00	10,000.00	1,597.00	116.0%
5900.5 · SASM Expense Reimb.	93,040.70	100,000.00	-6,959.30	93.0%
5900.9 · Other Income	0.00	100.00	-100.00	0.0%
Total Income	6,933,819.87	6,242,733.00	691,086.87	111.1%
Gross Profit	6,933,819.87	6,242,733.00	691,086.87	111.1%
Expense				
6000 · Administrative Expenses				
6001 · Advertising	455.00	1,000.00	-545.00	45.5% 100.0%
6002 · Outreach & Newsletter 6008 · Audit & Accounting	20.00 35,192.80	0.00 40,000.00	20.00 -4,807.20	88.0%
6017 · Consulting Fees	101,387.15	100,000.00	1,387.15	101.4%
6018 · Travel & Meetings			,	
6018.1 · Meetings & Travel	16,340.75	17,000.00	-659.25	96.1%
6018.2 · Standby Mileage Expense Reimb	2,828.38	8,000.00	-5,171.62	35.4%
Total 6018 · Travel & Meetings	19,169.13	25,000.00	-5,830.87	76.7%
6020 · Continuing Education	8,584.83	10,000.00	-1,415.17	85.8%
6021 · County Fees	15,969.14	16,590.00	-620.86	96.3%
6024 · Director Fees 6025 · Dues & Subscriptions	3,200.00 33,419.83	9,000.00 31,000.00	-5,800.00 2,419.83	35.6% 107.8%
6026 · Elections	250.01	9,000.00	-8,749.99	2.8%
6033 · Insurance		2,000.00	-,	
6033.1 · Insurance - SD5 Property	45,558.14	58,000.00	-12,441.86	78.5%
6033.2 · Insurance - SD5 Liability	39,171.00	52,000.00	-12,829.00	75.3%
6033.3 · Insurance - SD5 Auto	4,298.00	4,500.00	-202.00	95.5%
Total 6033 · Insurance	89,027.14	114,500.00	-25,472.86	77.8%

	Jul '22 - May 23	Budget	\$ Over Budget	% of Bu
6039 · Legal	22,497.99	50,000.00	-27,502.01	45.0%
6047 · Office Supplies	4,763.88	10,000.00	-5,236.12	47.6%
6056 · Postage	2,872.65	1,200.00	1,672.65	239.4%
6059 · Pollution Prevention/Public Edu	4,261.44	5,000.00	-738.56	85.2%
6065 · Miscellaneous Expense	0.00	0.00	0.00	0.0%
Total 6000 · Administrative Expenses	341,070.99	422,290.00	-81,219.01	80.8%
7000 · Ops & Maintenance Expenses 7010 · Pumps & Lines Maintenance				
7011 · Pumps & Lines Maintenance	49,307.35	100,000.00	-50,692.65	49.3%
7013 · Emergency Line Repair	49,000.00	100,000.00	-51,000.00	49.0%
Total 7010 · Pumps & Lines Maintenance	98,307.35	200,000.00	-101,692.65	49.2%
7020 · Main Plant Maintenance				
7021 · Plant Maintenance Supplies	68,199.51	80,000.00	-11,800.49	85.2%
7022 · Plant Maint. Parts & Service	458,234.21	300,000.00	158,234.21	152.7%
7023 · Janitorial Supplies & Service	10,389.71	9,000.00	1,389.71	115.4%
7024 · Main Plant Chemicals	79,144.72	120,000.00	-40,855.28	66.0%
7025 · Lab Supplies & Chemicals	19,338.54	21,000.00	-1,661.46	92.1%
7027 · Electrical & Instrument	8,897.51	15,000.00	-6,102.49	59.3%
7028 · Grounds Maintenance	5,077.47	5,000.00	77.47	101.5%
7029 · Main Plant Sludge Disposal	27,638.69	50,000.00	-22,361.31	55.3%
Total 7020 · Main Plant Maintenance	676,920.36	600,000.00	76,920.36	112.8%
7040 · Paradise Cove Plant Maint				
7041 · Paradise Parts & Service	22,975.42	20,000.00	2,975.42	114.9%
7042 · Paradise Supplies & Chemicals	1,090.25	6,500.00	-5,409.75	16.8%
7043 · Paradise Sludge Disposal	4,358.12	6,000.00	-1,641.88	72.6%
Total 7040 · Paradise Cove Plant Maint	28,423.79	32,500.00	-4,076.21	87.5%
7050 · Monitoring				
7051 · Main Plant Lab Monitoring	44,480.20	45,000.00	-519.80	98.8%
7052 · Paradise Cove Monitoring	9,441.68	12,500.00	-3,058.32	75.5%
Total 7050 · Monitoring	53,921.88	57,500.00	-3,578.12	93.8%
7060 · Permits/Fees				
7061 · Main Plant NPDES Renewal	5,443.25	40,000.00	-34,556.75	13.6%
7062 · Permits/Fees - General	61,029.74	50,000.00	11,029.74	122.1%
7063 · Paradise Cove Permits/Fees	8,303.64	9,000.00	-696.36	92.3%
Total 7060 · Permits/Fees	74,776.63	99,000.00	-24,223.37	75.5%
7070 · Truck Maintenance				
7071 · Fuel	19,667.96	15,000.00	4,667.96	131.1%
7072 · Maintenance	35,726.00	30,000.00	5,726.00	119.1%
Total 7070 · Truck Maintenance	55,393.96	45,000.00	10,393.96	123.1%
Total 7000 · Ops & Maintenance Expenses	987,743.97	1,034,000.00	-46,256.03	95.5%
8000 · Salaries and Benefits Expenses		. = 0		04 :01
8001 · Salaries	1,268,799.45	1,504,000.00	-235,200.55	84.4%
8003 · Overtime	208,449.83	200,000.00	8,449.83	104.2%
8004 · Standby Pay	78,423.85 13,000.00	80,000.00	-1,576.15 -47,000.00	98.0% 21.7%
8005 · Employee Incentives 8006 · Vacation Buyout	55,937.64	60,000.00 65,000.00	-47,000.00	86.1%
8013 · Payroll Taxes	112,591.81	155,965.00	-43,373.19	72.2%
8015 · Payroll/Bank Fees	5,620.65	7,000.00	-1,379.35	80.3%
8016 · Car Allowance	6,000.00	6,000.00	0.00	100.0%
8019 · PERS Retirement	,	,		
8019.05 · PERS Retirement	153,937.30	262,992.00	-109,054.70	58.5%
8019.06 · PERS Retirement - RBP	0.00	350.00	-350.00	0.0%
8019.08 · PERS Retirement - CalPERS UAL	9,503.04	0.00	9,503.04	100.0%
Total 8019 · PERS Retirement	163,440.34	263,342.00	-99,901.66	62.1%
. T.E. OVIO I EITO ITOMONIONI		_00,012.00	00,001.00	J/J

	Jul '22 - May 23	Budget	\$ Over Budget	% of Bu
8020 · Employee Health 8020.05 · Employee Health 8021 · Employee Health Deductions	254,952.35 -3,948.28	319,272.00 0.00	-64,319.65 -3,948.28	79.9% 100.0%
Total 8020 · Employee Health	251,004.07	319,272.00	-68,267.93	78.6%
8022 · Retiree Health 8022.05 · Reitree Health 8022.10 · CERBT/OPEB Annual Arc Contribtn	88,052.93 0.00	91,592.00 48,186.00	-3,539.07 -48,186.00	96.1% 0.0%
Total 8022 · Retiree Health	88,052.93	139,778.00	-51,725.07	63.0%
8023 · Workers Comp Insurance	27,636.99	57,268.00	-29,631.01	48.3%
Total 8000 · Salaries and Benefits Expenses	2,278,957.56	2,857,625.00	-578,667.44	79.8%
8500 · Other Operating Expenses 8510 · Data/Alarms/IT Supp & Licensing 8515 · Safety 8520 · Personal Protection/Safety Wear 8530 · Telephone 8531 · Main Plant Telephones 8532 · Paradise Cove Telephones 8533 · Pumps & Lines Telephones	123,233.44 93,433.78 13,424.73 10,126.13 2,879.24 2,588.59	100,000.00 60,000.00 15,000.00 11,000.00 500.00 7,000.00	23,233.44 33,433.78 -1,575.27 -873.87 2,379.24 -4,411.41	123.2% 155.7% 89.5% 92.1% 575.8% 37.0%
Total 8530 · Telephone	15,593.96	18,500.00	-2,906.04	84.3%
8540 · Utilities 8541 · Water 8542 · Main Plant Utilities 8543 · Paradise Cove Utilities 8544 · Pump Station Utilities	9,215.75 156,744.78 18,968.86 49,880.63	8,000.00 220,000.00 20,000.00 45,000.00	1,215.75 -63,255.22 -1,031.14 4,880.63	115.2% 71.2% 94.8% 110.8%
Total 8540 · Utilities	234,810.02	293,000.00	-58,189.98	80.1%
Total 8500 · Other Operating Expenses	480,495.93	486,500.00	-6,004.07	98.8%
Total Expense	4,088,268.45	4,800,415.00	-712,146.55	85.2%
Net Ordinary Income	2,845,551.42	1,442,318.00	1,403,233.42	197.3%
Other Income/Expense Other Expense 9100 · Capital Expenditures 9200 · Main Plant Equipment Capital 9206 · Infl Dry Weather Pump Rplcmnt 9206.1 · Dry Weather Primary Cover	0.00	100,000.00	-100,000.00	0.0%
Total 9206 · Infl Dry Weather Pump Rplcmnt	0.00	100,000.00	-100,000.00	0.0%
9208 · M.P. Chem Feed Trx Pump Rplcmnt	6,120.55	0.00	6,120.55	100.0%
9212 · M.P. Headworks 9212.2 · M.P. Switchgear Upgrade/Imprvmt 9212.3 · Grinder Replacement	0.00	100,000.00	-100,000.00 -25,000.00	0.0%
Total 9212 · M.P. Headworks	0.00	125,000.00	-125,000.00	0.0%
9213 · M.P. Digester 9213.1 · Digester Rehab	117,776.98	600,000.00	-482,223.02	19.6%
Total 9213 · M.P. Digester	117,776.98	600,000.00	-482,223.02	19.6%
9229.8 · Vehicle Replacement	0.00	75,000.00	-75,000.00	0.0%
Total 9200 · Main Plant Equipment Capital	123,897.53	900,000.00	-776,102.47	13.8%

	Jul '22 - May 23	Budget	\$ Over Budget	% of Bu
9300 · Pumps & Lines Capital 9301 · Tiburon Sewer Line Rehab Prog 9304 · Belvedere Sewer Line Rehab Prog 9306 · PS Pump & Valve Replacements 9309 · BPS #1 Generator Replcmnt 9313 · Manholes/Rodholes	597,034.44 399,053.34 47,760.98 0.00 7,300.00	1,000,000.00 100,000.00 50,000.00 500,000.00 75,000.00	-402,965.56 299,053.34 -2,239.02 -500,000.00 -67,700.00	59.7% 399.1% 95.5% 0.0% 9.7%
Total 9300 · Pumps & Lines Capital	1,051,148.76	1,725,000.00	-673,851.24	60.9%
9400 · Paradise Cove Capital 9406 · P.C. Plant Grit Removal 9407 · P.C. Pump Replacement	0.00 20,701.49	50,000.00 25,000.00	-50,000.00 -4,298.51	0.0%
Total 9400 · Paradise Cove Capital	20,701.49	75,000.00	-54,298.51	27.6%
9500 · Undesignated Capital 9510 · Undesignated Cap - M.P. 9530 · Undesignated Cap - P & L	43,418.00 0.00	25,000.00 50,000.00	18,418.00 -50,000.00	173.7%
Total 9500 · Undesignated Capital	43,418.00	75,000.00	-31,582.00	57.9%
Total 9100 · Capital Expenditures	1,239,165.78	2,775,000.00	-1,535,834.22	44.7%
9700 · Debt Service 9701 · Zion Bank Loan- Principal 9702 · Zion Bank Loan - Interest 9730 · Debt Service - MPR Project 9734 · MPR Refi - Principal 9735 · MPR Refi - Interest	595,000.00 157,790.00 0.00 0.00	595,000.00 157,790.00	0.00 0.00	100.0% 100.0%
Total 9730 · Debt Service - MPR Project	0.00			
Total 9700 · Debt Service	752,790.00	752,790.00	0.00	100.0%
Total Other Expense	1,991,955.78	3,527,790.00	-1,535,834.22	56.5%
Net Other Income	-1,991,955.78	-3,527,790.00	1,535,834.22	56.5%
Net Income	853,595.64	-2,085,472.00	2,939,067.64	-40.9%

Sanitary Distr. No.5 of Marin Co. Zone Report May 2023

	(Tiburon)	Tiburon - Ot (Tiburon)	Total Tiburon	Belvedere	TOTAL
Ordinary Income/Expense					
Income 5000 · Property Taxes / AD VELOREM					
5002 · UNSEC	0.00	0.00	0.00	0.00	0.00
5003 · PUNS / PRIOR UNSECURED	0.00	0.00	0.00	0.00	0.00
5004 · REDEMPTION / RDMPT	0.26 0.00	5.92 0.00	6.18	0.00	6.18
5006 · SPLU 5041 · SUPSEC	262.62	5,887.77	0.00 6,150.39	0.00 0.00	0.00 6,150.39
5280 · HOPTR	53.82	1,206.53	1,260.35	0.00	1,260.35
5483 · Other tax	0.00	0.00	0.00	0.00	0.00
Total 5000 · Property Taxes / AD VELOREM	316.70	7,100.22	7,416.92	0.00	7,416.92
5900.10 · Paradise Sewer Line Ext. Fees	14,491.00	0.00	14,491.00	0.00	14,491.00
5900.3 · Connection Fees 5900.30 · Connection Permit Fees	200.00	800.00	1,000.00	1,000.00	2,000.00
5900.31 · Collection	0.00	21,672.00	21,672.00	9,659.00	31,331.00
5900.34 · Treatment	21,266.00	29,960.00	51,226.00	6,955.00	58,181.00
Total 5900.3 · Connection Fees	21,466.00	52,432.00	73,898.00	17,614.00	91,512.00
5900.4 · Inspection Permit Fees	0.00	597.00	597.00	200.00	797.00
Total Income	36,273.70	60,129.22	96,402.92	17,814.00	114,216.92
Gross Profit	36,273.70	60,129.22	96,402.92	17,814.00	114,216.92
Expense					
6000 · Administrative Expenses	0.00	0.00	0.00	0.00	0.00
6001 · Advertising 6008 · Audit & Accounting	0.00 0.00	0.00 0.00	0.00 0.00	0.00 0.00	0.00 0.00
6017 · Consulting Fees	219.38	5,669.78	5,889.16	3,608.54	9,497.70
6018 · Travel & Meetings	210.00	0,000.70	0,000.10	0,000.01	0, 101.10
6018.1 · Meetings & Travel	4.63	105.64	110.27	75.21	185.48
6018.2 · Standby Mileage Expense Reimb	0.00	0.00	0.00	57.38	57.38
Total 6018 · Travel & Meetings	4.63	105.64	110.27	132.59	242.86
6020 · Continuing Education	18.33	417.44	435.77	297.23	733.00
6025 · Dues & Subscriptions	35.14	800.13	835.27	569.73	1,405.00
6039 · Legal	102.89	2,926.83	3,029.72 239.16	1,747.27 163.42	4,776.99 402.58
6047 · Office Supplies 6056 · Postage	9.62 9.66	229.54 1,102.07	1.111.73	823.43	1,935.16
Total 6000 · Administrative Expenses	399.65	11,251.43	11,651.08	7,342.21	18,993.29
7000 · Ops & Maintenance Expenses					
7010 · Pumps & Lines Maintenance 7011 · Pumps & Lines Maintenance	1.97	2,429.48	2,431.45	2,202.03	4,633.48
·		 -			
Total 7010 · Pumps & Lines Maintenance	1.97	2,429.48	2,431.45	2,202.03	4,633.48
7020 · Main Plant Maintenance					- 400 04
7021 · Plant Maintenance Supplies	0.00 0.00	2,997.34 28,352.30	2,997.34 28,352.30	2,126.30	5,123.64
7022 · Plant Maint. Parts & Service	0.00	20,332.30	20,332.30	20,113.17	48,465.47
7023 · Janitorial Supplies & Service	0.00	151.09	151.09	107.18	258.27
7024 · Main Plant Chemicals	0.00	4,813.97	4,813.97	3,427.68	8,241.65
7025 · Lab Supplies & Chemicals	189.85	1,672.64	1,862.49	1,186.57	3,049.06
7027 · Electrical & Instrument 7028 · Grounds Maintenance	0.00 0.00	121.10 0.00	121.10 0.00	85.90 0.00	207.00 0.00
Total 7020 · Main Plant Maintenance	189.85	38,108.44	38,298.29	27,046.80	65,345.09
7040 · Paradise Cove Plant Maint					
7040 · Paradise Cove Plant Maint 7041 · Paradise Parts & Service	0.00	0.00	0.00	0.00	0.00
7042 · Paradise Supplies & Chemicals	66.92	0.00	66.92	0.00	66.92
Total 7040 · Paradise Cove Plant Maint	66.92	0.00	66.92	0.00	66.92

Sanitary Distr. No.5 of Marin Co. Zone Report May 2023

	Paradise (Tiburon)	Tiburon - Ot (Tiburon)	Total Tiburon	Belvedere	TOTAL
7050 · Monitoring 7051 · Main Plant Lab Monitoring 7052 · Paradise Cove Monitoring	0.00 416.50	3,718.00 0.00	3,718.00 416.50	2,637.55 0.00	6,355.55 416.50
Total 7050 · Monitoring	416.50	3,718.00	4,134.50	2,637.55	6,772.05
7060 · Permits/Fees 7062 · Permits/Fees - General	0.00	18,990.86	18,990.86	1,288.14	20,279.00
Total 7060 · Permits/Fees	0.00	18,990.86	18,990.86	1,288.14	20,279.00
7070 · Truck Maintenance 7071 · Fuel 7072 · Maintenance	210.77 0.00	4,801.55 0.00	5,012.32 0.00	3,418.83	8,431.15 0.00
Total 7070 · Truck Maintenance	210.77	4,801.55	5,012.32	3,418.83	8,431.15
Total 7000 · Ops & Maintenance Expenses	886.01	68,048.33	68,934.34	36,593.35	105,527.69
8000 · Salaries and Benefits Expenses 8001 · Salaries 8003 · Overtime 8004 · Standby Pay 8005 · Employee Incentives 8006 · Vacation Buyout 8013 · Payroll Taxes 8015 · Payroll/Bank Fees 8016 · Car Allowance 8019 · PERS Retirement 8019.05 · PERS Retirement	3,964.15 432.56 174.11 0.00 0.00 390.47 15.88 0.00	60,009.48 9,853.70 3,966.21 0.00 0.00 1,793.12 361.82 0.00 8,669.04	63,973.63 10,286.26 4,140.32 0.00 0.00 2,183.59 377.70 0.00 9,032.63	60,249.13 7,016.12 2,824.06 0.00 0.00 6,333.31 257.64 0.00 5,949.08	124,222.76 17,302.38 6,964.38 0.00 0.00 8,516.90 635.34 0.00 14,981.71
Total 8019 · PERS Retirement	363.59	8,669.04	9,032.63	5,949.08	14,981.71
8020 · Employee Health 8020.05 · Employee Health 8021 · Employee Health Deductions 8021.05 · EE Health & Wellness 8021.10 · EE Medical Opt-Out 8021.15 · EE Medical FSA (PreTax) 8021 · Employee Health Deductions - Other	568.92 0.00 0.00 0.00 -9.74	12,960.10 0.00 400.00 -254.00 -221.66	0.00 400.00 -254.00 -231.40	9,227.95 0.00 0.00 0.00 -157.82	22,756.97 0.00 400.00 -254.00 -389.22
Total 8021 · Employee Health Deductions	-9.74	-75.66	-85.40	-157.82	-243.22
Total 8020 · Employee Health	559.18	12,884.44	13,443.62	9,070.13	22,513.75
8022 · Retiree Health	050.00	45.047.04	45.077.00	40.002.40	00 070 00
8022.05 · Reitree Health	659.26	15,017.94	15,677.20	10,693.18	26,370.38
Total 8022 · Retiree Health	659.26	15,017.94	15,677.20	10,693.18	26,370.38
Total 8000 · Salaries and Benefits Expenses	6,559.20	112,555.75	119,114.95	102,392.65	221,507.60
8500 · Other Operating Expenses 8510 · Data/Alarms/IT Supp & Licensing 8515 · Safety 8520 · Personal Protection/Safety Wear 8530 · Telephone	70.01 376.73 21.13	3,228.90 8,582.14 481.42	3,298.91 8,958.87 502.55	2,294.79 6,110.74 342.79	5,593.70 15,069.61 845.34
8531 · Main Plant Telephones 8532 · Paradise Cove Telephones 8533 · Pumps & Lines Telephones	0.00 17.31 35.00	394.21 0.00 0.00	394.21 17.31 35.00	280.70 0.00 35.00	674.91 17.31 70.00
Total 8530 · Telephone	52.31	394.21	446.52	315.70	762.22

Sanitary Distr. No.5 of Marin Co. Zone Report May 2023

	Paradise (Tiburon)	Tiburon - Ot (Tiburon)	Total Tiburon	Belvedere	TOTAL
8540 · Utilities					
8541 · Water	0.00	1,150.02	1,150.02	1,018.88	2,168.90
8542 · Main Plant Utilities	0.00	8,819.31	8,819.31	6,256.44	15,075.75
8543 · Paradise Cove Utilities	1,766.24	0.00	1,766.24	0.00	1,766.24
8544 · Pump Station Utilities	355.27	3,709.22	4,064.49	1,838.04	5,902.53
Total 8540 · Utilities	2,121.51	13,678.55	15,800.06	9,113.36	24,913.42
Total 8500 · Other Operating Expenses	2,641.69	26,365.22	29,006.91	18,177.38	47,184.29
Total Expense	10,486.55	218,220.73	228,707.28	164,505.59	393,212.87
Net Ordinary Income	25,787.15	-158,091.51	-132,304.36	-146,691.59	-278,995.95
Other Income/Expense Other Expense 9100 · Capital Expenditures 9200 · Main Plant Equipment Capital					
9213 · M.P. Digester	0.00	2,260.00	2,260.00	1,603.25	3,863.25
Total 9200 · Main Plant Equipment Capital	0.00	2,260.00	2,260.00	1,603.25	3,863.25
Total 9100 · Capital Expenditures	0.00	2,260.00	2,260.00	1,603.25	3,863.25
Total Other Expense	0.00	2,260.00	2,260.00	1,603.25	3,863.25
Net Other Income	0.00	-2,260.00	-2,260.00	-1,603.25	-3,863.25
Net Income	25,787.15	-160,351.51	-134,564.36	-148,294.84	-282,859.20

10:17 AM 06/12/23 Accrual Basis

Sanitary Distr. No.5 of Marin Co. Monthly O.T. Report May 2023

Item #2D

Туре	Date	Num	Name	Memo	Amount	Balance
Alvarez, Joe		400	Absence lead	00.00 Um O.T. @ 4.50	400.74	400.74
Check Check	05/30/23 05/30/23	468 468	Alvarez, Joel Alvarez, Joel	02.00 Hrs. O.T. @ 1.5x 05.00 Hrs. O.T. @ 2.0x	139.74 465.80	139.74 605.54
Total Alvarez	z, Joel				605.54	605.54
Balf, Abigail						
Check	05/15/23	455	Balf, Abigail	02.00 Hrs. O.T. @ 1.5x	120.72	120.72
Check Check	05/30/23 05/30/23	469 469	Balf, Abigail Balf, Abigail	11.50 Hrs. O.T. @ 1.5x 05.50 Hrs. O.T. @ 2.0x	694.14 442.64	814.86 1,257.50
		409	ball, Abigali	03.50 HIS. O.1. @ 2.0X		
Total Balf, Al	_				1,257.50	1,257.50
Bilsborough Check	n, Chad 05/15/23	456	Bilsborough, Chad	30.50 Hrs O.T. @ 1.5x	2,349.72	2,349.72
Check	05/15/23	456	Bilsborough, Chad	03.00 Hrs. O.T. @ 2.0x	308.16	2,657.88
Check	05/30/23	470	Bilsborough, Chad	14.00 Hrs O.T. @ 1.5x	1,078.56	3,736.44
Check	05/30/23	470	Bilsborough, Chad	05.00 Hrs. O.T. @ 2.0x	513.60	4,250.04
Total Bilsbor	ough, Chad				4,250.04	4,250.04
Collodi, Pet	er					
Check	05/15/23	457	Collodi, Peter	02.00 Hrs. O.T. @ 1.5x	114.96	114.96
Check	05/15/23	457	Collodi, Peter	01.00 Hrs. O.T. @ 2.0x	76.64	191.60
Total Collodi	, Peter				191.60	191.60
Cottrell, Rul						
Check	05/15/23	458	Cottrell, Rulon	15.50 Hrs. O.T. @ 1.5x	1,680.05	1,680.05
Check Check	05/15/23 05/15/23	458 458	Cottrell, Rulon Cottrell, Rulon	03.00 Hrs. O.T. @ 2.0x 30.00 Hrs. Comp Buy-out	433.56 2,167.80	2,113.61 4,281.41
Total Cottrell		400	Cottien, Ruion	50.50 Firs. Comp Bay out	4,281.41	4,281.41
					4,201.41	4,201.41
Dohrmann,		450	Dahrmann Dahin	04 F0 Ura O T @ 4 5v	424.24	421.34
Check Check	05/15/23 05/30/23	459 473	Dohrmann, Robin Dohrmann, Robin	04.50 Hrs. O.T. @ 1.5x 05.75 Hrs. O.T. @ 1.5x	421.34 538.36	959.70
Total Dohrm		470	Bornmann, Nobin	00.70 1113. 0.11. @ 1.00	959.70	959.70
					303.10	303.10
Hill, Arlee S Check	05/30/23	475	Hill, Arlee S	02.00 Hrs. O.T. @ 1.5x	114.96	114.96
Check	05/30/23	475	Hill, Arlee S	05.50 Hrs. O.T. @ 2.0x	421.52	536.48
Total Hill, Arl	ee S				536.48	536.48
La Torre, Da						
Check	05/15/23	462	La Torre, Daniel P.	00.00 Hrs. O.T. @ 1.5x	1,376.34	1,376.34
Check	05/15/23	462	La Torre, Daniel P.	00.00 Hrs. O.T. @ 2.0x	131.08	1,507.42
Check	05/30/23	476	La Torre, Daniel P.	13.00 Hrs. O.T. @ 1.5x	1,278.03	2,785.45
Total La Torr	e, Daniel P.				2,785.45	2,785.45
Rosser, Joh	n					
Check	05/15/23	464	Rosser, John	18.00 Hrs. @ 1.5x	1,528.74	1,528.74
Check	05/15/23	464	Rosser, John	07.50 Hrs. @ 2.0x	849.30	2,378.04
Check	05/30/23	478	Rosser, John	00.50 Hrs. @ 1.5x	56.62	2,434.66
Total Rosser	, John				2,434.66	2,434.66
TOTAL					17,302.38	17,302.38

	2021-2022	2021-2022	2022-2023		Bre	akdown by Z	one
	Capital	Current	Capital				
	Budget	(3/4 Thru FY)	Budget		Tib Cap	P.C. Cap	Belv. Cap
Capital Income				,			
Property Taxes					U Re	levant Sp	lits U
Property Tax Current Secured - Capital	825,000	904,885	875,000	6.1%	837,638	37,363	0
Prop Tax Current Unsecured	15,000	16,343	16,000	6.7%	15,317	683	0
Supplemental Assessment Current	12,000	29,327	15,000	25.0%	14,360	641	0
Supplemental Assessment Redm	0	410	0	0.0%	0	0	0
Supplemental Unsecured	300	1,007	300	0.0%	287	13	0
Prop Tax Prior Unsecured	500	954	500	0.0%	913	21	0
Excess ERAF (Educational Revenue Augmentation Fund)	300,000	476,384	275,000	-8.3%	263,258	11,743	0
HOPTR	3,333	3,675	3,333	0.0%	3,191	142	0
Other Tax (Unitary, RR, Misc.)	0	8,647	0	0.0%	0	0	0
Total Property Taxes	981,933	1,441,632	1,185,133	20.7%	1,134,528	50,605	0
Tiburon Sewer Service Charge - Capital	12,000	0	0	0.0%	0	0	0
Belvedere Sewer Service Charge - Capital	866,300	900,457	605,719	-30.1%	0	0	605,719
Connection Fees							
Collection	100,000	207,554	125,000	25.0%	71,188	3,125	50,688
Treatment	100,000	238,691	125,000	25.0%	71,188	3,125	50,688
Total Connection Fees	200,000	446,245	250,000	25.0%	142,375	6,250	101,375
Paradise Drive Sewer Line Extension Fees	14,040	0	0	0.0%	0	0	0
Total Capital Income	2,074,273	2,788,333	2,040,852	-1.6%	1,276,903	56,855	707,094

	Budget	(3/4 Thru FY)	Budget		Tib Cap	P.C. Cap	Belv. Cap
apital Expenditures							
Main Plant Equip Capital Expense					U Re	levant Sp	lits U
9202.1 - M.P. Drainage - Infl. Sample Rm Drain+Secondary Drain	75,000	75,000	0	0.0%	0	0	(
9202.2 - M.P. Drainage - Load-out & Filtering	30,000	26,000	0	0.0%	0	0	
9203.0 M.P. Flare Rehabiliation		30,000	0	0.0%	0	0	
9204.0 Boiler Replacement	0	0	0	0.0%	0	0	
9204.1 - M.P. Boiler - Exhaust Stainless Pipling Replacement	30,000	37,600	0	0.0%	0	0	
9205.0 - M.P. Influent Pump Replacement	40,000	41,000	0	0.0%	0	0	
9208.0 - M.P. Chemical Feed Tansfer Pump Replacement	20,000	35,000	0	0.0%	0	0	
9209.0 - M.P. Screw Press Poly Blend Redundancy	35,000	0	0	0.0%	0	0	
9211.0 M.P. Odor Control Upgrades	0	0	0	0.0%	0	0	
9212.0 - M.P. Headworks Grinder Replacement	25,000	25,000	25,000	0.0%	14,625	0	10,37
9212.1 - Digester Rehab	10,000	10,000	600,000	######	351,000	0	249,00
9212.2 - M.P. Switch Gear Upgrade/Improvements	0	0	100,000	100.0%	58,500	0	41,50
9217.0 - Maintenance Shop Replacement/Ops Control	0	2,000	0	0.0%	0	0	
9218.0 - M.P. Generator Control Panel	0	1,500	0	0.0%	0	0	
9219.0 - Cl2 Flash Mixer	15,000	8,600	0	0.0%	0	0	
9220.0 - Office, Bath & Breakroom Floor Replacement	0		0	0.0%	0	0	
9221.0 - Portable Fuel Storage Tank	0	0	0	0.0%	0	0	
9225.94 - Bis. Server Replacement + Upgrade	0	0	0	0.0%	0	0	
9225.95 - Dry weather Pri. Cover	0	0	100,000	100.0%	58,500	0	41,50
9229.8 - Vehicle Replacement	0	0	75,000	100.0%	42,710	1,875	30,41
Total Main Plant Equip Capital Expense	280,000	291,700	900,000	221.4%	525,330	1,880	372,79

2021-2022

Capital

2021-2022

Estimated

2022-2023

Capital

Breakdown by Zone

	2021-2022	2021-2022	2022-2023		Bre	akdown by Z	one
	Capital	Estimated	Capital				
	Budget	(3/4 Thru FY)	Budget		Tib Cap	P.C. Cap	Belv. Cap
Pumps & Lines Capital					U Re	levant Sp	lits U
9227.8 - Rodder / Vactor Truck	0	0	0	0.0%	0	0	0
9301.0 - Tiburon Sewer Line Rehab	1,000,000	0	1,000,000	0.0%	1,000,000	0	0
9304.0 - Belvedere Sewer Line Rehab	100,000	0	100,000	0.0%	0	0	100,000
9305.0 - Valve/Wet Well Lid Cover Replacement	0	7,500	0	0.0%	0	0	0
9305.1 - Belvedere Wet Well Rahabilitation (BPS#7)	75,000	75,000	0	0.0%	0	0	0
9305.2 - Tiburon Wet Wells Rehabilitation (TPS#4)	50,000	50,000	0	0.0%	0	0	0
9306.0 - PS Pump & Valve Replacement Program	50,000	40,000	50,000	0.0%	25,000	0	25,000
9307.0 - PS Generator Replacement (BPS #1 + roof)	100,000	4,000	0	0.0%	0	0	0
9309 - Cove Rd. BPS#1 - Generator Replacement	0	0	500,000	100.0%	0	0	500,000
9310.0 - Belvedere Pump Station Comm. Project	0	0	0	0.0%	0	0	0
9311.1 - Cove Rd. Force Main - Engineering	0	0	0	0.0%	0	0	0
9311.2 - Cove Rd. Force Main - Construction	0	0	0	0.0%	0	0	0
9312.0 - Force Main Rehab - Multiple Sites	0	0	0	0.0%	0	0	0
9313.0 - Man Hole Rehabilitation	75,000	33,000	75,000	0.0%	50,000	0	25,000
9314.0 - 100kw Portable Emergency Generator	0	0	0	0.0%	0	0	0
9315.0 - Tiburon Pump Station Comm. Project	0	0	0	0.0%	0	0	0
Total Pumps & Lines Capital	1,450,000	209,500	1,725,000	19.0%	1,075,000	0	650,000

	2021-2022	2021-2022	2022-2023		Bre	akdown by Z	ione .
	Capital	Estimated	Capital				
	Budget	(3/4 Thru FY)	Budget		Tib Cap	P.C. Cap	Belv. Cap
Paradise Cove Capital					U Re	elevant Sp	lits U
9401.0 - P.C. Sewer Line Rehab	0	0	0	0.0%	0	0	0
9403.1 - P.C. Communications Upgrade - Cellular	20,000	37,000	0	0.0%	0	0	0
9406.0 - P.C. Grit Removal	0	0	50,000	0.0%	0	50,000	0
9407.1 - P.C. Pump Replacement	0	0	25,000	0.0%	0	25,000	0
9415.0 - P.C. Paint at Treatment Plant	0	0	0	0.0%	0	0	0
Total Paradise Cove Capital	20,000	37,000	75,000	0.0%	0	75,000	0
Undesignated Capital					U Re	levant Sp	lits U
Undesignated Cap - Main Plant	25,000	27,000	25,000	0.0%	14,625	0	10,375
Undesignated Cap - Paradise Cove Plant	10,000	0	0	0.0%	0	-	0
Undesignated Cap - P&L	50,000	137,000	50,000	0.0%	25,000	0	25,000
Total Undesignated Capital	85,000	164,000	75,000	0.0%	39,625	0	35,375
Debt Service Debt Service - MPR Bond Principal					U Re	elevant Sp	lits U
Debt Service - MPR Bond Interest	950		0	0.0%	0		0
Debt Service - MPR Bond REFI Principal	595,000	580,000	610,000	2.5%	395,158		214,842
Debt Service - MPR Bond REFI Interest	157,790	172,360	150,412	-4.7%	97,437		52,975
Total Debt Service	753,740	752,360	760,412	0.9%	492,595	0	267,817
Total Capital Expenditures	2,588,740	1,454,560	3,535,410	26.8%	2,132,550	76,880	1,325,980

FY 23/24 Commercial Sewer Service Charges

Draft

FY23/24 using 2022 Flow Data as provided by MMWD

No Rate Increase

Avg Residential Flow at current policy= 66.67HCF Total Income: \$735,583

Avg Residential Flow at new proposed policy= 75HCF Total Income: \$662,320

With Rate Increase

Avg Residential Flow at current Policy = 66.67HCF Total Income: \$887,459
Avg Residential Flow at new proposed Policy = 75HCF Total Income: \$799,239

SANITARY DISTRICT NO.5 OF MARIN COUNTY ANNUAL BUDGET FY2023-2024





7/1/2023

Fiscal Year 2023-2024 Annual Budget July 1 - June 30

Adopted by the Board of Directors on June 22, 2023

Sanitary District No.5 of Marin County Annual Budget FY2023-2024

Fiscal Year 2023-2024 Annual Budget July 1 - June 30

FISCAL YEAR 2023-2024 BUDGET ACKNOWLEDGEMENTS

Board of Directors

Tod Moody, President Elected: November 2022-2026

Omar Arias, Vice President Elected: November 2020-2024

John Carapiet, Secretary Elected: November 2020-2024

Richard Snyder, Director Elected: November 2020-2024

Catherine Benediktsson, Director Elected: November 2022-2026

EXECUTIVE TEAM

Tony Rubio, District Manager

Robin Dohrmann, Office Manager

Rulon K Cottrell, Operations Superintendent

Dan Latorre, Maintenance/Collection System Superintendent

1 TABLE OF CONTENTS

FISCAL Y	EAR 2023-2024 BUDGET ACKNOWLEDGEMENTS	1
Execut	ive Team	1
2 SD!	5 MISSION STATEMENT, VALUES AND GOALS	3
	SD5 Mission Statement	
	SD5 Values	
	SD5 Goals	
3 SD!	5 GENERAL INFORMATION AND DESCRIPTION OF FACILITIES	4
	SD5 General History	
	SD5 Facilities Description	
4 BUI	DGET INTRODUCTION	5
	Budget Guide	
	Budget Overview	
4.3	Income Summary	7
4.4	Expense Summary	8
5 OP	ERATING BUDGET	9
5.1	Operating Income	9
5.2	Operating Expenses	10
6 SD	5 HISTORICAL STAFF SUMMARY	16
7 FY	2023-2024 POSITION ALLOCATION	17
ORGAN	IZATION CHART	7-18
8 CA	PITAL BUDGET	19
8.1	Capital Improvement Program (CIP) Income	19
8.2	Capital Improvement Program Expenses	20
9 RES	SERVE POLICY	22
10 A	PPENDIX	23
10.1	Appendix A Consolidated FY2023-2024 Budget	24
10.2	Appendix B Operating Income Budget FY2023-2024	25
10.3	Appendix C: Operating Expense Budget FY2023-2024	26
10.4	Appendix D: Capital Income Budget FY2023-2024	30
10.5	Appendix E: Capital Expense Budget FY2023-2024	31
10.6	Appendix F: Summary of Continuous 10 Year Capital Improvement Program	32
10. <i>7</i>	Appendix G: Five Year Historical Budget Summary- Detailed	
10.8	Appendix H: Five (5) Year Historical - LAIF Fund Summary	
10.9	Appendix I: Debt Service Summary – 2020-2031	
10.10	Appendix J: SD5 Reserve Policy	
10.11	Appendix I Income vs Expense Projection W/Rate Increase Graph	46

2 SD5 MISSION STATEMENT, VALUES AND GOALS

2.1 SD5 Mission Statement

Sanitary District No.5 of Marin County is a special district dedicated to the protection of public health and the environment through effective and economical collection, conveyance, treatment, and disposal of wastewater that meets or exceeds all local, state, and federal regulations.

2.2 SD5 VALUES

Sanitary District No.5 of Marin County Board Members and Staff operate under a set of core values in respect to all District Functions. That set of values include:

- Public Health & Sanitation
- Excellent Customer Service
- Fiscal Responsibility
- Public Transparency
- Work-Place Safety
- Effective/Reliable Long-Term Capital, Operation, Maintenance, Fiscal Planning
- Valued Work Force
- Effective Communication and Decision Making
- Environmental Stewardship

2.3 SD5 GOALS

As outline in the Districts Strategic Plan the District has six major goals which assumes Financial Stability as the overall goal:

➤ Goal One: Protecting Public Health and Employee Safety

➤ Goal Two: Infrastructure Reliability

➤ Goal Three: Fiscal Accountability

➤ Goal Four: Operational Capability

➤ Goal Five: Employee Development

➤ Goal Six: Resource Recovery/Energy Sustainability

3 SD5 GENERAL INFORMATION AND DESCRIPTION OF FACILITIES

3.1 SD5 GENERAL HISTORY

- Sanitary District No.5 of Marin County was formed in 1922 primarily as a refuse district.
- 1960's a primary treatment plant was constructed at its current location at 2001 Paradise Drive.
- 1980's the District added on a secondary treatment portion to the plant to comply with new local and federal standards of the 1972 Clean Water Act
- The District shares an outfall with SASM (Sewerage Agency of Southern Marin) The District is responsible for dechlorinating SASM's effluent prior to discharge into the receiving waters of the state of California.
- 1980's, a smaller, secondary treatment package plant was constructed on the eastern side of the Tiburon peninsula to serve the unincorporated area of Tiburon, known as the Paradise Cove plant.
- In 2005 the City of Belvedere sewage collection system was annexed to the District.
- Sewer Rates were last raised in 2015 (8 Years) as part of the Ordinance 2010-03 and 2010-04. The 2022 Belvedere Zone was \$1985 per EDU compared to \$1034 per EDU in the Tiburon zone.
- Sewer Rate Increases were required and approved by the Board of Directors effective July 1, 2023. The Base Rate is \$1848 in which Tiburon residents pay \$1358 per edu as a result of an Ad-Valorem credit that on average is around \$490 per EDU.

3.2 SD5 FACILITIES DESCRIPTION

The District owns and operates two (2) wastewater treatment plants and its associated collection and conveyance systems.

- The Paradise Cove Treatment plant has a capacity of up to 40,000 gallons per day, with a peak flow max of 100,000 gallons per day. It is an extended aeration activated sludge secondary treatment plant that serves the unincorporated portion of Tiburon.
- The Tiburon Main Treatment Plant has a capacity of up to 2.3 MGD with a peak flow max of 6.7MGD. It is a conventional activated sludge treatment plant, serving the Town of Tiburon east of Gilmartin and the City of Belvedere.
- There is a total of 24 pump stations in the Districts service area. 22 providing pumping to the Main Treatment Plant and 2 providing pumping to the Paradise Cove Plant
- Of those 24 pump stations 13 are in the City of Belvedere and 11 in the Tiburon service area
- There is a total of 153,120 linear feet (29 miles) of gravity sewer lines that range in size from 6" to 24"
- There is a total of 26,400 lineal feet (5 miles) of pressure force main.
- There is a total of 2,230 residential connections and 86 commercial accounts. The estimated population for the Districts service area is 8,800 people.

4 BUDGET INTRODUCTION

Sanitary District No.5 of Marin County ("SD5" or "District") is a special enterprise district that was formed under the Sanitary District Act of 1923 (California Health and Safety Code, Section 6400 et. Seq). The District was established on May 22, 1922 and serves approximately 2,326 residential and commercial connections over 6.4 square miles within the Town of Tiburon East of Gilmartin Drive and the City of Belvedere and the unincorporated area of Tiburon between 3150 Paradise Drive and 4200 Paradise Drive.

The Fiscal Year 2023-2024 Budget supports the following strategic plan goals:

- Ensure sewer rates are adequate for operation of the District
- Review CalPERS unfunded liabilities annually and ensure adequate funding is in place
- Ensure Achievable CIP Plan is in-line with current level of funding
- Review Sewer Rates (2022-2023)
- Ensure Adequate Sewer Reserves in-line with Reserve Policy
- Review California Employee Retirement Benefit Trust (CERBT) Trust Funding to ensure OPEB funding is on track
- Evaluate & Apply for Grant Funding when applicable
- Review MOU obligations regarding Classic and PEPRA and keeping pensions costs down

4.1 BUDGET GUIDE

The Fiscal Year 2023-2024 Budget document is organized into the following sections:

- Fiscal Year 2023-2024 Budget Overview
 - Income Summary
 - Expense Summary
- Operations and Maintenance Budget
 - Operating Income
 - Operating Expenses
 - Staff Summary and Organization Chart
- Capital Budget
 - Capital Improvement Income
 - Capital Improvement Expenses
- Reserve Policy
- Appendix A-I

A complete set of financial schedules for the budget are included in the Appendix A-I of this report.

4.2 BUDGET OVERVIEW

This segment presents a summary of the budget by income sources and expenses. They are split between Tiburon and Belvedere. Expenses are split between Operating Expenses and Capital Expenses. Fund balances are also shown on this overview. Each of these areas are broken down into greater detail in later sections of this report. Table 1 (below) shows the previous year budget, the actuals, and the proposed budget for FY2023-2024.

In summary, the FY2023-2024 budget includes \$6.9 million in total income, \$8.59 million in total expenses and an ending fiscal year balance of \$17.9 million.

Table 1- Budget Summary

Туре	FY22-23 Budget	FY22-23 Actuals	FY23-24 Budget
Income		(as of 5/31/2023)	
Property Tax Tiburon	\$1,189,633	\$1,347,975	\$1,206,814
Tiburon Sewer Service	\$2,368,000	\$2,545,783	N/A
Belvedere Sewer Service	\$2,176,300	\$2,229,567	N/A
SD5 as a whole - Sewer Service			\$5,542,909
Interest	\$100,000	\$219,583	\$100,000
Connection Fees	\$250,000	\$454,428	\$400,000
PDSLE Fees	\$0	\$14,491	\$14,040
Other Income	\$100	\$0	\$100
Permit Fees/Inspection	\$20,000	\$28,931	\$32,500
SASM Reimbursement	\$100,000	\$93,040	\$75,000
Total Budgeted Income	\$6,204,033	\$6,933,798	\$7,371,363
Expense			
Operating Expense	\$4,795,915	\$4,088,268	\$5,107,414
Capital Expense	\$3,527,790	\$1,991,955	\$3,335,410
Total Budgeted Expense	\$8,323,705	\$6,080,223	\$8,442,824
Net Ordinary Income- Expenses	(\$2,119,672)	\$853,575	(\$1,071,461)
Fund Balances	(as of July 1, 2022)	(as of 5/31/2023)	
Operating Reserve	\$6,613,705	\$1,987,524	
Capital Reserve	\$7,898,125	\$12,669,839	
Emergency Reserve	\$1,000,000	\$1,000,000	
Unfunded Accrued Liability Reserve	\$1,000,000	\$1,000,000	
CERBT Fund Balance	\$1,056,306	\$1,253,847	
Total Cash Balance including reserves	\$17,568,136	\$17,911,210	

4.3 INCOME SUMMARY

The District has 2 major recurring sources of annual income: sewer service charges and ad valorem (property taxes- Tiburon Only). Additionally, the District receives other minor revenue from permit and connection fees, bank deposit interest and other income.

Income Assumptions:

- \$1358 for the Ad Valorem Contributing parcels (Tiburon) per EDU (equivalent dwelling unit)
- \$1848 for the Non- Ad Valorem Contributing parcels (Belvedere + 2 Unincorportated) per EDU
- Interest Revenue for LAIF accounts is estimated at 2.5% for FY2023-2024
- Ad Valorem (Property Tax) applies to Tiburon Parcels only
- Excess ERAF (educational Revenue Augmentation Fund) is subject to CA tax shifts
- Other income: Outstanding accounts receivable, Private SSO Reimbursements, CAL- Card incentive payments and CSRMA PLP Dividends.

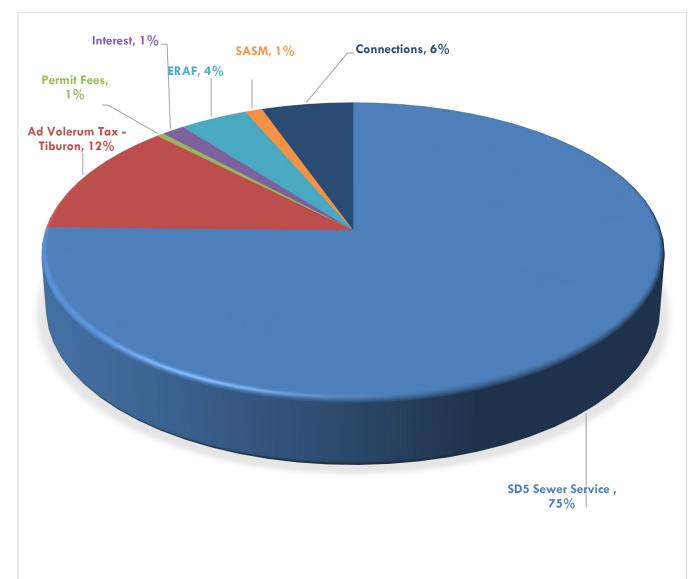


Chart 1- Budgeted Income by Source

4.4 EXPENSE SUMMARY

Expenditures are split in two basic categories: Operations/Maintenance and Capital. Chart 2 shows the breakdown of major expenditure categories in FY2023-2024, with operations totaling 60% and Capital totaling 40%.

Expense Assumptions:

- Salary categories include a 5.6% COLA (cost of living) increase
- PERS Classic Members Employer Contribution rate is 15.95% and EPMC rate is 8.64% for FY23-24
- PEPRA Member Contribution rate is 7.75% and the Employer rate is 7.68%
- Classic Members are scheduled for 6% reimbursement to the District for Employer Paid Contribution rate.
- Workers compensation XMOD (experience modification) factor is 1.45%

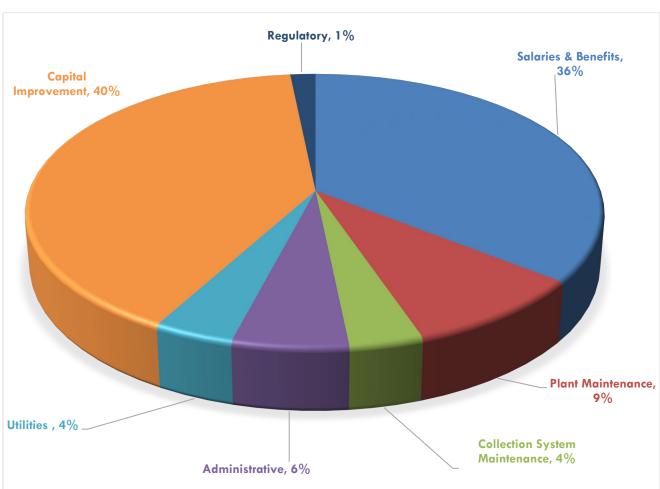


Chart 2 Budgeted Expenditures by Type

Total salary and benefit costs include all direct wages/salaries, payroll taxes and benefits. It also includes retiree health payments, retiree health prefunding for current employees and CalPERS retirement reserve funding. Total Personnel Costs in FY 2022-2023 were 2.9 Million and personnel costs budgeted for FY 2023-2024 are estimated at \$2.95 Million. A 5.6% increase in COLA is projected for FY23-24.

Other operational expenditures are costs associated with general operations of the District and are categorized as Administrative Expense, Pumps and Lines Maintenance, Main Plant Maintenance, Paradise Cove Maintenance, Monitoring, Permits and Fees, Truck Maintenance, Utilities and other operating expenses (I.T. & Safety). Total Operating Costs for FY23-24 minus the personnel costs are estimated to be \$2.16 Million Dollars.

Capital expenditures includes costs incurred to purchase or build any capital asset, or to rehabilitate and extend the useful life of the Districts existing assets. Details of these expenditures can be found in Appendix E – Capital Improvement Program Expenses and Appendix F – Ongoing 10 year Capital Improvement Program Summary. Total capital costs including debt service are approximately \$3.3 million. Debt service accounts for \$760,412 for FY23-24.

5 OPERATING BUDGET

The Operating Budget is used for all District operational expenses. Its income source is primarily annual sewer service charges. Operating Expenditures include Salary and Benefits as one of the largest expenses followed by Treatment Plant Maintenance, Collection System Maintenance, Administrative Expenses, Regulatory and Utilities.

5.1 OPERATING INCOME

Total Operating Income is budgeted at approximately \$5.5 million. Sewer service charges are a primary and recurring source of income. Sewer service charge income will be \$500K more in FY23-24 as a result of the rate increases and increased commercial activity and other factors. Other operating income includes: Inspection fees, Interest earned on Bank deposits and a SASM reimbursement for providing de-chlorination services for their agency.

Sewer Service Charges

Sewer Service Charges are the primary source of income for the District. Sewer service charge income of \$5.5 million provides 75% of the Districts total income in FY23-24. This income is primarily used for operational expenses, with any remaining balance allocated towards capital projects. Sewer service income will contribute \$400K towards capital improvement projects in FY23-24

District customers are charged a sewer service charge based on equivalent dwelling units (EDU), which is designed to reflect the average volume and strength of flows from single family residences. Commercial customers are assigned a calculated EDU values based off flow usage minus irrigation and multiplied by a strength factor depending on the type of use or a minimum of 1 EDU for no metered water usage.

The Districts rates are due to increase in 2023 as a result of the Districts 2022/2023 Rate Study performed by HF&H Consultants. The new rates for the Ad Valorem Credited parcels \$1,358/EDU (Tiburon) and \$1848/EDU in the non Ad-Valorem Credited parcels (Belvedere).

Rate Review Completed in FY21-22 & FY22-23

The District has completed many large projects since the 2010 rate study was performed. Those projects include:

- 2014 Main Plant Rehabilitation Project (\$12Mil)
- Mar West Tiburon Station #5 Pump Station Improvements Project (\$1.2Mil)
- Cove Road Belvedere Station #1 Force Main Project (\$2Mil)
- Tiburon Station #1 and #4 Power Feed Improvement Project (\$.5Mil)
- Multiple Gravity Sewer Line Rehabilitation Projects(\$10Mil)
- Pump station control panel standardization and generator replacement projects (\$.5Mil)

The District most recently completed several master plans and studies between 2018-2023, those studies and plans include:

- Bio-Solids Management Master Plan
- SD5 Strategic Plan
- SD5 Succession Plan
- SD5 Pump Station Assessment Evaluation
- Collection System Master Plan
- Alternative Energy Evaluation and Recommendations plan
- SD5 Staffing Plan
- CIP and Occupancy Optimization Evaluation Plan

As a result of the completion of these project and reports, the District went forward with performing a rate study in FY22/23 to accomplish the following objective:

- To develop a multi-year financial management plan
- Identify future rate adjustments to help ensure adequate rate revenues;
- Determine the cost of providing sewer service to customer classes; and
- To recommend modifications to the Districts existing rate structures as needed to ensure that the District is equitably recovering the cost of service and conforming with industry standards and California's legal requirements.

5.2 OPERATING EXPENSES

The Districts operating expenses are broken down into several categories, beginning with Administrative Expenses, Pumps & Lines Maintenance, Main Plant Maintenance, Paradise Cove Plant Maintenance, Monitoring, Permits & Fees, Truck Maintenance, Salaries and Benefits and Other Operating Expenses.

Administrative Expenses

Administrative expenses include several line items in the budget, in order to provide a greater level of detail and transparency in respect to administrative expenses. The items below are grouped in the administrative expense's category:

- Advertising- used for public notices and bidding notices
- Outreach & Newsletter- used for creating annual newsletters for our ratepayers
- Audit & Accounting- used for government required auditing and reporting

- <u>Consulting Fees</u>- used for Engineering, Environmental, and Financial needs that cannot be performed in-house
- Travel & Meetings- used for travel to conferences, workshops, meetings and training seminars
- Continuing Education- used for the cost of conference and training enrollment
- County Fees- used for Hazardous Waste BMP certification and other county fees
- Directors Fees- used to pay directors for attendance at board meetings
- <u>Dues & Subscriptions</u>- used for membership renewals into professional associations California Association of Sanitation Agencies (CASA), California Special District Association (CSDA), California Water Environment Association (CWEA), Water Environment Federation (WEF) etc.
- Elections- used whenever there is an election in which a Directors term is expiring
- <u>Insurance</u>-used for general liability, property, and auto with California Sanitation Risk Management Authority (CSRMA)
- <u>Legal</u>used for attorney services for items that cannot be performed in house.
- Office supplies- used for general office supplies
- <u>Postage-</u> used for general mailing of items like invoices, checks to vendors, and equipment shipping.
- <u>Pollution Prevention-</u> used for public outreach materials as required by the Districts NPDES permit

Pumps & Lines Maintenance

Pumps & Lines Maintenance expenses are grouped in two different line items. Those include general line maintenance and emergency line repairs. General line maintenance includes costs to contractors to perform hand machine cleaning on sewer lines that are in easement areas which we do not have the ability to perform in house. It also includes any parts or equipment needed for pump station maintenance of the Rodder and Vactor Truck. Emergency Line repair is for the use of small repairs in the field that do not warrant a capital expense.

Main Plant Maintenance

The Main Plant Maintenance expenses include several line items that are used for the general maintenance and operation of the Tiburon Main WWTP. The list includes:

- <u>Plant Maintenance Supplies</u>- used for ordering supplies, like valves, nuts and bolts, piping and other spare supplies needed throughout the plant
- <u>Plant Maintenance Parts and Service-</u> used for the repair of pumps and or equipment. Vendors are used to perform annual maintenance tasks on more complex machinery like the blowers and emergency generator.
- <u>Janitorial Supplies & Service-</u> is used for the ordering of janitorial supplies for the restrooms and office and breakroom
- <u>Main Plant Chemicals</u>- used for the ordering of plant chemicals that are used for treatment of the wastewater. Chemicals purchased in bulk quantities include, sodium hypochlorite, sodium bisulfite, ferrous chloride, calcium nitrate and polymer.
- <u>Lab Supplies & Chemicals</u>- used for ordering supplies for the lab -for sampling and preservation of wastewater samples prior to testing as well as the chemicals used for preservation and calibrating analytical equipment

- <u>Electrical & Instrumentation</u>- used for the ordering of electrical components for the Main WWTP, could include, fuses, breakers, contacts, plc's (programmable logic controller) vfd's (variable frequency drives) etc.
- <u>Grounds Maintenance</u>- used for general up-keep around the plant like tree trimming and other small items like painting
- <u>Main Plant Sludge Disposal</u>- used for the disposal of Bio-solids. Bio-Solids are taken to Redwood Landfill in Novato and used as alternative daily cover (ADC) or they are sent to Lystek in Fairfield for further treatment and conversion to Class A bio-solids to be beneficially re-used as a fertilizer.

Paradise Cove Plant Maintenance

The Paradise Cove Plant Maintenance expenses include several line items that are used for the general maintenance and operation of the Paradise Cove WWTP. The list includes:

- Paradise Parts & Service- used for the repair of pumps and or equipment. Vendors are used to perform annual maintenance tasks on more complex machinery like the blowers and emergency generator.
- Paradise Supplies & Chemicals- used for ordering supplies, like valves, nuts and bolts, piping and other spare supplies needed throughout the plant and for ordering supplies for the lab duties required at this site -sampling and preservation of wastewater samples prior to testing as well as the chemicals used for preservation and calibrating analytical equipment.

Monitoring

Monitoring expenses are split between the Main Plant and the Paradise Cove Plant. Monitoring is used for the contracting of outside laboratories which perform our regulatory required NPDES sample analyses for the District. Those tests include, TSS, BOD, Ammonia, Nutrients, Mercury, Copper, Cyanide, Coliform, Enterococcus, Dioxin, PCB's, Acute Toxicity and Chronic Toxicity. The District does not have full time Laboratory staff, thus the Operations staff is only permitted to perform pH and Chlorine analyses. Operations staff is also able to perform non-regulatory process control sampling and testing.

Permits & Fees

Permits and fees expenses are used to renew our annual permits that are required by the handful of agencies that have regulatory authority over the District or non-profit agencies that we work with to ensure compliance with the regulatory agencies. The regulatory organizations include: State Water Resources Control Board (SWRCB), Regional Water Quality Control Board (RWQCB), Bay Area Air Quality Management District (BAAQMD), State of California Department of Industrial Relations, United States Environmental Protection Authority (USEPA), County of Marin (COM). The non-profit organizations include: Bay Area Clean Water Association (BACWA) and the San Francisco Estuary Institute (SFEI)

Truck Maintenance

Truck maintenance expenses are split between actual maintenance and fuel. We track how much fuel is used per year and the maintenance line item is for actual planned maintenance and corrective maintenance that occurs during the course of the year. The District owns 8 total vehicles. A Vactor, Rodder, Utility Truck, Service Truck, 2 mid-size trucks, 1 small truck and small hatchback that is used for inspections.

Salaries & Benefits

Salaries & Benefits expenses are one of the Districts largest expense right after capital improvement project expenses. FY23-24 is estimated at \$2.95 million. This includes a 5.6% Cost of Living increase as established in the Memorandum of Understanding between the District and Staff.

There are multiple line items grouped under this category. Chart 3 identifies the total Salaries & Benefits as a whole. The salaries and benefits line items are broken down as followed:

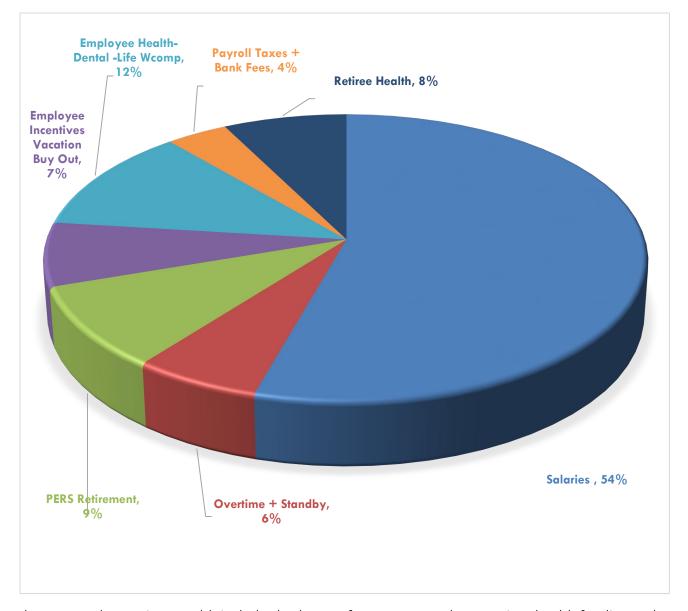


Chart 3 Salaries and Benefits Breakout

Please note that Retiree Health includes both costs for current employee retiree health funding and retired annuitant yearly dues.

PERS retirement includes UAL funding towards Reserve account set at 3.5% of Total Market Value Assets (this reserve has been fully funded as of 2022)

Salaries and Benefits Continued...

- Salaries- is the annual cost for salary only, for all full-time staff and temporary staff
- Overtime- is the annual estimated cost the District will spend for the fiscal year- this figure is estimated based off historical trends.
- <u>Standby Pay</u>- is the annual cost to the District to have 1 maintenance and 1 operator on standby after a normal work shift- provides the District with an additional 14hours of coverage.
- <u>Employee Incentives</u>- used as a mean to further educate our workforce to provide cross training for a more knowledgeable, experienced, and professional staff.
- <u>Vacation Buy-out-</u> used to cash out up two weeks of accumulated vacation time on the books for staff requesting a buy-out.
- <u>Payroll Taxes-</u> social security contribution and other taxes (State & Federal Unemployment Insurance, Medicare)
- <u>Payroll Bank Fees-</u> used to pay the cost to process payroll with Paychex (fees vary based on amount of total payroll and number of checks/direct deposit transactions per payroll)
- <u>Car Allowance-</u> contractually provided benefit to the District Manager
- <u>PERS Retirement-</u> used to provide monthly employee retirement contributions to CalPERS, this
 account is also used to budget for Unfunded Accrued Liabilities and to prefund future Unfunded
 Accrued Liabilities
- <u>Employee Health, Dental, Vision, Life Insurance and Long-Term Disability</u> is used for the funding of the employee's fringe benefits as outlined in the Districts Memorandum of Understanding
- Retiree Health is used to pay-as-you-go fund retiree health benefits for retired annuitants
- <u>California Employee Retirement Benefit Trust (CERBT)</u> is used to prefund retiree health benefits for current employees as outlined in the Memorandum of Understanding.
- <u>Workers Compensation Insurance</u>-used to procure insurance in the event there is a work place injury.

OPEB Liabilities Funding Strategy

As of June 30, 2022 the Districts OPEB liability was \$1,608,553. Of that amount the District has currently funded \$1,201,425 or 74.7%. The net unfunded OPEB liability is \$407,128. Paying down the unfunded actuarial liability will improve the Districts overall balance sheet and credit rating, decrease the Districts long term payments and operational costs and provide benefit security for current and former employees. Currently the District has adopted strategy 1 funding on the CERBT trust. This is to be reviewed each fiscal year as part of the adoption of the budget. The District recently refinanced the Main Plant Rehab bond. The annual cash saving from that refinance was \$46,000 year. Those annual cash savings from the refinance have been designated for further paying down the District OPEB liabilities.

Pension Liabilities Funding Strategy

As of June 30, 2021 the Districts accrued pension liability for the Classic Members was \$10,802,390. Of that amount the Districts market value of assets in the plan is \$11,792.705. The net unfunded pension liability is (\$990,315). The Classic member pension plan is currently 109.2% funded.

As of June 30, 2021 the Districts accrued pension liability for the PEPRA Members was \$484,456. Of that amount the Districts market value of assets in the plan is \$531,564. The net unfunded pension liability is (\$47,108). The PEPRA member pension plan is currently 109.7% funded.

Each year the District is required to contribute an amount based on net normal cost expressed as a percentage of payroll and an additional cash amount toward paying off the unfunded accrued liability (UAL) The District does not have annual required contribution for FY23-24 for Classic Members or PEPRA Members as a result of overfunded status.

In FY2019-2020 the District Board of Directors approved reserve policy funding for future CalPERS unfunded accrued liabilities. This action was taken as a result of CalPERS inadequacy of not reaching its investment return of 7.5% (now 7%). The Directors approved annual funding of 3.5% of market value assets until we reach our reserve target of \$1,000,000. The reserve as of June 30, 2023 is \$1,000,000.

Other Operating Expenses

Other operating expenses consist of, Data, Alarms, IT Support & Licensing, Safety, Personnel Protection Equipment, Telephones and Utilities which include water, power and natural gas. Please see the description below for each line item:

- Data Alarm & IT- is used for annual software licensing and support for our business and SCADA servers. It also provides outside assistance for our IT security and day-to-day needs, provides for programming and SCADA programming assistance. We have support for the following items: Arc View GIS (Collection System Mapping System), INFOR MP2 (Computerized Maintenance Management System), HACH WIMS (Laboratory Information Management System) Wonderware SCADA (Supervisory Control and Data Acquisition), TOPVIEW (SCADA Alarm Dialer Software) RWQCBErs2 (Johnson Lam ESMR reporting software); also Quick Books, Paychex, LaserFische, etc.
- <u>Safety-</u> is used for the Districts ongoing required safety training and safety equipment for compliance with CalOSHA and ultimately for the safety and well-being of District staff
- <u>Personal Protection Equipment-</u>is used for the purchasing of safety clothing for staff- this is outside of the regular safety budget as it is CalPERS special compensation reported item.
- <u>Telephones</u>-used for the multiple phone lines required at the district. There are several phone lines in use at the District. There is 11 pump stations that currently have phone lines that are used for analog communications and the Paradise Cove treatment plant has its own dedicated phone line for calling. The Main treatment plant has multiple phone numbers for its business use and SCADA calling out features.
- <u>Utilities</u>- is used for water at the main plant, and three pump stations purchased through MMWD and power and gas is purchased from PG&E. Currently the District is in Marin Clean Energy light green tier. 9 sites have natural gas use for generators or general purpose use like that of the main plant. There are a total of 20 different PG&E accounts for power.

6 SD5 HISTORICAL STAFF SUMMARY

Position	98-99	99-00	00-01	01-02	02-03	03-04	04-05	05-06
District Manager	1	1	1	1	1	0	1	1
Office Manager	1	1	1	1	1	1	1	1
Superintendent	0	0	0	0	0	1	1	1
Maintenance Supervisor	1	1	1	1	1	1	1	1
Chief Plant Operator	1	1	1	1	1	0	0	0
Shift Operator Supervisor	2	2	2	2	2	2	2	2
Lone Operator	1	1	1	1	1	1	1	1
Plant/Lines Maintenance	1	1	1	1	1	1	1	2
Contract District Manager	0	0	0	0	0	.4	0	0
Grounds Maintenance	.75	.75	.75	.75	.75	.8	1	1
Total	8.75	8.75	8.75	8.75	8.75	8.15	9	10

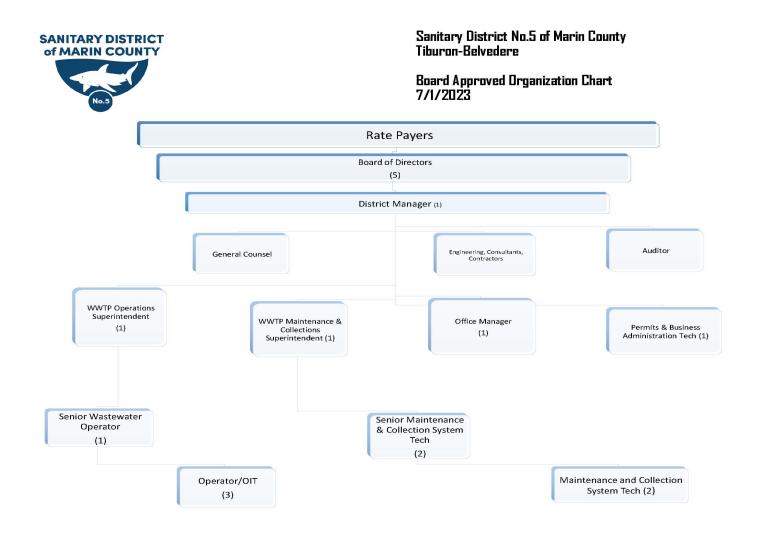
Position	06-07	07-08	08-09	09-10	10-11	11-12	12-13	13-14
District Manager	1	1	1	1	1	1	1	1
Office Manager	1	1	1	1	1	1	1	0
WWFM	0	0	0	1	1	1	1	1
Maintenance Supervisor	1	1	1	1	1	0	0	0
Senior Operator	3	3	3	2	2	2	2	2
Operator	0	0	0	0	0	0	1	1
Office Assistant	0	0	0	0	0	1	1	2
Maintenance/ Collections	4	4	4	4	4	3	3	3
Assistant District Manager	0	0	0	0	0	0	0	1
Maintenance Trainee	0	0	0	0	0	0	1	2
Operator In Training	0	0	0	0	0	0	0	0
Total	10	10	10	10	10	9	11	13

Position	14-15	15-16	16-17	17-18	18-19	19-20	20-21	21-22	22-23
District Manager	1	1	1	1	1	1	1	1	1
Office Manager	1	1	1	1	1	1	1	1	1
Operations Superintendent	0	0	0	0	0	0	1	1	1
Maint/Coll Superintendent	0	0	0	0	0	0	1	1	1
Senior Operator	2	3	3	3	3	2	1	1	1
Operator	1	0	0	0	0	1	1	1	1
Senior Maint/Collections	2	2	2	2	2	2	2	2	1
Maintenance/ Collections	2	1	1	1	1	1	1	1	2
Inspector	1	1	1	1	1	1	0	0	1
Permits and Admin Tech	0	0	0	0	0	0	1	1	1
Operator In Training	0	0	0	0	0	0	0	1	2
Total	9	9	9	9	9	9	10	11	13

7 FY 2023-2024 Position Allocation

Position	Salary Range (1) Monthly		Full Time	Positions
	Step 1	Step 7		
<u>Administration</u>			22-23	23-24
District Manager (2)		\$19543.07	1	1
Office Manager	\$8526.58	\$11426.43	1	1
Permits and Administrative Tech	\$7014.84	\$9400.55	1	1
<u>Operations</u>				
Operations Superintendent	\$10364.11	\$13888.90	1	1
Senior Operator	\$8526.58	\$11426.43	1	1
Operator	\$7014.84	\$9400.55	1	2
Operator In Training	\$7014.84	\$9400.55	2	1
Maintenance and Collections				
Maint/Collections Superintendent	\$9870.58	\$13227.52	1	1
Senior Maint/Collections Tech	\$7733.66	\$10364.11	2	2
Maintenance/Collections Tech	\$6680.80	\$8952.91	2	2
(1) CPI is set at 5.6% for FY23-24(2) District Manager salary is an				
annual amount that is set by contract.				
*Engineering services are contracted				
out to consultants (HDR, NUTE Engineers, Larry Walker Associates,				
Carollo Engineers, etc.)				
Total			13	13

ORGANIZATION CHART



8 CAPITAL BUDGET

Total capital improvement program expenses for Fiscal Year 2023-2024 are estimated at \$3.34 million. The capital projects are split into several categories. Main Plant, Paradise Cove Plant, Collection System and DEBT service.

Capital Improvement Program income is estimated at \$2.2 million

8.1 CAPITAL IMPROVEMENT PROGRAM (CIP) INCOME

The District has three income sources for its Capital Improvement Program needs. Those sources are from Ad valorem (property taxes), Sewer Service Charges and Connection Fees.

It should be noted that only the Tiburon zone receives property taxes. The City of Belvedere kept the ad valorem taxes during the 2005 annexation thus the higher sewer service fees for the City of Belvedere rate payers.

Sewer Service charges are primarily used for operational costs – any remaining amount is used for capital improvements.

Ad Valorem (Property Taxes)

Property tax revenue for the Tiburon Zone is estimated at \$905,000 for FY 2023-2024. Property tax revenue represents 12% of the Districts total income. Excess (ERAF) Education Revenue Augmentation Funds are budgeted at \$350,000.

Connection Fees

New development or major remodels of existing structures represents 6% or Capital Improvement Program income. The majority of this income is from remodels as growth in the service area is limited.

Debt Financing

In 2012 the District issued revenue bonds of \$12 Million dollars for the Main Plant Rehabilitation Project. In March of 2020 the District took advantage of low interest rates and refinanced the remaining debt service from the Main Plant Rehabilitation Project \$7.9 million with the same maturity date of 2031 with an interest rate of 2.48%. The refinancing from 5% to 2.48% will save the District a cash flow savings of \$553,458.60 or approximately \$46,000 per year.

8.2 CAPITAL IMPROVEMENT PROGRAM EXPENSES

In the Districts continued efforts to protect public health and the receiving waters of the State of California, it continues to make capital investments to its two treatments plants and their corresponding collection and conveyance systems.

Tiburon Main WWTP Capital Expenses

The Tiburon Main treatment plant last went a major upgrade in 2012 which was completed in early 2014. The new equipment from that project is now nearing 10 years of age, although most of the equipment is still in great condition, some equipment is requiring replacement or rehabilitation. There were several items that did not receive a replacement or rehabilitation during that project, those include:

- Emergency Generator
- Dewatering Screw Press
- Odor Control System
- Auxiliary building and ground equipment like doors and hoists
- Majority of plant piping and valves
- Waste Gas Burner
- Dry Weather and Wet Weather Influent Pumps

FY 2023-2024 Projects are included below- detailed information on each project can be found in the CIP Information Sheets at the end of this report Appendix K. The projects' cost total is \$1,225,000.

- Secondary Clarifier Scum Removal Project
- Maintenance Shop Rehabilitation Project
- Main Plant Roll Up Door Replacement Project
- Main Plant Corrosion Protection Project
- Digester Rehabilitation Project

Paradise Cove WWTP Expenses

The Paradise Cove Treatment Plant was upgraded in 2010. Two package treatment plants were installed and were recently recoated in 2020 in order to prolong their life as they are exposed to the elements as they sit right next to the Bay exposed to the sea air. Being that it is a small treatment plant the equipment for this location is smaller and size and has fewer moving parts than its counterpart. Expenses for the treatment plant in fiscal year 2023-2024 are limited to an access road improvement project budgeted at \$100K and a pump replacement project budgeted at \$25K.

Collection System Capital Improvements

Collection System Capital Improvement Program needs for fiscal year are a combination of things. The projects total \$1,100,000. The list of projects is below. Detailed information on each project can be found in the CIP Information Sheets at the end of this report:

- CCTV Project
- Man-Hole Rehabilitation
- Pump and Valve Replacement
- TP Station #4 Wet well Rehabilitation Project
- Cove Road Belvedere Pump Station #1 Rehabilitation Project
- San Rafael Diverter Project

DEBT Service

The 2020 Refinanced Main Plant Rehabilitation Bond debt service for fiscal year 2023-2024 is \$760,412 Debt service payment information through maturity in 2031 can be found in Appendix I

9 RESERVE POLICY

The District utilizes 4 separate cash reserves pursuant to Resolution No. 2023-XX. The 4 cash reserves are as followed in order of funding priority they are generally described below for the entire district:

- Operating Reserve
- Capital Improvements Reserve
- CalPERS Retirement Reserve
- Disaster Recover Reserve

The Reserve Policy can be found in Appendix J.

Operating Reserve

The operating reserve is used to provide sufficient working capital to cover annual operating expenses and cash flow needs, should typical operating funds not be available during the fiscal year. The target balance for this reserve is set at \$2,500,000

Capital Improvement Reserve

The Capital Improvements reserve is used to provide adequate funding to

- A. To support both treatment plants' operation,
- B. To fund debt payments of financed capital projects,
- C. To finance capital projects as listed in the District's budgeted CIP plan and
- D. To reserve funds for future plant +/or systemic sewer line renovations

The target balance for this reserve is set at \$15,000,000

CalPERS Retirement Reserve

The CalPERS retirement reserve is used to provide sufficient annual funding of CalPERS potential losses, as described in the CalPERS' Annual Actuarial Valuation Reports under the Miscellaneous Plan's Share of Pool's Investments, Assets & Non-Assets. The target balance of this reserve is set at \$1,000,000

Disaster Recovery Reserve

The Disaster Recover Reserve is used to provide a level of emergency capital for disaster recovery efforts until long-term financing is established. The target balance for this reserve is set at \$1,000,000

10 APPENDIX

10.1 APPENDIX A CONSOLIDATED FY2021-2022 BUDGET

Sanitary District No. 5 of Marin County

		2022-2023	2022-2023		2023-2024		
Income		Budget	Actuals	*	Budget		% Diff.
	Property Taxes- Ad Valorem	981,933	1,347,971		1,206,814		23%
	Sewer Service Charge Revenue	4,976,505	5,304,429		5,542,909		11%
	Interest	100,000	219,583		100,000		0%
	Treatment & Collection Fees	200,000	454,427		400,000		100%
	Sewer Line Extension Fees	14,040	-		14,040		0%
	Other Income	100	-		100		0%
	Connection & Inpsection Permit Fees	20,000	28,931		32,500		63%
	SASM Expense Reimbursement	100,000	93,040		75,000		-25%
Total Budge	eted Income	6,392,578	7,448,381		7,371,363		15%
Expense							
	Operating Expenses	5,056,811	4,224,408		5,107,414	***	1%
	Capital Expenses	937,790	796,210		3,335,410		256%
Total Budge	eted Expenses	5,994,601	5,020,618		8,442,824		41%
Net Ordinar	v Income	397,977	2,427,763	_	-1,071,461		-369%
		301,011	_,;,;_c		1,011,101		00078
*	Actual numbers are based on estimates, as	of 3.10.2023					
***	Operating Expenses does not include CalPI	FRS Reserve Fu	inding for FY23	-24	1		

10.2 APPENDIX B OPERATING INCOME BUDGET FY2023-2024

	2022-2023	2022-2023	2023-2024	
	Operations	Actuals as of	Operations	
	Budget	6/13/2023	Budget	
Operating Income				
Sewer Service Charge - Ops	4,037,347	4,775,350	4,861,118	20.4%
Other User Fees	38,700	0	38,700	0.0%
Interest Earnings	100,000	219,583	100,000	0.0%
Connection & Inspection Permit Fees	20,000	28,931	32,500	62.5%
SASM Expense Reimbursement	100,000	93,040	75,000	-25.0%
Other Income	100	0	100	0.0%
Total Income	4,296,147	5,116,904	5,107,420	18.9%

10.3 APPENDIX C: OPERATING EXPENSE BUDGET FY2023-2024

	2022-2023 Operations Budget	2022-2023 Actuals as of 6/13/2023	2023-2024 Operations Budget	
Expense				
Administrative Expenses				
Advertising	2,000	475	2,000	0.0%
Audit & Accounting	40,000	35,195	40,000	0.0%
Consulting Fees	100,000	101,387	100,000	0.0%
Travel & Meetings	25,000	19,169	23,000	-8.0%
Continuing Education	10,000	8,584	10,000	0.0%
County Fees	16,590	15,969	16,590	0.0%
Directors Fees	9,000	3,200	9,000	0.0%
Dues & Subscriptions	31,000	33,419	33,000	6.1%
Elections	9,000	0	0	0.0%
Insurance PLP General Liability	58,000	39,171	60,000	3.4%
PLP (GL) Rating Ajustments				
PLP (GL) Dividends				
Insurance APIP (Real) Property	45,000	45,558	100,000	55.0%
Insurance Damage - Auto	8,000	4,298	10,000	20.0%
Legal	50,000	22,497	50,000	0.0%
Office Supplies	10,000	4,763	11,000	9.1%
Postage	1,200	2,872	1,300	7.7%
Pollution Prevention	5,000	4,261	5,500	9.1%
Miscellaneous Expense	0	0	0	
Total Administrative	419,790	340,818	471,390	10.9%

	2022-2023 Operations Budget	2022-2023 Actuals as of 6/13/2023	2023-2024 Operations Budget	
Ops & Maintenance Expenses				
Pumps & Lines Maintenance				
Pumps & Lines Maintenance	200,000	49,307	200,000	0.0%
Emergency Line Repairs	100,000	49,000	100,000	0.0%
Total Pumps & Lines Maintenance	300,000	98,307	300,000	0.0%
Main Plant Maintenance				
Plant Maintenance Supplies	80,000	68,199	80,000	0.0%
Plant Maint. Parts & Service	300,000	458,234	300,000	0.0%
Janitorial Supplies & Service	9,000	10,389	10,000	10.0%
Main Plant Chemicals	120,000	79,144	165,000	27.3%
Lab Supplies & Chemicals	21,000	19,338	25,000	16.0%
Electrical & Instrument	15,000	8,897	30,000	50.0%
Grounds Maintenance	5,000	5,077	8,000	37.5%
Main Plant Sludge Disposal	50,000	27,638	55,000	9.1%
Main Plant Outfall	0	0	0	0.0%
Total Main Plant Maintenance	600,000	676,916	673,000	10.8%
Paradise Cove Plant Maintenance				
Paradise Parts & Service	20,000	22,957	20,000	0.0%
Paradise Supplies & Chemicals	6,500	1,090	6,500	0.0%
Paradise Sludge Disposal	6,000	4,358	3,000	-100.0°
Total Paradise Cove Plant Maintenance	32,500	28,410	29,500	-10.2%
A.		_		
Monitoring	15,000	44.400	50.000	10.00
Main Plant Lab Monitoring	45,000	44,480	50,000	10.0%
Paradise Cove Monitoring	12,500	9,441	10,000	-25.09 #DIV/0
Dilution Study	0	0		
Main Plant Chronic Tox Screening Total Monitoring	57,500	53,921	15,000 75,000	0.0% 23.3 %
Permits/Fees	37,300	33,321	, 5,500	_0.0 /
Main Plant NPDES Renewal	40,000	5,445	0	-100.0
Permits/Fees - General	50.000	61.029	50.000	0.0%
Paradise Cove Permits/Fees	9.000	8,303	9.000	0.0%
Paradise Cove NPDES Renewal	3,000	0,505	9,000	0.0%
Total Permits/Fees	99,000	74,777	59,000	-67.8%
- 1 Maria da				
Truck Maintenance	45.55	10.05=	22.22	0= 00
Fuel	15,000	19,667	20,000	25.0%
Truck Maintenance	30,000	35,726	30,000	0.0%
Total Truck Maintenance	45,000	41,320	50,000	10.0%
Total Ops & Maintenance Expenses	1,134,000	973.650	1,186,500	4.4%

	2022-2023 Operations	2022-2023 Actuals as of	2023-2024 Operations	
	Budget	6/13/2023	Budget	
Salaries & Benefits				
Salaries	1,504,000	1,268,799	1,598,548	5.9%
Overtime	200,000	208,449	100,000	-100.0%
Standby Pay	80,000	78,423	80,000	0.0%
Employee Incentives	60,000	13,000	60,000	0.0%
Vacation Buyout	65,000	55,937	80,000	18.8%
Payroll Taxes	162,665	112,591	110,000	-47.9%
Deffered Comp Match	65,000	45,470	65,000	0.0%
Payroll fees	6,250	5,620	7,000	10.7%
Car Allowance	6,000	6,000	6,000	0.0%
PERS Retirement				
PERS Monthly Contributions	262,992	153,937	272,332	3.4%
PERS Replacement Benefit Fund (RLL)	350	0	0	0.0%
PERS UAL Payment	20,000	9,505	0	0.0%
SD5 Retirement Trust		0	0	0.0%
Total PERS Retirement	283,342	163,442	272,332	-4.0%
Employee Health, Dental, Vision, Life Ins., & LTDI	319,272	254,942	290,000	-10.1%
Retiree Health	91,592	88,052	80,144	-14.3%
CERBT/OPEB Current Employee Contribution	118,400	118,400	140,000	0.0%
Workers Comp Insurance	55,000	27,635	58,000	5.2%
Total Salaries & Benefits	3,016,521	2,446,760	2,947,024	-2.4%

	2022-2023 Operations Budget	2022-2023 Actuals as of 6/13/2023	2023-2024 Operations Budget	
Other Operating Expenses				
Data/Alarms/IT Support & Licensing	100,000	123,233	100,000	0.0%
Safety	60,000	93,433	60,000	0.0%
Personal Protection Equipment/Uniforms	15,000	13,424	15,000	0.0%
Telephone				
Main Plant Telephones	11,000	10,126	11,000	0.0%
Paradise Cove Telephones	500	2,820	500	0.0%
Pumps & Lines Telephones	7,000	2,588	7,000	0.0%
Total Telephone	18,500	15,530	18,500	0.0%
Utilities				
Water	8,000	9,215	9,000	11.1%
Main Plant Utilities	220,000	156,744	230,000	4.3%
Paradise Cove Utilities	20,000	18,968	22,000	9.1%
Pump Station Utilities	45,000	32,635	48,000	6.3%
Total Utilities	293,000	217,560	309,000	5.2%
Total Other Operating Expenses	486,500	463,180	502,500	3.2%
Total Operating Expense	5,056,811	4,224,408	5,107,414	1.0%

10.4 APPENDIX D: CAPITAL INCOME BUDGET FY2023-2024

	2022-2023 Capital Budget	2022-2023 Actuals as of 6/13/2023	2023-2024 Capital Budget	
Capital Income				
Ad Valorem Property Tax Income Only				
Property Tax Current Secured - Capital	825,000	908,891	905,000	9.7%
Prop Tax Current Unsecured	15,000	16,910	15,000	0.0%
Supplemental Assessment Current	12,000	30,901	20,000	66.7%
Supplemental Assessment Redm	0	678	0	0.0%
Supplemental Unsecured	300	955	1,000	233.3%
Prop Tax Prior Unsecured	500	1,110	500	0.0%
Excess ERAF (Educational Revenue Augmentation F	300,000	375,208	255,314	-14.9%
HOPTR	3,333	3,060	3,000	-10.0%
Other Tax (Unitary, RR, Misc.)	0	10,258	7,000	0.0%
Total Property Taxes	981,933	1,347,971	1,206,814	22.9%
Sewer Service Fees Capital	866,300	529,079	246,296	-71.6%
Connection Fees				
Collection	100,000	191,649	200,000	100.0%
Treatment	100,000	262,778	200,000	100.0%
Total Connection Fees	200,000	454,427	400,000	100.0%
Sewer Line Extension Fees	14,040	0	14,040	0.0%
Total Capital Income	2,062,273	2,331,477	1,867,150	-9.5%

10.5 APPENDIX E: CAPITAL EXPENSE BUDGET FY2023-2024

	2022-2023 Capital Budget	2022-2023 Actuals as of 6/13/2023	2023-2024 Capital Budget	
Capital Expenditures	Dauget	G/ 16/2020	Duaget	
Main Plant Equip Capital Expense				
92xx - Secondary Clarifier Scum Removal Project		0	300,000	#DIV/0!
92xx - Maintenance Shop Rehab		0	100,000	#DIV/0!
92xx MP Roll Up Door Project		0	75,000	#DIV/0!
9204.1 - M.P. Corrosion Protection Project		0	150,000	#DIV/0!
92xx Digester Rehabilitation Project		0	600,000	#DIV/0!
Total Main Plant Equip Capital Expense		0	1,225,000	#DIV/0!
Pumps & Lines Capital				
9227.8 - CCTV Project	0	0	250,000	0.0%
9305.2 - Tiburon Wet Wells Rehabilitation (TPS#4)	0	0	50,000	0.0%
9306.0 - PS Pump & Valve Replacement Program	50,000	47,760	100,000	100.0%
9309 - Cove Rd. BPS#1 - Rehab Project	0	0	600,000	#DIV/0!
9313.0 - Man Hole Rehabilitation	0	0	75,000	#DIV/0!
9314.0 - San Rafael Ave Diverter Project	0	0	25,000	#DIV/0!
Total Pumps & Lines Capital	o	47,760	1,100,000	#DIV/0!
Paradise Cove Capital				
9406.0 - P.C. Access Road Improvements	0	0	100,000	#DIV/0!
9407.1 - P.C. Pump Replacement	25,000	20,701	25,000	0.0%
Total Paradise Cove Capital	25,000	20,701	125,000	400.0%
Undesignated Capital				
Undesignated Cap - Main Plant	25,000	43,418	50,000	100.0%
Undesignated Cap - Paradise Cove Plant	10,000	0	25,000	150.0%
Undesignated Cap - P&L	50,000	0	50,000	0.0%
Total Undesignated Capital	85,000	43,418	125,000	47.1%
Debt Service				
Debt Service - MPR Bond REFI Principal	595,000	595,000	610,000	2.5%
Debt Service - MPR Bond REFI Interest	157,790	157,790	150,412	-4.7%
Total Debt Service	752,790	752,790	760,412	1.0%
Total Capital Expenditures	962,790	864,670	3,335,410	71.1%

10.6 APPENDIX F: SUMMARY OF CONTINUOUS 10 YEAR CAPITAL IMPROVEMENT PROGRAM

		MAIN P	LANT CAPIT	TAL IMPROV	EMENT PRO	GRAM					
M.P. Project Description	2023/2024	2024/2025	2025/2026	2026/2027	2027/2028	2028/2029	2029/2030	2030/2031	2031/2032	2032/2033	TOTAL
Secondary Clarifier Scum Collector Project	300,000										300,000
Dry Weather Influent Pump						50,000					50,000
Wet Weather Influent Pump				75,000							75,000
M.P. Boiler Replacement							75,000				75,000
Headworks Influent Screen Project						500,000					500,000
MP Electric Roll Up Door Install	75,000										75,000
MP Corosion Protection Project	150,000									150,000	300,000
(Utility) Truck Purchase				200,000				100,000		100,000	400,000
Dewatering RedundancyScrew Press					300,000						300,000
Aeration Basin Diffuser Upgrade									200,000		200,000
Emergency Generator Replacement						250,000					250,000
Maintenance Shop-Rehabilitation	100,000										100,000
MP Occupancy Project		750,000	750,000								1,500,000
Digester Roof Recoating and Cleaning	600,000							250,000			850,000
Landscaping Improvements Project		50,000									50,000
Odor Control System Rehabilitation							650,000				650,000
Headworks Valve and Check Valve Replacement											0
HVAC Replacement Project				200,000							200,000
Cl2 Flash Mixer			35,000			35,000				35,000	105,000
MPR Bond Refi	760,412	760,284	759,784	758,912	757,668	761,052	758,940	761,456	763,476		6,841,984
Undesignated Capital Projects	50,000	50,000	50,000	50,000	50,000	50,000	50,000	50,000	50,000	50,000	500,000
Treatment Plant Total	1,275,000	850,000	835,000	525,000	350,000	885,000	775,000	400,000	250,000	335,000	6,480,000

	F	PARADISE C	OVE PLANT	CAPITAL IM	PROVEMEN	T PROGRAM	1				
Paradise Cove Project Description	2023/2024	2024/2025	2025/2026	2026/2027	2027/2028	2028/2029	2029/2030	2030/2031	2031/2032	2032/2033	TOTAL
Paradise Sewer Line Rehab Project		200,000	100,000	100,000	100,000						500,000
Grit Removal Project							50,000				50,000
Plant Grating Replacement- Fiberglass					25,000						25,000
Building Rehabilitation			250,000								250,000
Blower Replacement		20,000					20,000				40,000
Cove Access Improvements	100,000										100,000
Pump Replacement Program		50,000				50,000				50,000	150,000
Paint Treatment Plant								150,000			150,000
Indesignated Capital Projects	25,000	25,000	25,000	25,000	25,000	25,000	25,000	25,000	25,000	25,000	250,000
Paradise Cove Total	125,000	295,000	375,000	125,000	150,000	75,000	95,000	175,000	25,000	75,000	1,515,000

		COLLECTIO	N SYSTEM (CAPITAL IMP	ROVEMENT	PROGRAM					
CS CIP Project Description	2023/2024	2024/2025	2025/2026	2026/2027	2027/2028	2028/2029	2029/2030	2030/2031	2031/2032	2032/2033	TOTAL
Sewer Line Rehabilitation Program		1,500,000	750,000	750,000	750,000	700,000	700,000	700,000	700,000	525,000	7,075,000
CCTV and I&I linvestigation Project	250,000									150,000	400,000
Pump and Valve Replacement Program	100,000	100,000	100,000	100,000	100,000	100,000	100,000	100,000	100,000	100,000	1,000,000
Force Main Rehabilation TPS #5-1303lf 8"											0
Man Hole Rehabilation	75,000	75,000	75,000	75,000	75,000	75,000	75,000	75,000	75,000	75,000	750,000
TPS #2 Wet Well & Force Main Rehabilitation											0
TPS #3 Wet Well & Force Main Rehabilitation											0
TPS#4 Wet Well & Force Main Rehabilitation	50,000										50,000
TPS #8: Wet Well & Force Main Rehabilitation											0
TPS #6 Wet Well & Force Main Rehabilitation					400,000						400,000
TPS #7 Wet Well & Force Main rehabilitation											0
TPS #9 Wet Well Force Main Rehabilitation		350,000									350,000
BPS #1 Electrical Improvement Project	600,000	600,000									1,200,000
BPS #2 Force Main&Wet Well Rehabilitation						500,000					500,000
BPS #3 Force Main& Wet Well Rehabilitation Proj							510,000				510,000
BPS #7: Wet Well Rehabilitation			420,000								420,000
BPS#5,#8,#12 Wet Well Rehabilitation Project											0
BPS #9,#10,#11 Wet Well Rehabilitation											0
BPS #13 Force Main Rehabiltation Project											0
BPS #14 Force Main Rehabiltation Project											0
Power Feed Improvement Project (BPS#9,#10,#11)											0
San Rafael Ave Diverter Line Install	25,000										25,000
Portable Pump Replacement			50,000							50,000	100,000
Undesignated Capital Projects	50,000	50,000	50,000	50,000	50,000	50,000	50,000	50,000	50,000	50,000	500,000
Collection System Total	1,150,000	2,675,000	1,445,000	975,000	1,375,000	1,425,000	1,435,000	925,000	925,000	950,000	13,280,000

	SUMMARY O	F CAPITA	L IMPRO	VEMENT I	PROGRAI	V					
Project Descriptions	2023/2024	2024/2025	2025/2026	2026/2027	2027/2028	2028/2029	2029/2030	2030/2031	2031/2032	2032/2033	TOTAL
Main Plant	1,275,000	850,000	835,000	525,000	350,000	885,000	775,000	400,000	250,000	335,000	6,480,000
Collection System	1,150,000	2,675,000	1,445,000	975,000	1,375,000	1,425,000	1,435,000	925,000	925,000	950,000	13,280,000
Paradise Cove Plant	125,000	295,000	375,000	125,000	150,000	75,000	95,000	175,000	25,000	75,000	1,515,000
MPR Debt Service + 2020 Refi	760,412	760,284	759,784	758,912	757,668	761,052	758,940	761,456	763,476	0	6,841,984
TOTAL	3,310,412	4,580,284	3,414,784	2,383,912	2,632,668	3,146,052	3,063,940	2,261,456	1,963,476	1,360,000	28,116,984

	MAIN PLANT CAPITAL IMPROVEMENT PROJECTS
Main Plant Project Name	DESCRIPTION
Screw Press 3W Filtering Unit	This Project consists of the installation of a self cleaning water filtering unit for use on our Plant Effluent-3W is used for fine spray system on the Screw Press and Vactor
Dry Weather Influent Pump	These funds will be used to purchase one new dry weather influent pump. This was not part of the MPR project.
Wet Weather Influent Pump	These funds will be used to purchase one new Wet Weather Influent Pump. These were not part of the MPR project.
Boiler Exhaust Piping Replacement	These funds will be used to install a new stainless steel exhause pipe for the Boiler Exhaust- Boiler was replaced 2 years ago and temporary galvanized piping was installed.
Headworks Grinder Replacement	These funds will be used to replace grinders that have a usefule life of 3-5 years. Grinders were not replaced during MPR Project only the cutting cartridges were replaced.
Headworks Explosion Proof Electric Hoist	These funds will be used to replace the original (1980) manual operated hoists with a new electrict hoist- improved safety and effeciency for staff maintenance
Chemical Feed Transfer Pump	These funds will be used to replace the Tuthill single speed chemical transfer pumps for the Hypochlorite and Bisulfite bulk storage tanks- variable speed pumps will be installed
Truck Purchase	These funds will be used to replace the Utility truck from the current fleet of vehicles. Oldest vehicle in fleet is a 2005
MP&Secondary Drain Replacement	These funds will be used to replace corroded iron drain pipes in the MP hallway and in front of the secondary clarifiers and aeration basins- critical plant drains
Aeration Basin Diffuser Upgrade	This project consists of replacing the current diffusers in the off line aeration basin with new style diaphram type diffusers like the online aeration basin
Emergency Generator Replacement	This project will consist of replacing the Main Plant Emergency Generator. These were not part of the MPR project.
Maint Shop/Replacement/Ops Control Room	Project will consist of replacing a 35+ y.o. corregated metal maintenance shop, not parpt of MPR Project. Consideration will be given to making building 2 stories for storage
Headworks Grinder Retrofit-Channel Monster	These funds will be used for the retrofit of the current grinders in place channel monster uses 1 grinder and a perforated screen to accomplish the work of 3 grinders.
Digester Roof Recoating and Cleaning	These funds will be used to drain the digester for maintenance and cleaning and the cover will be removed for recoating and repairs if needed- corrosive environment
Dry Weateher Primary Cover Replacement	These funds will be used to replace covers with flat removable covers for inspection and maintenance- current covers- fiber glass and heavy and require 3 staff to remove
Odor Control System Upgrade	These funds will be used to replace the current Odor Control system with a new one- This was not replaced during the MPR project.
Headworks Valve&Check Valve Replacement	These funds will be used to replace the Dry Weather Primary Vavles and Check Valves - Was not part of MPR project.
MP Valve and Piping Replacement	These fund will be used to replace valves and piping throughout the plant that were not part of the MPR project
CI2 Rapid Flash Mixer rehabilitation	These funds will be used to rehabilitate or replace the current rapid flash mixer - was not part of the MPR project
Emergency Outfall Rehabilitation	This project will consist of rehabilitating the abandoned effluent outfall pipe in order to have it available for use during emergency situations. Emergency Preparedeness
Undesignated Capital Projects	These funds will be used for unforseen projects, which may come up after the MPR project is complete.
MPR Bond-Refi	Main Plant Rehabilitation Completed in 2014 - Bond Payments to show true annual CIP projections.

	PARADISE COVE ZONE PUMPS & LINES CAPITAL IMPROVEMENT PROJECTS
Paradise Cove Project Name	DESCRIPTION
Influent Pump Replacement Program	There are 6 grinder-style pumps in service. Each has a usefule life of 7-10 years. This program is established to replace pumps as needed; not all at once
Package Plant Coating	Due to its close proximty to the bay, the metal package-plants require marine coatings every 7-10 years.
Paradise Sewer Line Replacement	This project consists of rehabilitating older gravity sewer lines inf the Paradise Cove service area to assist with I&I removal from the system
Blower Replacement	The current blowers were installed as part of the 2009 start-up of the upgraded plant. They have a useful life of 7-15 years. SD5 must begin to replace them soon.
Plant Grating Replacement	This project will consist of replacing the current grating with non-rusting fiberglass grating.
Grit Removal Project	This project will consist of evaluating the Paradise Cove Plant for possible grit removal systems in order to prolong the life of the pumps.
UV Disinfection	Possible installation of UV disinfection, which would eliminate the transportation of chemicals to the Paradise Cove plant.
Communications Upgrade Project	This project is to improve plant communications back to scada- ATT analog communications have become unreliable- looking at a cellular option.
Undesignated Capital Projects	These funds will be used for unforseen projects.

	TIBURON ZONE PUMPS & LINES CAPITAL IMPROVEMENT PROJECTS
Tiburon Zone Pumps & Line Project Name	DESCRIPTION
Sewer Line Rehabilitation Program	These fund will be used for the ongoing Board approved 10 year sewer rehabilitation program. 8,637 lf of pipe remain to be rehabbed/replaced
Pump Station Pump & Valve Replacement	The life expectancy for these pumps are 7-10 years. The District has a program to replace pumps over a period of time instead of replacing them all at once.
TPS#4 Wet Well Rehabilitation	These funds will be used to coat the enterior wet well and replace the access hatch with a new sealed hatch due to its location and potential for sea level rise
Force Main Rehabilitation TPS#2 -357lf-6"	These funds will be used to rehabilitate the 60+ year old force main that is currently in service
Force Main Rehabilitation TPS#3 -379lf-6"	These funds will be used to rehabilitate the 60+ year old force main that is currently in service
Force Main Rehabilitation TPS#5 -1303lf-8"	These funds will be used to rehabilitate the 60+ year old force main that is currently in service
Force Main Rehabilitation TPS#7 -903lf-6"	These funds will be used to rehabilitate the 60+ year old force main that is currently in service
Man Hole Rehabilitation	This project will consist of rehabilitating or replacing man holes in the Tiburon area that have have defeciencies due to hydrogen sulfide detoriation. Includes frame and covers
TPS#6 Wet Well Rehabilitation	This project will consist of rehabilitating the wet well at this site- options include well replacement or coating of interior well
TPS#2 Wet Well Rehabilitation	This project will consist of rehabilitating the wet well at this site- options include well replacement or coating of interior well
TPS#7 Wet Well Rehabilitation	This project will consist of rehabilitating the wet well at this site- options include well replacement or coating of interior well
TPS#2 Wet Well Rehabilitation	This project will consist of rehabilitating the wet well at this site- options include well replacement or coating of interior well
TPS#9 Wet Well Rehabilitation	This project will consist of rehabilitating the wet well at this site- options include well replacement or coating of interior well
Portable Pump Replacement	These funds will be used to replace the aged Paco pump which is nearing the end of its useful life- for large pump station pump arounds-contingency planning
Undesignated Capital Projects	These funds are for unforeseen problems within the collection system.

	BELVEDERE ZONE PUMPS & LINES CAPITAL IMPROVEMENT PROJECTS
Belvedere Zone Pumps & Line Project Name	DESCRIPTION
Sewer Line Rehabilitation Program	These funds will be used for the ongoing Board approved 10-year sewer rehabilitation program. 6,144 lf of pipe remain to be rehabbed/replaced.
Pump Station Pump & Valve Replacement	The life expectancy for these pumps are 7-10 years. The District has a program to replace pumps over a period of time instead of replacing them all at once.
BPS#1 Control Panel Replacement	These funds will be used to replace the 30+ year old control panel servicing this pump station
BPS#7 Wet Well Rehabilitation	This project will consist of rehabilitating the wet well at this site- options include well replacement or coating of interior well
BPS#1 Generator and Roof Replacement	These funds will be used to replace the 40+ year old generator and roof at this location- have reached the end of its usefull life
BPS#2 Force Main and Wet Well Rehab	These funds will be used to rehabilitate the force main and wet wells at this site.
BPS#9,10,11 Power Feed Improvement	Lagoon Rd. has 3 pump stations which pump sewage to one another. The stations have no permanent back-up power. This project will include power conduits and 1 generator for all 3 sites
BPS#3 Force Main & Wet Well Rehab	These funds will be used to rehabilitate the force main and wet wells at this site
BPS#9,10,11 FM & Wet Well Rehabilitation	These funds will be used to rehabilitate the force main and wet wells at these sites
BPS#5,8,12 FM & Wet Well Rehabilitation	These funds will be used to rehabilitate the force main and wet wells at these sites
San Rafael Ave. Diverter Project	This project will consist of evaluating current flows and collection system capacity at the intersection of Westshore and San Rafael Ave., feeding into TPS #3.
BPS#13 FM & Wet Well Rehabilitation	These funds will be used to rehabilitate the force main and wet wells at these sites
BPS#14 FM & Wet Well Rehabilitation	These funds will be used to rehabilitate the force main and wet wells at these sites
Manhole Rehabiliation Project	This Project will consist of rehabilitating or replacing man holes in the Tiburon area that have have defeciencies due to hydrogen sulfide detoriation. Includes frame and cover
Undesignated Capital Projects	These monies are for unforeseen problems within the collection system.

10.7 APPENDIX G: FIVE YEAR HISTORICAL BUDGET SUMMARY- DETAILED

	Jul '19 - Jun 20	Jul '20 - Jun	21 Jul '21 - Jun 22	Jul '22 - May 23
linary Income/Expense				
Income				
5000 · Property Taxes / AD VELOF	EM			
5001.2 · TEETER	825,2	73.51 869,0	67.25 909,206.1	2 908,891.4
5002 · UNSEC	15,4	90.09 16,2	76.23 16,343.2	9 16,910.4
5003 · PUNS / PRIOR UNSECURI	D 6	23.98 4	93.50 953.7	2 955.5
5004 · REDEMPTION / RDMPT	6	33.07 5	78.90 430.9	678.4
5006 · SPLU	6	96.75	32.41 659.7	7 1,110.6
5041 · SUPSEC	17,9	38.81 17,4	27.22 30,242.4	5 30,901.4
5043 · SECU	3	51.60	86.54 346.9	0.0
5046 · Excess ERAF	347,0	87.15 388,6	31.21 518,417.6	375,208.6
5280 · HOPTR	3,7	27.82 3,6	89.47 3,675.3	3,060.8
5483 · Other tax	6,7	7,1	21.40 8,648.5	10,258.4
Total 5000 · Property Taxes / AD \	YELOREM 1,218,5	42.34 1,303,7	04.13 1,488,924.7	1,347,975.8
5007 · Sewer Service Charge				
5007.1 · Sewer Service - Tibu	ron Ops 2,496,3	40.75 2,469,8	07.32 2,590,174.9	2,545,783.1
5007.2 · Sewer Service-Belv C	Ops 1,392,5	34.36 1,409,8	13.86 1,447,173.0	1,700,488.8
5007.3 · Sewer Service-Belv C	Sap 920,6	45.65 920,4	56.99 900,456.9	529,079.6
5007.4 · Other User Fees		0.00	0.00	0.0
5007.5 · Sewer Service - Tibu	ron Cap 227,0	06.83 118,7	0.0	0.0
Total 5007 · Sewer Service Charg	e 5,036,5	27.59 4,918,7	87.54 4,937,804.9	4,775,351.6
5201 · Interest				
5201.1 · Interest County of Ma	arin -6	35.04	36.53 119.9	6 18.1
5201.2 · Interest LAIF	281,2	84.30 78,0	26.33 55,998.0	8 219,583.5
Total 5201 · Interest	280,6	49.26 78,1	62.86 56,118.0	4 219,601.6
5900.10 · Paradise Sewer Line Ex	t. Fees 13,3	64.00 13,8	05.63 0.0	0 14,491.0
5900.3 · Connection Fees				
5900.30 · Connection Permit I	Fees 6,3	50.00 21,7	27.00 9,355.6	17,334.0
5900.31 · Collection	126,3	77.81 113,5	62.86 209,453.4	5 191,649.2
5900.34 · Treatment	121,9	30.19 155,4	44.14 274,451.0	8 262,778.8
Total 5900.3 · Connection Fees	254,6	58.00 290,7	34.00 493,260.1	5 471,762.0
5900.4 · Inspection Permit Fees	16,1	74.00 24,8	70.50 11,850.0	0 11,597.0
5900.5 · SASM Expense Reimb.	65,5	04.74 52,7	36.33 78,033.0	3 93,040.7
5900.9 · Other Income	1,6	50.00	0.00 0.0	0.0
Total Income	6,887,0	69.93 6,682,8	7,065,990.9	6,933,819.8
Gross Profit	6,887,0	69.93 6,682,8	00.99 7,065,990.9	8 6,933,819.8

Expense		Jul '19 - Jun 20	Jul '20 - Jun 21	Jul '21 - Jun 22	Jul '22 - May 23
6000 · Administr	ative Expenses				
6001 · Adver	tising	422.85	690.00	2,049.81	455.
6002 · Outre	ach & Newsletter	0.00	0.00	0.00	20
6008 · Audit	& Accounting	27,848.17	28,350.03	29,153.45	35,192
6017 · Consu	ılting Fees	138,030.88	363,035.34	78,368.33	101,387
6018 · Trave	& Meetings				
	6018.1 · Meetings & Travel	5,988.32	10,869.19	11,548.24	16,340
	6018.2 · Standby Mileage Expense	7,785.45	8,956.38	8,042.96	2,828
Total 6018 ·	Fravel & Meetings	13,773.77	19,825.57	19,591.20	19,169
6020 · Conti	nuing Education	6,417.44	4,844.33	4,752.61	8,584
6021 · Count	y Fees	15,950.36	16,570.52	16,241.34	15,969
6024 · Direct	or Fees	7,300.00	6,800.00	7,100.00	3,200
6025 · Dues	& Subscriptions	20,333.64	22,899.39	15,062.94	33,419
6026 · ⊟ectio	ons	0.00	250.00	0.00	250
6033 · Insura	ince				
	6033.1 · Insurance - SD5 Property	16,214.00	23,377.31	-12,374.00	45,558
	6033.2 · Insurance - SD5 Liability	27,154.50	43,337.00	98,409.21	39,17
	6033.3 · Insurance - SD5 Auto	1,227.00	3,730.00	7,567.96	4,298
Total 6033 ·	nsurance	44,595.50	70,444.31	93,603.17	89,027
6039 · Legal		33,527.90	32,843.50	43,806.65	22,497
6047 · Office	Supplies	4,043.84	9,933.87	12,439.28	4,760
6056 · Posta	ge	1,589.01	1,183.51	922.98	2,872
6059 · Pollut	on Prevention/Public Edu	2,429.92	5,018.19	-4,701.33	4,26
6065 · Misce	llaneous Expense	31.34	0.00	500.00	(
Total 6000 · Adm	inistrative Expenses	316,294.62	582,688.56	318,890.43	341,070

		Jul '19 - Jun 20	Jul '20 - Jun 21	Jul '21 - Jun 22	Jul '22 - May 23
7000 · Ops & Main	tenance Expenses				
7010 · Pumps	& Lines Maintenance				
	7011 · Pumps & Lines Maintenance	206,314.25	90,898.24	183,941.03	49,307.3
	7013 · Emergency Line Repair	33,294.64	31,032.57	58,170.55	49,000.0
Total 7010 · Pu	umps & Lines Maintenance	239,608.89	121,930.81	242,111.58	98,307.3
7020 · Main Pl	ant Maintenance				
	7021 · Plant Maintenance Supplies	19,431.85	22,543.00	43,483.65	68,199.5
	7022 · Plant Maint. Parts & Service	129,771.23	117,066.46	290,448.72	458,234.2
	7023 · Janitorial Supplies & Service	5,882.20	7,271.27	7,472.07	10,389.7
	7024 · Main Plant Chemicals	94,229.90	87,773.60	155,210.94	79,144.7
	7025 · Lab Supplies & Chemicals	24,979.73	13,305.04	20,612.01	19,338.5
	7027 · 日ectrical & Instrument	5,876.28	4,068.06	35,219.31	8,897.5
	7028 · Grounds Maintenance	7,890.20	6,732.87	7,711.89	5,077.4
	7029 · Main Plant Sludge Disposal	33,493.32	39,493.99	41,011.70	27,638.6
Total 7020 · M	ain Plant Maintenance	321,554.71	298,254.29	601,170.29	676,920.3
7040 · Paradis	e Cove Plant Maint				
	7041 · Paradise Parts & Service	8,994.83	15,719.61	5,064.04	22,975.4
	7042 · Paradise Supplies & Chemic	4,385.28	8,667.94	9,511.32	1,090.2
	7043 · Paradise Sludge Disposal	9,845.00	2,645.00	4,110.22	4,358.
Total 7040 · Pa	aradise Cove Plant Maint	23,225.11	27,032.55	18,685.58	28,423.7
7050 · Monitor	ring				
	7051 · Main Plant Lab Monitoring	45,510.27	48,524.85	54,264.53	44,480.2
	7052 · Paradise Cove Monitoring	14,983.40	13,634.15	13,196.20	9,441.6
Total 7050 · M	onitoring	60,493.67	62,159.00	67,460.73	53,921.8
7060 · Permits	s/Fees				
	7061 · Main Plant NPDES Renewal	7,760.50	3,817.00	852.50	5,443.2
	7062 · Permits/Fees - General	36,855.92	57,986.41	40,687.48	61,029.7
	7063 · Paradise Cove Permits/Fees	6,175.00	7,500.18	7,959.71	8,303.6
	7064 · Paradise Cove NPDES Renev	0.00	7,233.55	0.00	0.0
Total 7060 · Pe	ermits/Fees	50,791.42	76,537.14	49,499.69	74,776.0
7070 · Truck N	Naintenance				
	7071 · Fuel	14,932.08	9,577.13	16,430.73	19,667.
	7072 · Maintenance	5,581.19	22,507.06	11,057.74	35,726.0
Total 7070 · Tr	ruck Maintenance	20,513.27	32,084.19	27,488.47	55,393.9
1- /	Maintenance Expenses	716,187.07	617,997.98	1,006,416.34	987,743.9

	8000 · Salaries and Benefits Expenses	Jul '19 - Jun 20	Jul '20 - Jun 21	Jul '21 - Jun 22	Jul '22 - May 23
	8001 · Salaries	1,067,517.87	1,100,328.02	1,302,487.12	1,268,799.45
	8003 · Overtime	135,674.44	116,736.06	228,381.00	208,449.83
	8004 · Standby Pay	71,679.14	74,045.76	81,168.95	78,423.85
	8005 · Employee Incentives	19,500.00	27,000.00	61,460.04	13,000.00
	8006 · Vacation Buyout	27,281.72	31,307.66	43,667.05	55,937.64
	8013 · Payroll Taxes	98,101.49	94,060.54	110,232.29	112,591.8
	8015 · Payroll/Bank Fees	5,939.59	6,420.96	6,907.68	5,620.6
	8016 · Car Allowance	6,000.00	6,000.01	6,000.00	6,000.0
	8019 · PERS Retirement				
	8019.05 · PERS Retirement	153,127.59	180,910.32	130,812.61	153,937.3
	8019.06 · PERS Retirement - RBP	0.00	341.64	0.00	0.0
	8019.08 · PERS Retirement - CalPERS UAL	132,419.00	96,367.00	0.00	9,503.0
	Total 8019 · PERS Retirement	285,546.59	277,618.96	130,812.61	163,440.3
	8020 · Employee Health				
	8020.05 · Employee Health	190,901.75	190,208.15	196,904.15	254,952.3
	8021 · Employee Health Deductions	-2,991.36	-2,594.80	-2,357.16	-3,948.2
	Total 8020 · Employee Health	187,910.39	187,613.35	194,546.99	251,004.0
	8022 · Retiree Health				
	8022.05 · Reitree Health	95,745.21	57,662.98	111,790.82	88,052.9
	8022.10 · CERBT/OPEB Annual Arc Contribt	n 70,200.00	72,400.00	268,400.00	0.0
	Total 8022 · Retiree Health	165,945.21	130,062.98	380,190.82	88,052.9
	8023 · Workers Comp Insurance	30,735.94	39,318.00	63,959.30	27,636.9
	Total 8000 · Salaries and Benefits Expenses	2,101,832.38	2,090,512.30	2,609,813.85	2,278,957.5
	8500 · Other Operating Expenses				
	8510 · Data/Alarms/IT Supp & Licensing	83,779.99	101,162.02	87,004.50	123,233.4
	8515 · Safety	23,472.06	30,100.76	40,523.36	93,433.7
	8520 · Personal Protection/Safety Wear	8,216.49	6,793.26	7,856.42	13,424.7
	8530 · Telephone				
	8531 · Main Plant Telephones	9,707.08	8,994.53	7,230.24	10,126.1
	8532 · Paradise Cove Telephones	3,814.21	4,204.41	5,531.12	2,879.2
	8533 · Pumps & Lines Telephones	5,830.34	6,003.37	6,732.62	2,588.5
	Total 8530 · Telephone	19,351.63	19,202.31	19,493.98	15,593.9
	8540 Utilities				
	8541 · Water	7,744.56	8,706.35	9,384.49	9,215.7
	8542 · Main Plant Utilities	179,270.96	191,597.92	190,523.29	156,744.7
	8543 · Paradise Cove Utilities	14,842.64	19,004.22	23,031.26	18,968.8
	8544 · Pump Station Utilities	35,727.84	45,939.21	45,277.28	49,880.6
	Total 8540 · Utilities	237,586.00	265,247.70	268,216.32	234,810.0
	Total 8500 · Other Operating Expenses	372,406.17	422,506.05	423,094.58	480,495.9
т	otal Expense	3,506,720.24	3,713,704.89	4,358,215.20	4,088,268.4
	otal Experior	5,555,725.24	5,7 15,7 54.09	-7,000,210.20	4,000,200.40

10.8 APPENDIX H: FIVE (5) YEAR HISTORICAL - LAIF FUND SUMMARY

		SD5 LAIF BA	LANCE HISTORY			
	June 30, 2019	June 30, 2020	June 30, 2021	June 30, 2022	June 30, 2023	
LAIF						
Belvedere Ops	3,692,092.99	3,604,760.86	3,662,700.00	4,193,275.00	1,041,500.00	
Belvedere Ops Reserve	284,923.00	400,923.05	516,925.00	356,250.00	516,925.00	
Belvedere Capital & CIP Reserve	3,109,367.66	3,035,594.94	2,168,490.00	2,987,650.00	4,673,699.00	
Belvedere PERS Retirement Trust	152,530.00	254,615.00	356,250.00	356,250.00	356,250.00	
Belvedere Distaster Fund	356,250.00	356,250.00	356,250.00	356,250.00	356,250.00	
Total Belvedere	7,595,163.65	7,652,143.85	7,060,615.00	8,249,675.00	6,944,624.00	
Tiburon Operating	2,106,182.56	2,204,697.69	1,965,600.00	1,219,575.00	1,240,070.00	
Tibron Operating Reserve	414,430.00	548,730.00	683,930.00	683,930.00	483,930.00	
Tiburon Capital & CIP Reserve	3,583,834.92	3,865,887.47	3,512,350.00	4,910,475.00	4,977,060.00	
Tiburon PERS Retirement Trust	275,620.00	460,090.00	643,750.00	643,750.00	643,750.00	
Tiburon Distaster Fund	643,750.00	643,750.00	643,750.00	643,750.00	643,750.00	
Total Tiburon	7,023,817.48	7,723,155.16	7,449,380.00	8,101,480.00	7,988,560.00	
Total Local Agency Investment Fund	14,618,981.13	15,375,299.01	14,509,995.00	16,351,155.00	14,933,184.00	

10.9 APPENDIX I: DEBT SERVICE SUMMARY - 2020-2031

Mar 10, 2020 11:12 am Prepared by D.A. Davidson & Co.

BOND DEBT SERVICE

SANITARY DISTRICT No. 5 OF MARIN COUNTY

Taxable Advance Refunding all 2012 Revenue Bonds Private Placement - California Bank & Trust Lender Callable anytime with 30 day's written notice

FINAL PRICING

Dated Date 03/26/2020 Delivery Date 03/26/2020

10/01/2020 \$660,000 2.480% \$100,681.11 \$760,681.11 \$7,240,000	Bond Value
+ · · · · · · · · · · · · · · · · · · ·	
+ · · · · · · · · · · · · · · · · · · ·	\$7.240.000
	\$6.660.000
10/01/2022 \$595,000 2.480% \$165,168.00 \$760,168.00 \$6,065,000	\$6,065,000
10/01/2023 \$610,000 2.480% \$150,412.00 \$760,412.00 \$5,455,000	\$5,455,000
10/01/2024 \$625,000 2.480% \$135,284.00 \$760,284.00 \$4,830,000	\$4,830,000
10/01/2025 \$640,000 2.480% \$119,784.00 \$759,784.00 \$4,190,000	\$4,190,000
10/01/2026 \$655,000 2.480% \$103,912.00 \$758,912.00 \$3,535,000	\$3,535,000
10/01/2027 \$670,000 2.480% \$87,668.00 \$757,668.00 \$2,865,000	\$2,865,000
10/01/2028 \$690,000 2.480% \$71,052.00 \$761,052.00 \$2,175,000	\$2,175,000
10/01/2029 \$705,000 2.480% \$53,940.00 \$758,940.00 \$1,470,000	\$1,470,000
10/01/2030 \$725,000 2.480% \$36,456.00 \$761,456.00 \$745,000	\$745,000
<u>10/01/2031</u> \$745,000	

\$7,900,000

\$1,222,385.11

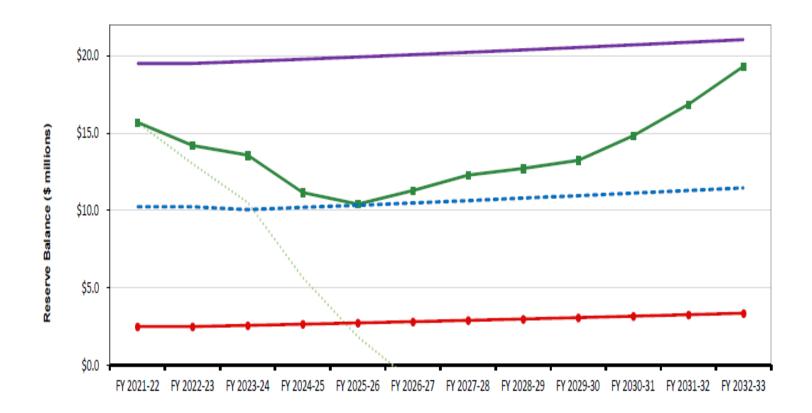
\$9,122,385.11

10.10 APPENDIX J: SD5 RESERVE POLICY- RESOLUTION NO 2023-XX

	OPERATING RESERVE*	CAPITAL IMPROVEMENTS RESERVE	CALPERS RETIREMENT RESERVE*	DISASTER RECOVERY RESERVE*		
FUNDING ORDER	#1	#2	#3	#4		
FUNDING PURPOSE	To provide sufficient working capital to cover annual operating expenses and cash flow needs, should typcial operating funds not be available during the fiscal year	To provide adequate funding A) to support both treatment plants' operation and conveyence systems, B) to fund debt payments of financed capital projects, C) to finance capital projects as listed in the District's budgeted CIP Plan, and D) to reserve funds for future plant +/or systemic sewer line renovations E) 2012 Main Plant Rehabilitation (MPR) Bond Service	To provide sufficient annual funding of CalPERS potential losses, as described in the CalPERS' Annual Actuarial Valuation Reports under the Miscellaneous Plan's Share of Pool's Investments, Assets & Non-Assets	To provide a level of emergency capital for disaster recovery efforts until long- term financing is established		
CURRENT BALANCE	\$1,000,855* Current Operating Reserve Fund \$1,000,855* Current Operating Fund	\$9,650,760 (Current Capital & Capital Reserve Balance)	\$1,000,000*	\$1,000,000*		
TARGET BALANCE	\$2,500,000***	\$2,500,000*** \$15,000,000***		\$1,000,000*		
PROPOSED ANNUAL FUNDING	(FY22-23 Sewer Service Fees: 4,917,280) 5% of Sewer Service Charges ≈ \$245,865**	TRD per Appum		\$1,000,000*		
FUNDING PROCESS	≈5% of revenues received for sewer service charges (based on annual flow rates) is to be funded each Fiscal Year, until target balance is achieved; no add'l funding required thereafter. If reserve subsequently dips below target balance, funding is to be reinstated.	Based on Capital needs per annum. Sewer service charges, property taxes and other capital-related funds received to be assessed annually and funded as cashflow permits, based on annual projects; any remaining funds will be reserved for long-term capital needs. (see Funding Purpose above, Items C &D)	3.5% of SD5's Pooled Plan Share of CalPERS Market Value Asset is to be funded each Fiscal Year, until target balance is achieved; no add'l funding required thereafter. If reserve subsequently dips below target balance, funding is to be reinstated.	To be funded one time only, from current Capital Reserve Account. No additional funding requred, once target balance is achieved. Finance Committee will evaluate the need to reinstate.		
AUTHORITY REQUIRED FOR FUNDING & WITHDRAWALS	District Manager is authorized to make withdrawals as necessary, to cover operating shortfalls, upon review by the Finance Comittee, as set forth in this Reserve policy. All other transfers to be presented for review by the Finance Committee and recommended prior to withdrawal. Board approval is required for atypical funding.	Manager is authorized to make withdrawals necessary, to cover operating shortfalls, upon review by the Finance Comittee, as set forth in this Reserve policy. The transfers to be presented for review by the Finance Committee and recommended prior to withdrawal. District Manager is authorized to make monthly withdrawals for debt payments and capital improvement projects underway, upon review by the Finance Comitee, as set forth in this Reserve policy. All other transfers to be presented for review by the Finance Committee and recommended prior to withdrawal.		All withdrawals and transfers to be presented for review by the Finance Comittee and recommended to the Board for approval.		

10.11 APPENDIX I INCOME VS EXPENSE PROJECTION GRAPH WITH RATE INCREASE

	Budgeted	Projected									
FY 2021-2	2 FY 2022-23	FY 2023-24	FY 2024-25	FY 2025-26	FY 2026-27	FY 2027-28	FY 2028-29	FY 2029-30	FY 2030-31	FY 2031-32	FY 2032-33
Increases (SD5 Combined)											
Annual revenue increase	0.0%	13.0%	10.0%	10.0%	10.0%	10.0%	3.0%	3.0%	3.0%	3.0%	3.0%
Cumulative increase	0.0%	13.0%	24.4%	36.8%	50.5%	65.5%	70.5%	75.6%	80.9%	86.3%	91.9%
Non Ad-Valorem Ra	te \$1,985	\$1,848	\$2,033	\$2,237	\$2,460	\$2,706	\$2,787	\$2,871	\$2,957	\$3,046	\$3,137
Ad-Valorem Ra	te \$1,034	\$1,358	\$1,534	\$1,728	\$1,942	\$2,179	\$2,250	\$2,324	\$2,400	\$2,479	\$2,560



June	2023
June	ZUZ 3

June 2023						July 2023							
Su	Мо	Tu	We	Th	Fr	Sa	Su	Мо	Tu	We	Th	Fr	S
				1	2	3							
4	5	6	7	8	9	10	2	3	4	5	6	7	
11	12	13	14	15	16	17	.9	10	11	12	13	14	1!
18	19	20	21	22	23	24	16	17	18	19	20	21	22
25	26	27	28	29	30		23	24	25	26	27	28	2
							30	21					

SUNDAY	MONDAY	TUESDAY	WEDNESDAY	THURSDAY	FRIDAY	SATURDAY
May 28	29	30	31	Jun 1	8:00am RIP: Tim O'Day	3
4	Jayne Mulloy!!! + PERS Retirement DUE Prep for CIP & Finance Meetings!	6	7	8 11:00am Canceled: Joint Agency BBQ (2001 1:00pm CalPERS Poll (Zoom) 4:00pm Ark Deadline @ High Noon today!	9	10
11	Timesheets: Part I, Act II	13 3:30 Personnel Meeting	4:30pm 2nd Wednesday ea/mo. @ 4:30 p.m.: SD5 Capital Improvement Projects (CIP) Meeting (https://us02web.zoo	4:30 p.m.: SD5 (Special) Finance Meeting CalPERS 457	16	17
18	19	20	21	5PM: Special Board Meeting	23	24
25	26 Timesheets: Part II, Act II	27	28	29	30 CalPERS 457	Jul 1

July 2023

July 2023						
Su	Мо	Tu	We	Th	Fr	Sa
2	3	4	5	6	7	1 8
9 16	10 17	11 18	12 19	13 20	14 21	15 22
23 30	24 31	25	26	27	28	29

SUNDAY	MONDAY	TUESDAY	WEDNESDAY	THURSDAY	FRIDAY	SATURDAY
Jun 25	26	27	28	29	30	Jul 1
2	3	4	5	6	7	8
	Prep for CIP & Finance		L MI III DEDC	Board of Directors \$	CACAA DUU	.: APR - JUN
	Meetings!		Jayne Mulloy!!! + PERS Retirement DUE		ZAZIVI BILI	: APR - JUN
9	10	11	12	13	14	15
Board of I	Directors \$		4:30pm 2nd Wednesday	4:30 p.m. Finance		CalPERS 457
	SASM BILL: Timesheets: Part I, Act II	APR - JUN		Meeting: 2nd 4:00pm Ark Deadline @		
	Timesheets. Fare i, Act ii			High Noon today!		
16	17	18	19	20	21	22
23	24	25	26	27	28	29
	Timesheets: Part II, Act II					
30	31	Aug 1	2	3	4	5
CalPERS 457						
	31	Aug 1	2	3	4	5