Catharine Benediktsson, President Tod Moody, Vice President Richard Snyder, Secretary

# NOTICE AND AGENDA Regular Board Meeting at Sanitary District No. 5 of Marin County Meeting Room 2001 Paradise Drive, Tiburon, CA 94920 Thursday, March 19, 2020

#### 5:00 P.M. REGULAR BOARD MEETING

#### **CORONOVIRUS (COVID-19) ADVISORY NOTICE**

The Marin County Public Health Department has advised that non-essential gatherings should be canceled, postponed, or done remotely.

This meeting is necessary so that the District can continue to conduct its business and is considered an essential gathering. The public may still attend the meeting in person. However, the District is asking members of the public to consider steps to prevent illness when deciding whether to attend this meeting. The District is asking members of the public to follow the <u>California Department of Health's Guidance on Mass Gatherings</u> when deciding whether to attend this meeting.

As always, the public may submit public comments in advance. Below is information on how to hear the meeting via conference call and how to send in public comments that will be part of the public record.

#### **How to Hear the Meeting:**

Call in number: 888-450-4996

Participant Code: 761236

#### **How to Submit Public Comments:**

Comments submitted by 3:00 p.m. prior to the commencement of the meeting will be presented to the District Board and included in the public record for the meeting. Comments can be submitted by email to RDohrmann@sani5.org.

#### **ROLL CALL**

**PUBLIC COMMENTS:** The public is invited to address the Board on items that do not appear on the agenda and that are within the subject matter jurisdiction of the Board. The Brown Act does not allow the Board to take action on any public comment. Please limit public comments to no more than three minutes.

#### **DIRECTORS' COMMENTS AND/OR AGENDA REQUESTS:**

#### **CONSENT CALENDAR:**

- 1. Approval of February 20, 2020 Regular Board Meeting Minutes, March 3, 2020 Special SD5 Board Meeting Minutes, and March 3, 2020 Special Tiburon-Belvedere Wastewater Financing Authority Board Meeting Minutes (Dohrmann)
- 2. Review and Receive all Electronic Fund Transfers (EFT) and Approve Warrants for February 14, 2020 through March 12, 2020; JP Morgan Chase Bank Check No. 7411 through Check No. 7463, all transactions totaling in the amount of \$503,633.17; and Review and Receive February 2020 Payroll, in the amount of \$100,129.19 (Dohrmann)
- 3. Receipt of Financial Reports for February 2020 (Dohrmann)

#### **MANAGEMENT REPORTS:**

4. District Management Summary Report (Rubio)

#### **NEW BUSINESS:**

- 5. <u>PUBLIC HEARING</u>: <u>First Reading</u>: Amendments to SD5 Ordinance No. 2014-02 re Sewer Lateral Inspection Program and Notification Requirements for Multiple Properties Sharing Same Lateral Sewer (Rubio) Action
- 6. Review & Discuss D/A Davidson's Final Pricing Report, Refunding 2012 Main Plant Rehabilitation (MPR) Revenue Bonds, Saving the District \$553,485 (Rubio)
- 7. Review & Approve Sanitary District No. 5 of Marin County Resolution No. 2020-03: Accepting Completion and Directing District Manager to File Notice of Completion for the 2019 Sewer Rehabilitation Project Tiburon & Belvedere (Rubio) Action
- 8. Discuss & Set Date for SD5 FY2020-2021 Budget Workshop Special Board Meeting (Rubio) Action

#### **UNFINISHED BUSINESS:**

#### **COMMITTEE REPORTS:**

- 9. Capital Improvement Program Committee (Carapiet/Moody)
- 10. Finance & Fiscal Oversight Committee (Carapiet/Snyder)
- 11. Governance Committee (Snyder/Moody)
- 12. Personnel Committee (Moody/Lasky)

| Board of Directors Agenda             |
|---------------------------------------|
| Regular Board Meeting, March 19, 2020 |
| Page 3                                |

#### **OTHER BUSINESS:**

**ENVIRONMENTAL:** 

#### **CORRESPONDENCE:**

#### **INFORMATIONAL ITEMS:**

- 13. Press Release Regarding Executed Memorandum of Understanding between Sanitary District No. 5 of Marin County and Lystek International Limited (Bio-Solids Management)
- 14. San Francisco Bay Conservation and Development Commission re BCDC Permit Application No. M201.21.00

#### **ADJOURNMENT**

The Board will be asked to adjourn the meeting to a Regular Board Meeting on April 16<sup>th</sup>, 2020, at 5:00 p.m. at the Main Plant of Sanitary District No. 5 of Marin County, located at 2001 Paradise Drive, Tiburon, California.

The Board of Directors may, at its discretion, consider agenda items out of the order in which they appear above.

Accessible public meetings: Upon request, the District will provide written agenda materials in appropriate alternate formats, or disability-related modification or accommodation, including auxiliary aids or services to enable individual with disabilities to participate in public meetings. Please submit written requests to the District at P.O. Box 227, Tiburon, CA 94920 or rdohrmann@sani5.org at least two days prior to the meeting.

#### Minutes of a Regular Board Meeting at Sanitary District No. 5 of Marin County Meeting Room 2001 Paradise Drive, Tiburon, CA 94920 Thursday, February 20, 2020

#### 5:00 P.M. REGULAR BOARD MEETING

CALL TO ORDER by President Catharine Benediktsson at 5:00 P.M.

ROLL CALL Directors present: Catharine Benediktsson, President

Richard Snyder, Secretary John Carapiet, Director Michael Lasky, Director

Directors not present: Tod Moody, Vice President

Staff present: Tony Rubio, District Manager

Robin Dohrmann, Office Manager

Others present: Jim Dunbar, Lystek International, Ltd.

Matt Goss, CalPERS

President Benediktsson moved to Item No. 4, under New Business, for consideration, as described on the agenda to this time (5:01 p.m.).

#### **NEW BUSINESS:**

4. Review & Approve the Memorandum of Understanding with Lystek International Limited and Sanitary District No. 5 of Marin County, Spanning Five Years from the Date of Execution, for the Disposal of Biosolids as Presented by James Dunbar, General Manager of Lystek Int'l, Ltd. (Rubio) – Action

Jim Dunbar verbally provided his personal background, as well as history, procedures, and goals for sustainable management of bio-solids at Lystek International, responding to questions from the Board.

Discussion to the Board. Item #4 tabled until March 3, 2020 Special Board Meeting.

5. Review & Discuss CalPERS' Pension Prefunding Options, as presented by Matt Goss, Outreach & Support Program Manager of CalPERS' Prefunding Programs (Rubio)

Matt Goss distributed a printed, visual packet, providing SD5's valuation history, as well as illuminating potential tools to participate in a new CalPERS pension contribution prefunding trust, and actively responded to questions from the Board.

Discussion by the Board only.

Minutes Regular Board Meeting, February 20, 2020 Page 2

President Benediktsson moved to Public Comments, for consideration, as described on the agenda to this time (6:22 p.m.).

**PUBLIC COMMENTS:** The public is invited to address the Board on items that do not appear on the agenda and that are within the subject matter jurisdiction of the Board. The Brown Act does not allow the Board to take action on any public comment. Please limit public comments to no more than three minutes.

There were no public comments at this time.

#### **DIRECTORS' COMMENTS AND/OR AGENDA REQUESTS:**

There were no Director's comments or agenda requests at this time.

#### **CONSENT CALENDAR:**

- 1. Approval of January 16, 2020 Regular Board Meeting Minutes and February 6, 2020 Special Board Meeting Minutes (Dohrmann)
- 2. Review and Receive all Electronic Fund Transfers (EFT) and Approve Warrants for January 10 through February 13, 2020; JP Morgan Chase Bank Check No. 7348 through Check No. 7410, all transactions totaling in the amount of \$169,61.69; and Review and Receive January 2020 Payroll, in the amount of \$114,297.16 (Dohrmann)
- 3. Receipt of Financial Reports for January 2020 (Dohrmann)

Discussion by the Board. Motion (Snyder/Carapiet) to approve Items No. 3 through No. 5 on the Consent Calendar. Passed (4-0-0-1).

President Benediktsson moved to Item No. 6, under New Business, for consideration, as described on the agenda to this time (6:23 p.m.).

#### **NEW BUSINESS:**

6. Review & Approve Amendments to SD5 Ordinance No. 2014-02 re Sewer Lateral Inspection Program and Notification Requirements for Multiple Properties Sharing Same Lateral Sewer (Rubio) – Action

Discussion by the Board. Motion (Snyder/Carapiet) to Approve Amendments to SD5 Ordinance No. 2014-02 (with the exception of a grammatical error found in Section 610), re Sewer Lateral Inspection Program and Notification Requirements for Multiple Properties Sharing Same Lateral Sewer. Passed (4-0-0-1).

7. Review and Select Nominee for CSDA Board of Directors Call for Nominations, Seat C (Dohrmann) - Action

Discussion by the Board. Motion (Snyder/Carapiet) to Nominate Tod Moody, Vice President of the SD5 Board, for CSDA's Bay Area Regions, Seat C. Passed (4-0-0-1).

#### **UNFINISHED BUSINESS:** None.

Minutes Regular Board Meeting, February 20, 2020 Page 3

#### **COMMITTEE REPORTS:**

- 8. Capital Improvement Program Committee (Carapiet/Moody) written action item log provided
- 9. Finance & Fiscal Oversight Committee (Carapiet/Snyder) please refer to Item #5

#### **COMMITTEE REPORTS (cont'd):**

- 10. Governance Committee (Snyder/Moody) None
- 11. Personnel Committee (Moody/Lasky) None

**OTHER BUSINESS:** None.

**ENVIRONMENTAL:** None.

**CORRESPONDENCE:** None.

#### **INFORMATIONAL ITEMS:**

12. County of Marin SB2557 Memo to All Marin County Taxing Agencies Email, from D Proctor, Sr. Accountant, County of Marin Department of Finance

#### **ADJOURNMENT**

The Board adjourned at 6:40 p.m.to a Special Board Meeting on March 3<sup>rd</sup>, 2020, at 10:00 a.m. at the Main Plant of Sanitary District No. 5 of Marin County, located at 2001 Paradise Drive, Tiburon, California.

Approved:

Attest:

Catharine Benediktsson

President, Board of Directors

Secretary, Board of Directors

# Minutes of a Special Board Meeting Tiburon / Belvedere Wastewater Financing Authority at Sanitary District No. 5 of Marin County Meeting Room 2001 Paradise Drive, Tiburon, CA 94920 Tuesday, March 3, 2020

#### 10:30 A.M. SPECIAL BOARD MEETING

**CALL TO ORDER** by President Catharine Benediktsson at 10:31 A.M.

ROLL CALL

Directors present:

Catharine Benediktsson, President

Tod Moody, Vice President Richard Snyder, Secretary John Carapiet, Director Michael Lasky, Director

Staff present:

Robin Dohrmann, Office Manager

Staff not present:

Tony Rubio, District Manager

Others present:

Benjamin Stock, Burke, Williams, Sorensen, LLP

Scott Furgeson, Jones Hall

Robert Pankratz, Wulff, Hansen & Co.

Mark Pressman, Wulff, Hansen & Co. (via telephone)

ہر

**PUBLIC COMMENTS:** The public is invited to address the Board on items that do not appear on the agenda and that are within the subject matter jurisdiction of the Board. The Brown Act does not allow the Board to take action on any public comment. Please limit public comments to no more than three minutes.

There were no public comments at this time.

#### **DIRECTORS' COMMENTS AND/OR AGENDA REQUESTS:**

 Secretary Snyder requested Staff to author a letter to non-compliant residents evading their legal and monetary obligation for the recent replacement of a shared lateral on Golden Gate Avenue, Blevedere

#### **NEW BUSINESS:**

1. Review and Adoption of Resolution No. 2020-01: Resolution of The Tiburon / Belvedere Wastewater Financing Authority, Approving, Authorizing and Directing Execution of Certain Refinancing Documents, Directing Certain Related Actions in Connection with Refinancing Certain Wastewater Improvements of Sanitary District No. 5 of Marin County – Action (Rubio)

Minutes
Tiburon / Belvedere Wastewater Authority Special Board Meeting, March 3, 2020
Page 2

Discussion by the Board. Subject to Negotiations, Motion (Snyder/Lasky) to Adopt Resolution No. 2020-01: Resolution of The Tiburon / Belvedere Wastewater Financing Authority, Approving, Authorizing and Directing Execution of Certain Refinancing Documents, Directing Certain Related Actions in Connection with Refinancing Certain Wastewater Improvements of Sanitary District No. 5 of Marin County. Passed unanimously.

#### **ADJOURNMENT**

The Tiburon/Belvedere Wastewater Financing Authority Board adjourned at 10:39 a.m. to a Regular Sanitary District No. 5 of Marin County Board Meeting, on March 19<sup>th</sup>, 2020, at 5:00 p.m., at the Main Plant of Sanitary District No. 5 of Marin County, located at 2001 Paradise Drive, Tiburon, California.

Approved:

Attest:

Catharine Benediktsson

President, Board of Directors

Richard Snyder

Secretary, Board of Directors

#### Minutes of a Special Board Meeting Sanitary District No. 5 of Marin County at Sanitary District No. 5 of Marin County Meeting Room 2001 Paradise Drive, Tiburon, CA 94920 Tuesday, March 3, 2020

#### 10:00 A.M. SPECIAL BOARD MEETING

**CALL TO ORDER** by President Catharine Benediktsson at 10:00 A.M.

ROLL CALL Directors present: Catharine Benediktsson, President

Tod Moody, Vice President Richard Snyder, Secretary John Carapiet, Director Michael Lasky, Director

Staff present: Robin Dohrmann, Office Manager

Staff not present: Tony Rubio, District Manager

Others present: Benjamin Stock, Burke, Williams, Sorensen, LLP

Scott Furgeson, Jones Hall

Robert Pankratz, Wulff, Hansen & Co.

Mark Pressman, Wulff, Hansen & Co. (via telephone)

**PUBLIC COMMENTS:** The public is invited to address the Board on items that do not appear on the agenda and that are within the subject matter jurisdiction of the Board. The Brown Act does not allow the Board to take action on any public comment. Please limit public comments to no more than three minutes.

There were no public comments at this time.

#### **DIRECTORS' COMMENTS AND/OR AGENDA REQUESTS:**

• Director Lasky requested an update regarding possible impacts on SD5 infrastructure with sea-level rise and coastal flooding

#### **NEW BUSINESS:**

1. Review, Discuss & Approve Proposed Debt Policy to Refinance 2012 Revenue Bonds, Subject to Subsequent Approval of the Refinancing Documents by the Board, Presented by Mark Pressman and Robert Pankratz, of Wulff, Hansen & Co. and Scott Ferguson, of Jones Hall – Action (Rubio)

Scott Furgeson (Jones Hall) and Rob Pankratz (Wulff, Hansen & Co.) advised approving a sound debt policy while refinancing the MPR Bond, as good business practice, responding to questions from the Board.

Minutes Special Board Meeting, March 3, 2020 Page 2

Discussion by the Board. Motion (Snyder/Lasky) to Approve Proposed Debt Policy to Refinance 2012 Revenue Bonds, Subject to Subsequent Approval of the Refinancing Documents. Passed unanimously.

2. Review & Adoption of Resolution No. 2020-02: Resolution of Sanitary District No. 5 of Marin County, Approving, Authorizing and Directing Execution of Certain Refinancing Documents and Directing Certain Related Actions in Connection with Refinancing Certain Wastewater Improvements to the District's Wastewater Enterprise – Action (Rubio)

Discussion by the Board. Subject to Negotiations, Motion (Snyder/Lasky) to Adopt Resolution No. 2020-02: Resolution of Sanitary District No. 5 of Marin County, Approving, Authorizing and Directing Execution of Certain Refinancing Documents and Directing Certain Related Actions in Connection with Refinancing Certain Wastewater Improvements to the District's Wastewater Enterprise. Passed unanimously.

3. Review & Approve the Memorandum of Understanding with Lystek International Limited and Sanitary District No. 5 of Marin County, for the Disposal of Bio Solids, Spanning Five Years from the Date of Execution – Action (Rubio)

Discussion by the Board. Motion (Snyder/Moody) to Approve the Memorandum of Understanding with Lystek International Limited and Sanitary District No. 5 of Marin County, for the Disposal of Bio Solids, Spanning Five Years from the Date of Execution. Passed (4-1-0-0)

#### **ADJOURNMENT**

The Board adjourned at 10:25 a.m.to a Special Board Meeting on March 3<sup>rd</sup>, 2020, at 10:30 a.m. at the Main Plant of Sanitary District No. 5 of Marin County, located at 2001 Paradise Drive, Tiburon, California.

Approved:

Attest:

Catharine Benediktsson

President, Board of Directors

Richard Snyder

Secretary, Board of Directors

#### Sanitary Distr. No.5 of Marin Co. Warrant List Summary

| Date                 | Num          | Name  | Memo  | Amount                  |
|----------------------|--------------|---|---|-------------------------|
| JP Morga             | n Chase -    | Primary 7399  |   |                         |
| 03/03/20             | EFT          | CalPERS   | EFT Health Premium, Mar 2020, Cust #4163206459  | -15,492.19              |
| 03/03/20             | EFT          | PERS  | EFT PERS Retirement, Feb 2020   | -15,974.27              |
| 02/20/20             | 7411         | Staples, Inc.   | Acct #60111000714, Office Supplies, Jan 2020  | -184.30                 |
| 02/20/20             | 7412         | Verizon Wireless  | Acct #0342125502-00001: iPhones, Feb - Mar 2020   | -309.91                 |
| 02/20/20             | 7413         | Driscoll, Stephen   | EE Incentive, February (#2) 2020  | -1,000.00               |
| 02/20/20             | 7414         | Driscoll, Stephen   | Reimb. for Con't Ed, Feb '19  | -173.55                 |
| 02/20/20             | 7415         | Triola, Joseph  | Reimb. for Standby Mi. thru Jan 2020  | -111.55                 |
| 02/20/20             | 7416         | Glosage Engineering, Inc.   | 2019 Sewer Rehab Project, Belv, Progress Pymnt #4, Jan 2020   | -341,288.03             |
| 03/09/20             | 7417         | Access Answering Service  | Acct #4080C, Answering Service, March 2020  | -60.00                  |
| 03/09/20             | 7418         | Alhambra  | Acct #547945611762129, Water, Jan - Feb 2020  | -126.34                 |
| 03/09/20             | 7419         | AT&T  | Acct #960732-76375559, Jan - Feb 2020   | -768.55                 |
| 03/09/20             | 7420         | Bank of New York Mellon Trust Company                                   | Acct#: TIB/BELV2012, MPR Bond Admin & Dissem Fee, Feb '20 - Feb '21 (A                                  | -1,000.00               |
| 03/09/20             | 7421         | Banshee Networks, Inc.  | Computer/IT Support, February 2020  | -1,143.75               |
| 03/09/20<br>03/09/20 | 7422<br>7423 | Brelje and Race Laboratories, Inc.<br>Burke, Williams & Sorensen, LLP   | M.P./P.C. Plant Samples, Feb 2020<br>Legal Advice, Jan 2020   | -1,371.00<br>-2.178.00  |
| 03/09/20             | 7423<br>7424 | California Motor Controls Corp.   | Belv P&L, Feb 2020  | -2,176.00<br>-11,925.61 |
| 03/09/20             | 7424         | •   | CSE Case# 20000002184580; Court Case# SFL 81271, June-Jul '19 (FY1                                      | -600.00                 |
| 03/12/20             | 7425         | California State Disbursement Unit Caltest Analytical Laboratory        | M.P./P.C. Lab Sampling, Jan - Feb 2020  | -7.108.10               |
| 03/09/20             | 7420         | Caltronics Business Systems, Inc.                                       | Acct #SD15, Multi-purpose Copier Contract, Feb 2020   | -1,106.10               |
| 03/09/20             | 7427         | Cintas Corporation #626   | Acct #326-00821, PPE/Safetywear + Service, 2.14.2020 - 3.6.2020   | -157.46                 |
| 03/12/20             | 7429         | Comcast Business  | Acct# 8155 30 011 0149465, Bus. Voice, Internet & Cable, Jan - Feb 2020                                 | -646.93                 |
| 03/12/20             | 7430         | CWEA  | C Bilsborough, Mar '2020 (AJE FY20-21)  | -125.00                 |
| 03/09/20             | 7431         | DKF Solutions Group, LLC  | My Safety Officer Monthly Subscription, March 2020  | -350.00                 |
| 03/09/20             | 7432         | Glosage Engineering, Inc.   | P&L, Tiburon, Feb 2020  | -1,470.00               |
| 03/09/20             | 7433         | Goodman Building Supply Co.   | Acct #20070, M.P. & P.C. Maint, Feb '20   | -458.98                 |
| 03/09/20             | 7434         | Harrington Industrial Plastics LLC                                      | Cust #:044227, M.P. Supplies, Feb 2020  | -341.25                 |
| 03/09/20             | 7435         | Home Depot Credit Services  | Acct #6035 3220 0516 4334, BPS P&L, M.P. Maint., Feb 2020   | -885.48                 |
| 03/09/20             | 7436         | Intnt'l Training & Rehab Technologies                                   | Training & Certification re Infrastructure Assessment, Mar 2020   | -950.00                 |
| 03/09/20             | 7437         | Jackson's Hardware, Inc.  | Acct #7601, Safetywear/PPE, Feb '2020   | -70.84                  |
| 03/09/20             | 7438         | JM Integration, LLC   | Flowmeter Calibrations, SD5-wide + SASM, Mar 2020   | -3.126.09               |
| 03/09/20             | 7439         | Larry Walker Associates, Inc.   | Tech Support for Dilution Credit Study w SASM (50/50), Feb 2020   | -8,586.81               |
| 03/09/20             | 7440         | Maltby Electric Supply Co., Inc.  | Cust No.15953, BPS P&L, Feb 2020  | -545.52                 |
| 03/09/20             | 7441         | Marin Municipal Water District  | Water, Dec 2019 - Feb 2020  | -1,423.11               |
| 03/09/20             | 7442         | MidAmerica Administrative & Retirement So                               | HRA Retiree Health Reimb. Admin Fees, 19Q4 (10.1.19 - 12.31.19)   | -225.00                 |
| 03/12/20             | 7443         | Mill Valley Refuse Service, Inc.  | Garbage Service + 1 yd rental + Sludge Transport, Feb - Mar 2020  | -2,034.60               |
| 03/09/20             | 7444         | Nute Engineering Corp.  | Consulting & Engr. Srvcs., Jan 2020   | -12,123.00              |
| 03/09/20             | 7445         | Pacific Gas & Electric  | Acct #2908031411-4, Utilities, Jan - Feb 2020   | -16,260.68              |
| 03/09/20             | 7446         | Roy's Sewer Service, Inc.   | P&L+ PC Sludge Removal, Jan 2020  | -1,745.00               |
| 03/09/20             | 7447         | Special District Risk Management Authorit                               | Member #7665, Life, Vision, DDS & LTD Ins., February 2020   | -2,971.72               |
| 03/09/20             | 7448         | Team Ghilotti, Inc.   | Job #1353, BPS#7 Emergency Repair, Jan 2020   | -24,250.00              |
| 03/09/20             | 7449         | TESCO Controls, Inc.  | Cust #TIBU, M.P. Parts & Srvc, Feb 2020   | -2,224.54               |
| 03/09/20             | 7450         | Town of Tiburon   | Fuel, Jan + Feb 2020  | -1,497.16               |
| 03/09/20             | 7451         | Transene Company Inc.   | Acct #400M14, M.P. Lab Supplies & Chemicals, Feb 2020   | -1,646.33               |
| 03/12/20             | 7452         | U.S. Bank   | Acct#:4246-0441-0158-3635, Jan - Feb 2020   | -1,945.87<br>7,074.00   |
| 03/09/20             | 7453         | Univar<br>USA BlueBook  | Cust ID #STDT001, Chemicals, March 2020   | -7,974.00<br>1,413.11   |
| 03/09/20<br>03/09/20 | 7454<br>7455 |   | Cust #933682, Safety & M.P. Supplies, Feb 2020  | -1,413.11<br>-1,793.54  |
| 03/09/20             | 7455<br>7456 | Waste Management of Redwood Landfill Water Components & Building Supply | Acct #507-000190-1507-2, Sludge Disposal, Feb 2020<br>Acct #454, P.C. Maint. parts & supplies, Feb 2020 | -1,793.54<br>-80.56     |
| 03/09/20             | 7456<br>7457 | Water Components & Building Supply Wintersun Chemical                   | M.P. Chemicals, Mar 2020  | -2,315.63               |
| 03/09/20             | 7458         | Water Environment Federation  | Member ID #17978425, Chad Bilsborough (AJE FY20-21)   | -332.00                 |
| 03/12/20             | 7459         | Cottrell. Rulon   | Reimb. for S/B Mileage, Jan - Feb 2020  | -466.90                 |
| 03/12/20             | 7460         | Bilsborough, Chad   | Mileage +Per Diem Travel Reimb., Mar 2020   | -533.93                 |
| 03/12/20             | 7461         | Driscoll, Stephen   | Reimb. for S/B Mileage, Jan - Feb 2020  | -326.83                 |
| 03/12/20             | 7462         | Rosser, John  | Reimb. for Safety Boots + EE Incentive, Feb 2020  | -1,179.17               |
| 03/12/20             | 7463         | Swett, Drake  | Reimb. for S/B Mileage, Jan 2020  | -148.35                 |
|                      |              | ase - Primary 7399  |   | -503,633.17             |
| TOTAL                |              | ,   |   | -503,633.17             |
|                      |              |   | ·   |                         |

| Date     | Num  | Name             | Memo  | Account   | Class   | Paid Amount  |
|----------|------|------------------|---|---|---|--|
| 03/03/20 | EFT  | CalPERS          | EFT Health Premium, Mar 2020, Cust #4163206459  | JP Morgan Chase - Primary 7399  |   |  |
|          |      |                  | Active Employee Health Premium - Mar 2020 Active Employee Health Premium - Mar 2020 Active Employee Health Premium - Mar 2020 Retiree Health Premium - Mar 2020 Retiree Health Premium - Mar 2020 Retiree Health Premium - Mar 2020 Active Employee Health Premium - Mar 2020 - Admin Fee Active Employee Health Premium - Mar 2020 - Admin Fee Active Employee Health Premium - Mar 2020 - Admin Fee Retiree Health Premium - Mar 2020 - Admin Fee Retiree Health Premium - Mar 2020 - Admin Fee Retiree Health Premium - Mar 2020 - Admin Fee | 8020.05 · Employee Health 8020.05 · Employee Health 8020.05 · Employee Health 8022.05 · Reitree Health 8022.05 · Reitree Health 8022.05 · Reitree Health 8020.05 · Employee Health 8020.05 · Employee Health 8020.05 · Employee Health 8020.05 · Employee Health 8022.05 · Reitree Health 8022.05 · Reitree Health 8022.05 · Reitree Health | Belvedere Tiburon:Paradise Cove Tiburon Belvedere Tiburon:Paradise Cove Tiburon Belvedere Tiburon:Paradise Cove Tiburon Belvedere Tiburon Belvedere Tiburon:Paradise Cove Tiburon:Paradise Cove Tiburon:Paradise Cove | -5,250.62<br>-353.36<br>-8,997.31<br>-299.91<br>-20.18<br>-513.91<br>-14.18<br>-0.95<br>-24.29<br>-6.29<br>-0.42<br>-10.77 |
| TOTAL    |      |                  |   |   |   | -15,492.19   |
| 03/03/20 | EFT  | PERS             | EFT PERS Retirement, Feb 2020   | JP Morgan Chase - Primary 7399  |   |  |
|          |      |                  | Retirement Feb 2020 (Classic 1600 Rate): ER @ 13.182 %; EE @ 3.0% Retirement Feb 2020 (Classic 1600 Rate) Retirement Feb 2020 (Classic 1600 Rate) Retirement Feb 2020 (PEPRA Rates: ER @ 6.985%; EE @ 6.75% Retirement Feb 2020 (PEPRA Rate) Retirement Feb 2020 (PEPRA Rate)   | 8019.05 · PERS Retirement<br>8019.05 · PERS Retirement  | Belvedere<br>Tiburon:Paradise Cove<br>Tiburon<br>Belvedere<br>Tiburon:Paradise Cove<br>Tiburon  | -4,250.45<br>-286.04<br>-7,283.44<br>-1,493.90<br>-100.54<br>-2,559.90   |
| TOTAL    |      |                  |   |   |   | -15,974.27   |
| 02/20/20 | 7411 | Staples, Inc.    | Acct #60111000714, Office Supplies, Jan 2020  | JP Morgan Chase - Primary 7399  |   |  |
|          |      |                  | Inv #70179, Office Supplies, 2.4.2020 Inv #70179, Office Supplies, 2.4.2020 Inv #70179, Office Supplies, 2.4.2020 Inv #2435875411, Mtg. Supplies, 2.4.2020 Inv #2435875411, Mtg. Supplies, 2.4.2020 Inv #2435875411, Mtg. Supplies, 2.4.2020 Inv #70179, 2019 W-2 & 1099 Forms, 1.16.2020 Inv #70179, 2019 W-2 & 1099 Forms, 1.16.2020 Inv #70179, 2019 W-2 & 1099 Forms, 1.16.2020   | 6047 · Office Supplies<br>6047 · Office Supplies<br>6047 · Office Supplies<br>6018.1 · Meetings & Travel<br>6018.1 · Meetings & Travel<br>6018.1 · Meetings & Travel<br>6008 · Audit & Accounting<br>6008 · Audit & Accounting<br>6008 · Audit & Accounting   | Belvedere Tiburon:Paradise Cove Tiburon Belvedere Tiburon:Paradise Cove Tiburon Belvedere Tiburon:Paradise Cove Tiburon:Paradise  | -43.14<br>-2.90<br>-73.93<br>-13.61<br>-0.92<br>-23.31<br>-9.53<br>-0.64<br>-16.32   |
| TOTAL    |      |                  |   |   |   | -184.30  |
| 02/20/20 | 7412 | Verizon Wireless | Acct #0342125502-00001: iPhones, Feb - Mar 2020   | JP Morgan Chase - Primary 7399  |   |  |
| TOTAL    |      |                  | Inv #9847908211: Monthly Charges (\$292.40) - 2.9.2020 - 3.8.2020 Inv #9847908211: Monthly Charges (\$292.40) - 2.9.2020 - 3.8.2020 Inv #9847908211: Monthly Charges (\$292.40) - 2.9.2020 - 3.8.2020 Inv #9847908211: Taxes, Gov't Surcharges & Fees   | 8531 · Main Plant Telephones<br>8532 · Paradise Cove Telephones<br>8531 · Main Plant Telephones<br>8531 · Main Plant Telephones<br>8532 · Paradise Cove Telephones<br>8531 · Main Plant Telephones  | Belvedere<br>Tiburon:Paradise Cove<br>Tiburon<br>Belvedere<br>Tiburon:Paradise Cove<br>Tiburon  | -105.15<br>-7.08<br>-180.17<br>-6.30<br>-0.42<br>-10.79  |

| Date     | Num  | Name                      | Memo   | Account  | Class  | Paid Amount   |
|----------|------|---------------------------|--|--|--|---|
| 02/20/20 | 7413 | Driscoll, Stephen         | EE Incentive, February (#2) 2020   | JP Morgan Chase - Primary 7399   |  |   |
|          |      |                           | Employee Incentive/Con't Ed Stipend: Completion of CSU WW Ops & Maint C Employee Incentive/Con't Ed Stipend: Completion of CSU WW Ops & Maint C Employee Incentive/Con't Ed Stipend: Completion of CSU WW Ops & Maint C  | 8005 · Employee Incentives<br>8005 · Employee Incentives<br>8005 · Employee Incentives   | Belvedere<br>Tiburon:Paradise Cove<br>Tiburon                        | -359.60<br>-24.20<br>-616.20  |
| TOTAL    |      |                           |  |  |  | -1,000.00   |
| 02/20/20 | 7414 | Driscoll, Stephen         | Reimb. for Con't Ed, Feb '19   | JP Morgan Chase - Primary 7399   |  |   |
|          |      |                           | Reimb. for Exam Enrollment @ CSU re Ops & Maint re WW Collxn Systems, 1 Reimb. for Exam Enrollment @ CSU re Ops & Maint re WW Collxn Systems, 1 Reimb. for Exam Enrollment @ CSU re Ops & Maint re WW Collxn Systems, 1  | 6020 · Continuing Education<br>6020 · Continuing Education<br>6020 · Continuing Education  | Belvedere<br>Tiburon:Paradise Cove<br>Tiburon                        | -62.41<br>-4.20<br>-106.94  |
| TOTAL    |      |                           |  |  |  | -173.55   |
| 02/20/20 | 7415 | Triola, Joseph            | Reimb. for Standby Mi. thru Jan 2020   | JP Morgan Chase - Primary 7399   |  |   |
|          |      |                           | M.P. Standby + Belvedere P&L, through 1.26.2020<br>M.P. Standby + Tiburon P&L, through 1.26.2020   | 6018.2 · Standby Mileage Expense Reimb<br>6018.2 · Standby Mileage Expense Reimb   | Belvedere<br>Tiburon   | -55.78<br>-55.77  |
| TOTAL    |      |                           |  |  |  | -111.55   |
| 02/20/20 | 7416 | Glosage Engineering, Inc. | 2019 Sewer Rehab Project, Belv, Progress Pymnt #4, Jan 2020  | JP Morgan Chase - Primary 7399   |  |   |
|          |      |                           | SD5 2019 Sewer Rehab Project, Progress Payment #4: Change Orders #1 - # 5% Balancing Retention re Progress Payments #1-#3 - Belvedere, thru 2.7.2020 5% Balancing Retention re Progress Payments #4 - Belvedere, thru 2.7.2020 ( SD5 2019 Sewer Rehab Project, Progress Payment #4: Changes #1 - 14 - Tib 5% Balancing Retention re Progress Payments #1-#3 - Tiburon, thru 2.7.2020 5% Balancing Retention re Progress Payments #4 - Tiburon, thru 2.7.2020 (38 | 9304 · Belvedere Sewer Line Rehab Prog<br>Retainage Payable<br>Retainage Payable<br>9301 · Tiburon Sewer Line Rehab Prog<br>Retainage Payable<br>Retainage Payable | Belvedere<br>Belvedere<br>Belvedere<br>Tiburon<br>Tiburon<br>Tiburon | -216,788.39<br>-43,739.79<br>9,275.79<br>-82,430.61<br>-13,290.19<br>5,685.16 |
| TOTAL    |      |                           |  |  |  | -341,288.03   |
| 03/09/20 | 7417 | Access Answering Service  | Acct #4080C, Answering Service, March 2020   | JP Morgan Chase - Primary 7399   |  |   |
|          |      |                           | Inv #22020, Answering Service, March 2020 - SSO & Alarm Notifications Inv #22020, Answering Service, March 2020 - SSO & Alarm Notifications Inv #22020, Answering Service, March 2020 - SSO & Alarm Notifications  | 8510 · Data/Alarms/IT Supp & Licensing<br>8510 · Data/Alarms/IT Supp & Licensing<br>8510 · Data/Alarms/IT Supp & Licensing   | Belvedere<br>Tiburon:Paradise Cove<br>Tiburon                        | -21.58<br>-1.45<br>-36.97   |
| TOTAL    |      |                           |  |  |  | -60.00  |
| 03/09/20 | 7418 | Alhambra                  | Acct #547945611762129, Water, Jan - Feb 2020   | JP Morgan Chase - Primary 7399   |  |   |
|          |      |                           | Inv #12012314 020720 Water, 1.9.19 - 2.5.2020<br>Inv #12012314 020720 Water, 1.9.19 - 2.5.2020<br>Inv #12012314 020720 Water, 1.9.19 - 2.5.2020  | 7023 · Janitorial Supplies & Service<br>7042 · Paradise Supplies & Chemicals<br>7023 · Janitorial Supplies & Service   | Belvedere<br>Tiburon:Paradise Cove<br>Tiburon                        | -45.43<br>-3.06<br>-77.85   |
| TOTAL    |      |                           |  |  |  | -126.34   |

| Date     | Num  | Name                               | Memo  | Account  | Class   | Paid Amount  |
|----------|------|------------------------------------|---|--|---|--|
| 03/09/20 | 7419 | AT&T                               | Acct #960732-76375559, Jan - Feb 2020   | JP Morgan Chase - Primary 7399   |   |  |
|          |      |                                    | PC Plant Telephones, 1.28.20 - 2.27.2020<br>PC Pumps & Lines Telephones, 1.28.20 - 2.27.2020<br>Tib Pumps & Lines Telephones, 1.28.20 - 2.27.2020   | 8532 · Paradise Cove Telephones<br>8533 · Pumps & Lines Telephones<br>8533 · Pumps & Lines Telephones                    | Tiburon:Paradise Cove<br>Tiburon:Paradise Cove<br>Tiburon   | -289.75<br>-173.48<br>-305.32  |
| TOTAL    |      |                                    |   |  |   | -768.55  |
| 03/09/20 | 7420 | Bank of New York Mellon Trust Co   | Acct#: TIB/BELV2012, MPR Bond Admin & Dissem Fee, Feb '20 - Feb '21 (   | JP Morgan Chase - Primary 7399   |   |  |
|          |      |                                    | Inv #: 252-2005067, MPR Rev Bond - Administration & Dissemination Agent F Inv #: 252-2005067, MPR Rev Bond - Administration & Dissemination Agent F Inv #: 252-2005067, MPR Rev Bond - Administration & Dissemination Agent F Inv #: 252-2005067, MPR Rev Bond - Administration & Dissemination Agent F | 6025 · Dues & Subscriptions<br>6025 · Dues & Subscriptions<br>6025 · Dues & Subscriptions<br>6025 · Dues & Subscriptions | Belvedere<br>Tiburon<br>Belvedere<br>Tiburon  | -132.08<br>-242.92<br>-220.13<br>-404.87                                 |
| TOTAL    |      |                                    |   |  |   | -1,000.00  |
| 03/09/20 | 7421 | Banshee Networks, Inc.             | Computer/IT Support, February 2020  | JP Morgan Chase - Primary 7399   |   |  |
|          |      |                                    | Inv #14233, Monthly System back-ups, Maint. & Troubleshoooting, February 20 Inv #14233, Monthly System back-ups, Maint. & Troubleshoooting, February 20 Inv #14233, Monthly System back-ups, Maint. & Troubleshoooting, February 20   | 8510 · Data/Alarms/IT Supp & Licensing   | Belvedere<br>Tiburon:Paradise Cove<br>Tiburon   | -411.29<br>-27.68<br>-704.78   |
| TOTAL    |      |                                    |   |  |   | -1,143.75  |
| 03/09/20 | 7422 | Brelje and Race Laboratories, Inc. | M.P./P.C. Plant Samples, Feb 2020   | JP Morgan Chase - Primary 7399   |   |  |
|          |      |                                    | Inv #125720, M.P. Samples for Feb 2020<br>Inv #125720, P.C. Samples for Feb 2020<br>Inv #125720, M.P. Samples for Feb 2020  | 7051 · Main Plant Lab Monitoring<br>7052 · Paradise Cove Monitoring<br>7051 · Main Plant Lab Monitoring                  | Belvedere<br>Tiburon:Paradise Cove<br>Tiburon   | -492.32<br>-35.00<br>-843.68   |
| TOTAL    |      |                                    |   |  |   | -1,371.00  |
| 03/09/20 | 7423 | Burke, Williams & Sorensen, LLP    | Legal Advice, Jan 2020  | JP Morgan Chase - Primary 7399   |   |  |
|          |      |                                    | Inv #251398, BPS7, Jan 2020<br>Inv #251398, MPRRefi, Dec '19<br>Inv #251398, MPRRefi, Dec '19<br>Inv #251398, MPRRefi, Dec '19<br>Inv #251398, O201402, Jan '19<br>Inv #251398, O201402, Jan '19<br>Inv #251398, O201402, Jan '19   | 6039 · Legal<br>6039 · Legal<br>6039 · Legal<br>6039 · Legal<br>6039 · Legal<br>6039 · Legal<br>6039 · Legal             | Belvedere<br>Belvedere<br>Tiburon:Paradise Cove<br>Tiburon<br>Belvedere<br>Tiburon:Paradise Cove<br>Tiburon | -1,138.50<br>-113.27<br>-7.62<br>-194.10<br>-260.53<br>-17.53<br>-446.45 |
| TOTAL    |      |                                    |   |  |   | -2,178.00  |
| 03/09/20 | 7424 | California Motor Controls Corp.    | Belv P&L, Feb 2020  | JP Morgan Chase - Primary 7399   |   |  |
|          |      |                                    | Inv #I20-9911 - Damages at BPS#7  | 7011 · Pumps & Lines Maintenance   | Belvedere   | -11,925.61   |
| TOTAL    |      |                                    |   |  |   | -11,925.61   |

|      |                                    |  |  | ·   | Paid Amount  |
|------|------------------------------------|--|--|---|--|
| 7425 | California State Disbursement Unit | CSE Case# 200000002184580; Court Case# SFL 81271, June-Jul '19 (FY1  | JP Morgan Chase - Primary 7399   |   |  |
|      |                                    | CSE Case# 200000002184580  | 8012 · Wage Garnishments   | Tiburon   | -600.00  |
|      |                                    |  |  |   | -600.00  |
| 7426 | Caltest Analytical Laboratory      | M.P./P.C. Lab Sampling, Jan - Feb 2020   | JP Morgan Chase - Primary 7399   |   |  |
|      |                                    | Inv #6293, #7388, #7828, #7801, #7668, #8030, #8013, #8283, , M.P. Testing, Inv #7803, #7387, #7634, #8029, #7353, P.C. Testing, 1.14.20, 2.4.20, 2.11.20 Inv #6293, #7388, #7828, #7801, #7668, #8030, #8013, #8283, , M.P. Testing,  | 7051 · Main Plant Lab Monitoring<br>7052 · Paradise Cove Monitoring<br>7051 · Main Plant Lab Monitoring  | Belvedere<br>Tiburon:Paradise Cove<br>Tiburon   | -1,323.41<br>-3,516.75<br>-2,267.94  |
|      |                                    |  |  |   | -7,108.10  |
| 7427 | Caltronics Business Systems, Inc.  | Acct #SD15, Multi-purpose Copier Contract, Feb 2020  | JP Morgan Chase - Primary 7399   |   |  |
|      |                                    | Inv #2990065, Konica Multi-purpose copier contract, 2.2.2020 - 3.1.2020 Inv #2990065, Konica Multi-purpose copier contract, 2.2.2020 - 3.1.2020 Inv #2990065, Konica Multi-purpose copier contract, 2.2.2020 - 3.1.2020  | 6047 · Office Supplies<br>6047 · Office Supplies<br>6047 · Office Supplies   | Belvedere<br>Tiburon:Paradise Cove<br>Tiburon   | -69.27<br>-4.66<br>-118.70   |
|      |                                    |  |  |   | -192.63  |
| 7428 | Cintas Corporation #626            | Acct #626-00821, PPE/Safetywear + Service, 2.14.2020 - 3.6.2020  | JP Morgan Chase - Primary 7399   |   |  |
|      |                                    | Inv#1142, #2987, #9312, #4644, PPE/Safetywear, 2.14.2020, 2.21.2020, 2.28<br>Inv#1142, #2987, #9312, #4644, PPE/Safetywear, 2.14.2020, 2.21.2020, 2.28<br>Inv#1142, #2987, #9312, #4644, PPE/Safetywear, 2.14.2020, 2.21.2020, 2.28  | 8520 · Personal Protection/Safety Wear<br>8520 · Personal Protection/Safety Wear<br>8520 · Personal Protection/Safety Wear   | Belvedere<br>Tiburon:Paradise Cove<br>Tiburon   | -56.62<br>-3.81<br>-97.03  |
|      |                                    |  |  |   | -157.46  |
| 7429 | Comcast Business                   | Acct# 8155 30 011 0149465, Bus. Voice, Internet & Cable, Jan - Feb 2020  | JP Morgan Chase - Primary 7399   |   |  |
|      |                                    | Bundle: Cable (\$89.55), 1.12.2020 - 2.11.2020 Bundle: Cable (\$89.55), 1.12.2020 - 2.11.2020 Bundle: Cable (\$89.55), 1.12.2020 - 2.11.2020 Bundle: Internet (\$203.37 (w/ \$60 credit)), 1.12.2020 - 2.11.2020 Bundle: Internet (\$203.37 (w/ \$60 credit)), 1.12.2020 - 2.11.2020 Bundle: Internet (\$203.37 (w/ \$60 credit)), 1.12.2020 - 2.11.2020 Bundle: Land Line Phones (Varies: \$363.45 (w/ \$45 credit)), 1.12.2020 - 2.11.2 Bundle: Land Line Phones (Varies: \$363.45 (w/ \$45 credit)), 1.12.2020 - 2.11.2 Bundle: Land Line Phones (Varies: \$363.45 (w/ \$45 credit)), 1.12.2020 - 2.11.2 Bundle: Taxes & Fees (< \$10 - varies/mo), 1.12.2020 - 2.11.2020 Bundle: Taxes & Fees (< \$10 - varies/mo), 1.12.2020 - 2.11.2020 Bundle: Taxes & Fees (< \$10 - varies/mo), 1.12.2020 - 2.11.2020 Bundle: Taxes & Fees (< \$10 - varies/mo), 1.12.2020 - 2.11.2020 Bundle: Taxes & Fees (< \$10 - varies/mo), 1.12.2020 - 2.11.2020 Bundle: Taxes & Fees (< \$10 - varies/mo), 1.12.2020 - 2.11.2020 Bundle: Taxes & Fees (< \$10 - varies/mo), 1.12.2020 - 2.11.2020 Bundle: Taxes & Fees (< \$10 - varies/mo), 1.12.2020 - 2.11.2020 Bundle: Taxes & Fees (< \$10 - varies/mo), 1.12.2020 - 2.11.2020 Bundle: Taxes & Fees (< \$10 - varies/mo), 1.12.2020 - 2.11.2020 Bundle: Taxes & Fees (< \$10 - varies/mo), 1.12.2020 - 2.11.2020 Bundle: Taxes & Fees (< \$10 - varies/mo), 1.12.2020 - 2.11.2020 Bundle: Taxes & Fees (< \$10 - varies/mo), 1.12.2020 - 2.11.2020 Bundle: Taxes & Fees (< \$10 - varies/mo), 1.12.2020 - 2.11.2020 Bundle: Taxes & Fees (< \$10 - varies/mo), 1.12.2020 - 2.11.2020 Bundle: Taxes & Fees (< \$10 - varies/mo), 1.12.2020 - 2.11.2020 Bundle: Taxes & Fees (< \$10 - varies/mo), 1.12.2020 - 2.11.2020 | 8510 · Data/Alarms/IT Supp & Licensing 8531 · Main Plant Telephones 8532 · Paradise Cove Telephones 8531 · Main Plant Telephones 8510 · Data/Alarms/IT Supp & Licensing 8510 · Data/Alarms/IT Supp & Licensing 8510 · Data/Alarms/IT Supp & Licensing 8531 · Main Plant Telephones 8532 · Paradise Cove Telephones 8531 · Main Plant Telephones 8510 · Data/Alarms/IT Supp & Licensing | Belvedere Tiburon:Paradise Cove Tiburon Belvedere Tiburon:Paradise Cove Tiburon:Paradise Cove Tiburon | -32.20<br>-2.17<br>-55.18<br>-51.56<br>-3.47<br>-88.34<br>-117.28<br>-7.89<br>-200.98<br>-2.00<br>-0.13<br>-3.44<br>-2.00<br>-0.13<br>-3.44<br>-27.59<br>-1.86<br>-47.27 |
|      | 7426<br>7427<br>7428               | 7426 Caltest Analytical Laboratory  7427 Caltronics Business Systems, Inc.  7428 Cintas Corporation #626   | CSE Case# 200000002184580  | CSE Case# 20000002184580   8012 - Wage Garnishments   | Tiburo   |

| Date     | Num  | Name                               | Memo  | Account  | Class  | Paid Amount  |
|----------|------|------------------------------------|---|--|--|--|
| 03/12/20 | 7430 | CWEA                               | C Bilsborough, Mar '2020 (AJE FY20-21)  | JP Morgan Chase - Primary 7399   |  |  |
|          |      |                                    | C Bilsborough, Wastewater Treatment Plant Operator, Grade I, Certification, 3 C Bilsborough, Wastewater Treatment Plant Operator, Grade I, Certification, 3 C Bilsborough, Wastewater Treatment Plant Operator, Grade I, Certification, 3 C Bilsborough, Wastewater Treatment Plant Operator, Grade I, Certification, 7 C Bilsborough, Wastewater Treatment Plant Operator, Grade I, Certification, 7 C Bilsborough, Wastewater Treatment Plant Operator, Grade I, Certification, 7 | 6025 · Dues & Subscriptions  | Belvedere<br>Tiburon:Paradise Cove<br>Tiburon<br>Belvedere<br>Tiburon:Paradise Cove<br>Tiburon | -11.24<br>-0.76<br>-19.26<br>-33.71<br>-2.27<br>-57.76 |
| TOTAL    |      |                                    |   |  |  | -125.00  |
| 03/09/20 | 7431 | DKF Solutions Group, LLC           | My Safety Officer Monthly Subscription, March 2020  | JP Morgan Chase - Primary 7399   |  |  |
|          |      |                                    | Inv #14994, My Safety Officer Monthly Subscription Fee, March 2020<br>Inv #14994, My Safety Officer Monthly Subscription Fee, March 2020<br>Inv #14994, My Safety Officer Monthly Subscription Fee, March 2020  | 8515 · Safety<br>8515 · Safety<br>8515 · Safety  | Belvedere<br>Tiburon:Paradise Cove<br>Tiburon  | -125.86<br>-8.47<br>-215.67                            |
| TOTAL    |      |                                    |   |  |  | -350.00  |
| 03/09/20 | 7432 | Glosage Engineering, Inc.          | P&L, Tiburon, Feb 2020  | JP Morgan Chase - Primary 7399   |  |  |
|          |      |                                    | Inv #00287, 2 Bartel Ct., Installation of Check Valve & (2-way) Cleanout, 2.21.2  | 7011 · Pumps & Lines Maintenance   | Tiburon  | -1,470.00  |
| TOTAL    |      |                                    |   |  |  | -1,470.00  |
| 03/09/20 | 7433 | Goodman Building Supply Co.        | Acct #20070, M.P. & P.C. Maint, Feb '20   | JP Morgan Chase - Primary 7399   |  |  |
|          |      |                                    | Inv #796069, M.P. Maint. Supplies, 2.12.2020<br>Inv #796069, M.P. Maint. Supplies, 2.12.2020<br>Inv #795611, #796329, P.C. Supplies, 2.6.2020   | 7021 · Plant Maintenance Supplies<br>7021 · Plant Maintenance Supplies<br>7042 · Paradise Supplies & Chemicals                                     | Belvedere<br>Tiburon<br>Tiburon:Paradise Cove  | -96.20<br>-164.86<br>-197.92                           |
| TOTAL    |      |                                    |   |  |  | -458.98  |
| 03/09/20 | 7434 | Harrington Industrial Plastics LLC | Cust #:044227, M.P. Supplies, Feb 2020  | JP Morgan Chase - Primary 7399   |  |  |
|          |      |                                    | Inv #6L6162, P.C. M.P. Supplies Replenishment, 2.12.2020  | 7042 · Paradise Supplies & Chemicals   | Tiburon:Paradise Cove  | -341.25  |
| TOTAL    |      |                                    |   |  |  | -341.25  |
| 03/09/20 | 7435 | Home Depot Credit Services         | Acct #6035 3220 0516 4334, BPS P&L, M.P. Maint., Feb 2020   | JP Morgan Chase - Primary 7399   |  |  |
|          |      |                                    | P&L - BPS Maintenance, 2.14.2020<br>P.C. Maintenance Supplies Replenishment, 2.24.2020<br>M.P. Maintenance Supplies Replenishment, 2.24.20<br>M.P. Maintenance Supplies Replenishment, 2.24.20  | 7011 · Pumps & Lines Maintenance<br>7042 · Paradise Supplies & Chemicals<br>7021 · Plant Maintenance Supplies<br>7021 · Plant Maintenance Supplies | Belvedere<br>Tiburon:Paradise Cove<br>Belvedere<br>Tiburon                                     | -173.33<br>-12.94<br>-257.66<br>-441.55                |
| TOTAL    |      |                                    |   |  |  | -885.48  |

| Date     | Num  | Name                              | Memo   | Account   | Class   | Paid Amount  |
|----------|------|-----------------------------------|--|---|---|--|
| 03/09/20 | 7436 | Intnt'l Training & Rehab Technolo | Training & Certification re Infrastructure Assessment, Mar 2020  | JP Morgan Chase - Primary 7399  |   |  |
|          |      |                                   | Training & Certification re Infrastructure/PACP - T Rubio, 3.2.2020 - 3.6.2020 Training & Certification re Infrastructure/PACP - T Rubio, 3.2.2020 - 3.6.2020 Training & Certification re Infrastructure/PACP - T Rubio, 3.2.2020 - 3.6.2020   | 6020 · Continuing Education<br>6020 · Continuing Education<br>6020 · Continuing Education | Belvedere<br>Tiburon:Paradise Cove<br>Belvedere   | -341.62<br>-22.99<br>-585.39                                   |
| TOTAL    |      |                                   |  |   |   | -950.00  |
| 03/09/20 | 7437 | Jackson's Hardware, Inc.          | Acct #7601, Safetywear/PPE, Feb '2020  | JP Morgan Chase - Primary 7399  |   |  |
|          |      |                                   | Inv #49458, Personal Protection/Safety Wear - J Rosser Safety Boots for FY19 Inv #49458, Personal Protection/Safety Wear - J Rosser Safety Boots for FY19 Inv #49458, Personal Protection/Safety Wear - J Rosser Safety Boots for FY19   | 8520 · Personal Protection/Safety Wear  | Belvedere<br>Tiburon:Paradise Cove<br>Tiburon   | -25.47<br>-1.71<br>-43.66                                      |
| TOTAL    |      |                                   |  |   |   | -70.84   |
| 03/09/20 | 7438 | JM Integration, LLC               | Flowmeter Calibrations, SD5-wide + SASM, Mar 2020  | JP Morgan Chase - Primary 7399  |   |  |
|          |      |                                   | M.P. Flowmeter Calibration, Inv #19010, #19012, #19014, 10.5 Hrs, mileage + P.C. Flowmeter Calibration, Inv #19010, #20023, 1 Hrs, mileage + Materials, 4 M.P. Flowmeter Calibration, Inv #19010, #19012, #19014, 10.5 Hrs, mileage + M.P. Flowmeter Calibration - SASM SBS (SO3), Inv #20023, 5 Hr, mileage + M M.P. Flowmeter Calibration - SASM SBS (SO3), Inv #20023 8.0 Hr, mileage + BPS #1 Flowmeter Calibration, #20023, 1.0 Hr, mileage + Materials, 3.5.2020 TPS #5 Flowmeter Calibration, Inv #20023, 1.0 Hrs + Materials, 3.5.2020 | 7011 · Pumps & Lines Maintenance  | Belvedere<br>Tiburon:Paradise Cove<br>Tiburon<br>Belvedere<br>Tiburon<br>Belvedere<br>Tiburon | -489.45<br>-195.38<br>-780.53<br>-489.44<br>-780.53<br>-195.38 |
| TOTAL    |      |                                   |  |   |   | -3,126.09  |
| 03/09/20 | 7439 | Larry Walker Associates, Inc.     | Tech Support for Dilution Credit Study w SASM (50/50), Feb 2020  | JP Morgan Chase - Primary 7399  |   |  |
|          |      |                                   | Inv #00457.03-3, Project Mangement & Parameters Establishment re Dilution Inv #00457.03-3, Project Mangement & Parameters Establishment re Dilution  | 7055 · MP Dilution Study<br>7055 · MP Dilution Study                                      | Belvedere<br>Tiburon  | -3,164.24<br>-5,422.57   |
| TOTAL    |      |                                   |  |   |   | -8,586.81  |
| 03/09/20 | 7440 | Maltby Electric Supply Co., Inc.  | Cust No.15953, BPS P&L, Feb 2020   | JP Morgan Chase - Primary 7399  |   |  |
|          |      |                                   | Inv #S11899933.001003 + S1900138.001: Parts for BPS#2 - Panel Installatio  | 7011 · Pumps & Lines Maintenance  | Belvedere   | -545.52  |
| TOTAL    |      |                                   |  |   |   | -545.52  |
| 03/09/20 | 7441 | Marin Municipal Water District    | Water, Dec 2019 - Feb 2020   | JP Morgan Chase - Primary 7399  |   |  |
| TOTAL    |      |                                   | Cust #:424791, Cove Rd. BPS - Water, 12.6.19 - 2.5.2020<br>Cust #:424793, Golden Gate BPS - Water, 12.6.19 - 2.5.2020<br>Cust #138856, Mar West TPS - Water, 12.6.19 - 2.5.2020<br>Cust #100098, M.P Water, 12.6.19 - 2.5.2020<br>Cust #100098, M.P Water, 12.6.19 - 2.5.2020  | 8541 · Water<br>8541 · Water<br>8541 · Water<br>8541 · Water<br>8541 · Water              | Belvedere<br>Belvedere<br>Tiburon<br>Belvedere<br>Tiburon                                     | -81.29<br>-77.20<br>-85.38<br>-434.55<br>-744.69               |
| IOIAL    |      |                                   |  |   |   | -1,423.11  |

| Date     | Num  | Name                             | Memo  | Account   | Class  | Paid Amount  |
|----------|------|----------------------------------|---|---|--|--|
| 03/09/20 | 7442 | MidAmerica Administrative & Reti | HRA Retiree Health Reimb. Admin Fees, 19Q4 (10.1.19 - 12.31.19)   | JP Morgan Chase - Primary 7399  |  |  |
|          |      |                                  | HRA Retiree Health Reimburs. Administration Fees, Q4: Oct - Dec, 2019 HRA Retiree Health Reimburs. Administration Fees, Q4: Oct - Dec, 2019 HRA Retiree Health Reimburs. Administration Fees, Q4: Oct - Dec, 2019   | 8022.05 · Reitree Health<br>8022.05 · Reitree Health<br>8022.05 · Reitree Health  | Belvedere<br>Tiburon:Paradise Cove<br>Tiburon  | -80.91<br>-5.45<br>-138.64   |
| TOTAL    |      |                                  |   |   |  | -225.00  |
| 03/12/20 | 7443 | Mill Valley Refuse Service, Inc. | Garbage Service + 1 yd rental + Sludge Transport, Feb - Mar 2020  | JP Morgan Chase - Primary 7399  |  |  |
|          |      |                                  | Acct #032945, Garbage Service, Including 1 yd trash + 1 yd cardboard rental, 3 Acct #032945, Garbage Service, Including 1 yd trash + 1 yd cardboard rental, 3 Acct #63092, Sludge Transport to Lystek Facility, 5 loads, Feb 2020 Acct #63092, Sludge Transport to Lystek Facility, 5 loads, Feb 2020 Acct #63092, Sludge Transport to Lystek Facility, 5 loads, Feb 2020                   | 7023 · Janitorial Supplies & Service<br>7023 · Janitorial Supplies & Service<br>7029 · Main Plant Sludge Disposal<br>7043 · Paradise Sludge Disposal<br>7029 · Main Plant Sludge Disposal       | Belvedere<br>Tiburon<br>Belvedere<br>Tiburon:Paradise Cove<br>Tiburon                          | -86.45<br>-148.15<br>-647.28<br>-43.56<br>-1,109.16                                    |
| TOTAL    |      |                                  |   |   |  | -2,034.60  |
| 03/09/20 | 7444 | Nute Engineering Corp.           | Consulting & Engr. Srvcs., Jan 2020   | JP Morgan Chase - Primary 7399  |  |  |
|          |      |                                  | Inv #20825, Cove Rd Force Main Implementation, Jan 2020<br>Inv #8815, 2019 Sewer Rehab Project - Belvedere, (47.5%) Jan 2020<br>Inv #8815, 2019 Sewer Rehab Project - Tiburon, (52.5%) Jan 2020   | 6017 · Consulting Fees<br>6017 · Consulting Fees<br>6017 · Consulting Fees  | Belvedere<br>Belvedere<br>Tiburon  | -6,938.75<br>-2,462.52<br>-2,721.73  |
| TOTAL    |      |                                  |   |   |  | -12,123.00   |
| 03/09/20 | 7445 | Pacific Gas & Electric           | Acct #2908031411-4, Utilities, Jan - Feb 2020   | JP Morgan Chase - Primary 7399  |  |  |
| TOTAL    |      |                                  | Acct #2908031411-4, Main Plant Utilities, 1.22.20 - 2.21.20<br>Acct #2908031411-4, P.C. Plant Utilities, 1.22.20 - 2.21.20<br>Acct #2908031411-4, Main Plant Utilities, 1.22.20 - 2.21.20<br>Acct #2908031411-4, Belv Pump St Utilities, 1.22.20 - 2.21.20<br>Acct #2908031411-4, P.C. Pump St Utilities, 1.22.20 - 2.21.20<br>Acct #2908031411-4, Tib Pump St Utilities, 1.22.20 - 2.21.20 | 8542 · Main Plant Utilities<br>8543 · Paradise Cove Utilities<br>8542 · Main Plant Utilities<br>8544 · Pump Station Utilities<br>8544 · Pump Station Utilities<br>8544 · Pump Station Utilities | Belvedere<br>Tiburon:Paradise Cove<br>Tiburon<br>Belvedere<br>Tiburon:Paradise Cove<br>Tiburon | -4,539.18<br>-1,105.05<br>-7,778.82<br>-1,191.00<br>-216.92<br>-1,429.71<br>-16,260.68 |
| 03/09/20 | 7446 | Payls Sawar Sarvica Inc          | PSI + PC Sludge Pemoval, Jan 2020   | ID Morgan Chaso Primary 7200  |  |  |
| TOTAL    | 7440 | Roy's Sewer Service, Inc.        | P&L+ PC Sludge Removal, Jan 2020  Inv #207665, Cleared line at M.P.,1.30.2020 Inv #207665, Cleared line at M.P.,1.30.2020 Inv #207992, Pumped from P.C., as directed, 2.17.2020   | JP Morgan Chase - Primary 7399  7022 · Plant Maint. Parts & Service 7022 · Plant Maint. Parts & Service 7043 · Paradise Sludge Disposal   | Belvedere<br>Tiburon<br>Tiburon:Paradise Cove  | -136.35<br>-233.65<br>-1,375.00<br>-1,745.00   |

| Date     | Num  | Name                             | Memo  | Account  | Class   | Paid Amount  |
|----------|------|----------------------------------|---|--|---|--|
| 03/09/20 | 7447 | Special District Risk Management | Member #7665, Life, Vision, DDS & LTD Ins., February 2020   | JP Morgan Chase - Primary 7399   |   |  |
|          |      |                                  | Employee Life Insurance - Inv #31934 + Inv #32252, February + March 2020 Employee Life Insurance - Inv #31934 + Inv #32252, February + March 2020 Employee Life Insurance - Inv #31934 + Inv #32252, February + March 2020 Employee DDS Insurance - Inv #31934 + Inv #32252, February + March 2020 Employee DDS Insurance - Inv #31934 + Inv #32252, February + March 2020 Employee DDS Insurance - Inv #31934 + Inv #32252, February + March 2020 Employee Vision Insurance - Inv #31934 + Inv #32252, February + March 2020 Employee Vision Insurance - Inv #31934 + Inv #32252, February + March 2020 Employee Vision Insurance - Inv #31934 + Inv #32252, February + March 2020 Employee LTD Insurance - Inv #31934 + Inv #32252, February + March 2020 Employee LTD Insurance - Inv #31934 + Inv #32252, February + March 2020 Employee LTD Insurance - Inv #31934 + Inv #32252, February + March 2020 Employee LTD Insurance - Inv #31934 + Inv #32252, February + March 2020 Employee LTD Insurance - Inv #31934 + Inv #32252, February + March 2020 | 8020.05 · Employee Health<br>8020.05 · Employee Health | Belvedere Tiburon:Paradise Cove Tiburon Belvedere Tiburon:Paradise Cove Tiburon Belvedere Tiburon:Paradise Cove Tiburon Belvedere Tiburon:Paradise Cove Tiburon:Paradise Cove Tiburon:Paradise Cove Tiburon:Paradise Cove | -112.28<br>-7.56<br>-192.38<br>-639.18<br>-43.02<br>-1,095.26<br>-201.34<br>-13.54<br>-345.00<br>-115.84<br>-7.80<br>-198.52 |
| TOTAL    |      |                                  |   |  |   | -2,971.72  |
| 03/09/20 | 7448 | Team Ghilotti, Inc.              | Job #1353, BPS#7 Emergency Repair, Jan 2020   | JP Morgan Chase - Primary 7399   |   |  |
|          |      |                                  | Inv #344501, Emergency Repair at BPS#7, Jan 2020  | 7011 · Pumps & Lines Maintenance   | Belvedere   | -24,250.00   |
| TOTAL    |      |                                  |   |  |   | -24,250.00   |
| 03/09/20 | 7449 | TESCO Controls, Inc.             | Cust #TIBU, M.P. Parts & Srvc, Feb 2020   | JP Morgan Chase - Primary 7399   |   |  |
|          |      |                                  | Inv #0069680-IN, M.P. Parts & Srvc, Submersible Transmitter, Titanium, PMC Inv #0069680-IN, M.P. Parts & Srvc, Submersible Transmitter, Titanium, PMC   | 7022 · Plant Maint. Parts & Service<br>7022 · Plant Maint. Parts & Service   | Belvedere<br>Tiburon  | -819.74<br>-1,404.80   |
| TOTAL    |      |                                  |   |  |   | -2,224.54  |
| 03/09/20 | 7450 | Town of Tiburon                  | Fuel, Jan + Feb 2020  | JP Morgan Chase - Primary 7399   |   |  |
|          |      |                                  | Fuel, Jan 2020<br>Fuel, Jan 2020<br>Fuel, Jan 2020<br>Fuel, Feb 2020<br>Fuel, Feb 2020<br>Fuel, Feb 2020  | 7071 · Fuel<br>7071 · Fuel<br>7071 · Fuel<br>7071 · Fuel<br>7071 · Fuel<br>7071 · Fuel   | Belvedere<br>Tiburon:Paradise Cove<br>Tiburon<br>Belvedere<br>Tiburon:Paradise Cove<br>Tiburon  | -288.30<br>-19.40<br>-494.02<br>-250.08<br>-16.83<br>-428.53   |
| TOTAL    |      |                                  |   |  |   | -1,497.16  |
| 03/09/20 | 7451 | Transene Company Inc.            | Acct #400M14, M.P. Lab Supplies & Chemicals, Feb 2020   | JP Morgan Chase - Primary 7399   |   |  |
|          |      |                                  | Inv #178725, M.P. Chemicals & Lab Supplies- Sulfuric Acid Solution & Acetate Inv #178725, P.C. Chemicals & Lab Supplies- Sulfuric Acid Solution & Acetate Inv #178725, M.P. Chemicals & Lab Supplies- Sulfuric Acid Solution & Acetate Inv #178725, M.P. SASM Chemicals & Lab Supplies- Sulfuric Acid Solution & Inv #178725, M.P. SASM Chemicals & Lab Supplies- Sulfuric Acid Solution &  | 7025 · Lab Supplies & Chemicals<br>7042 · Paradise Supplies & Chemicals<br>7025 · Lab Supplies & Chemicals<br>7025 · Lab Supplies & Chemicals<br>7025 · Lab Supplies & Chemicals   | Belvedere<br>Tiburon:Paradise Cove<br>Tiburon<br>Belvedere<br>Tiburon   | -227.51<br>-411.58<br>-389.86<br>-227.51<br>-389.87  |
| TOTAL    |      |                                  |   |  |   | -1,646.33  |

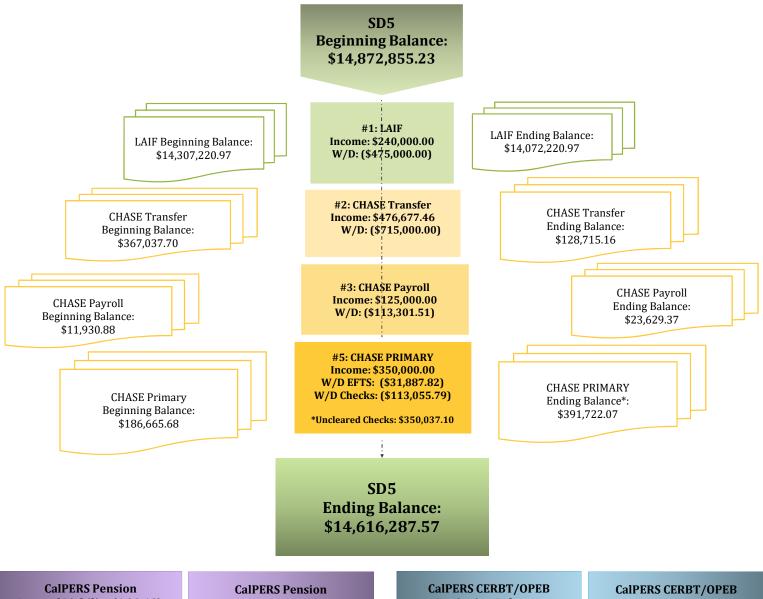
| Date     | Num  | Name                          | Memo  | Account   | Class   | Paid Amount  |
|----------|------|-------------------------------|---|---|---|--|
| 03/12/20 | 7452 | U.S. Bank                     | Acct#:4246-0441-0158-3635, Jan - Feb 2020   | JP Morgan Chase - Primary 7399  |   |  |
|          |      |                               | #9545/#0822: BMtg Supplies, Michael's SD, Foodnik's/ TR Lodging in Santa Cr #9545/#0822: BMtg Supplies, Michael's SD, Foodnik's/ TR Lodging in Santa Cr #9545/#0822: BMtg Supplies, Michael's SD, Foodnik's/ TR Lodging in Santa Cr #9545: USPO, Stamps, 1.23.2020, 2.12.2020 #9545: USPO, Stamps, 1.23.2020, 2.12.2020 #9545: USPO, Stamps, 1.23.2020, 2.12.2020 #9545: M.P. Bathroom Repair, 2.20.2020 #9545: M.P. Bathroom Repair, 2.20.2020 #9545: BBB, Replacement Vacuum, 1.28.2020 #9545: BBB, Replacement Vacuum, 1.28.2020 #9545: Galls, T O'D Raingear, 1.29.2020 #9545: Galls, T O'D Raingear, 1.29.2020 #9545: Galls, T O'D Raingear, 1.29.2020 | 6018.1 · Meetings & Travel 6018.1 · Meetings & Travel 6018.1 · Meetings & Travel 6056 · Postage 6056 · Postage 6056 · Postage 7021 · Plant Maintenance Supplies 7021 · Plant Maintenance Supplies 7023 · Janitorial Supplies & Service 7023 · Janitorial Supplies & Service 8515 · Safety 8515 · Safety | Belvedere Tiburon:Paradise Cove Tiburon Belvedere Tiburon:Paradise Cove Tiburon Belvedere Tiburon Belvedere Tiburon Belvedere Tiburon Belvedere Tiburon:Paradise Cove Tiburon:Paradise Cove | -329.85<br>-22.20<br>-565.22<br>-59.77<br>-4.02<br>-102.41<br>-102.74<br>-176.06<br>-80.33<br>-137.66<br>-131.47<br>-8.85<br>-225.29 |
| TOTAL    |      |                               |   |   |   | -1,945.87  |
| 03/09/20 | 7453 | Univar                        | Cust ID #STDT001, Chemicals, March 2020   | JP Morgan Chase - Primary 7399  |   |  |
| TOTAL    |      |                               | Inv #48503165, Sodium Bisulfite 25% (\$1.163/Gal), 3.3.2020 Inv #48503165, Sodium Bisulfite 25% (\$1.163/Gal), 3.3.2020 Inv #48503165, Sodium Bisulfite 25% (\$1.163/Gal), 3.3.2020 Inv #48502331, Sodium Hypochlorite 12.5% (\$0.7001/Gal), 3.2.2020   | 7024 · Main Plant Chemicals<br>7042 · Paradise Supplies & Chemicals<br>7024 · Main Plant Chemicals<br>7024 · Main Plant Chemicals<br>7042 · Paradise Supplies & Chemicals<br>7024 · Main Plant Chemicals  | Belvedere<br>Tiburon:Paradise Cove<br>Tiburon<br>Belvedere<br>Tiburon:Paradise Cove<br>Tiburon  | -2,186.02<br>-147.11<br>-3,745.91<br>-681.43<br>-45.86<br>-1,167.67  |
| 03/09/20 | 7454 | USA BlueBook                  | Cust #933682, Safety & M.P. Supplies, Feb 2020  | JP Morgan Chase - Primary 7399  |   |  |
|          |      |                               | Inv #144391, M.P. Chemicals - "Big Blue" Bio Block (30#), 2.13.20 Inv #143803, P.C. Chemicals - "Big Blue" Bio Clock (5#), 2.12.2020 Inv #144391, M.P. Chemicals - "Big Blue" Bio Block (30#), 2.13.20 Inv #141735, Lab Supplies - Pipets, etc., 2.11.2020 Inv #141735, Lab Supplies - Pipets, etc., 2.11.2020 Inv #142464, M.P. Supplies, 2.11.2020 Inv #142464, M.P. Supplies, 2.11.2020  | 7024 · Main Plant Chemicals 7042 · Paradise Supplies & Chemicals 7024 · Main Plant Chemicals 7025 · Lab Supplies & Chemicals 7025 · Lab Supplies & Chemicals 7021 · Plant Maintenance Supplies 7021 · Plant Maintenance Supplies  | Belvedere<br>Tiburon:Paradise Cove<br>Tiburon<br>Belvedere<br>Tiburon<br>Belvedere<br>Tiburon   | -319.90<br>-194.74<br>-548.22<br>-16.87<br>-28.91<br>-112.20<br>-192.27  |
| TOTAL    |      |                               |   |   |   | -1,413.11  |
| 03/09/20 | 7455 | Waste Management of Redwood L | Acct #507-0000190-1507-2, Sludge Disposal, Feb 2020   | JP Morgan Chase - Primary 7399  |   |  |
| TOTAL    |      |                               | Inv #0099424-1507-7 Sludge Disposal - 5 pick-ups, 46.13 tons, Feb 2020 Inv #0099424-1507-7 Sludge Disposal - 5 pick-ups, 46.13 tons, Feb 2020 Inv #0099424-1507-7 Sludge Disposal - 5 pick-ups, 46.13 tons, Feb 2020  | 7029 · Main Plant Sludge Disposal<br>7043 · Paradise Sludge Disposal<br>7029 · Main Plant Sludge Disposal   | Belvedere<br>Tiburon:Paradise Cove<br>Tiburon   | -644.96<br>-43.40<br>-1,105.18   |
| TOTAL    |      |                               |   |   |   | -1,793.54  |

| Date     | Num  | Name                           | Memo  | Account  | Class  | Paid Amount  |
|----------|------|--------------------------------|---|--|--|--|
| 03/09/20 | 7456 | Water Components & Building Su | Acct #454, P.C. Maint. parts & supplies, Feb 2020   | JP Morgan Chase - Primary 7399   |  |  |
|          |      |                                | Inv #30516723, P.C. Maintenance Parts & Supplies, 2.19.2020   | 7041 · Paradise Parts & Service  | Tiburon:Paradise Cove  | -80.56   |
| TOTAL    |      |                                |   |  |  | -80.56   |
| 03/09/20 | 7457 | Wintersun Chemical             | M.P. Chemicals, Mar 2020  | JP Morgan Chase - Primary 7399   |  |  |
|          |      |                                | Inv #1904170-08, M.P. Odor Control - Ferrous Chloride Solution, 3.3.2020<br>Inv #1904170-08, M.P. Odor Control - Ferrous Chloride Solution, 3.3.2020  | 7024 · Main Plant Chemicals<br>7024 · Main Plant Chemicals   | Belvedere<br>Tiburon   | -853.31<br>-1,462.32                                     |
| TOTAL    |      |                                |   |  |  | -2,315.63  |
| 03/12/20 | 7458 | Water Environment Federation   | Member ID #17978425, Chad Bilsborough (AJE FY20-21)   | JP Morgan Chase - Primary 7399   |  |  |
|          |      |                                | Chad Bilsborough (MID#: 17978425) - 2020 WEF Membership Dues, Code #R Chad Bilsborough (MID#: 17978425) - 2020 WEF Membership Dues, Code #R Chad Bilsborough (MID#: 17978425) - 2020 WEF Membership Dues, Code #R Chad Bilsborough (MID#: 17978425) - 2020 WEF Membership Dues, Code #R Chad Bilsborough (MID#: 17978425) - 2020 WEF Membership Dues, Code #R Chad Bilsborough (MID#: 17978425) - 2020 WEF Membership Dues, Code #R   | 6025 · Dues & Subscriptions<br>6025 · Dues & Subscriptions | Belvedere<br>Tiburon:Paradise Cove<br>Tiburon<br>Belvedere<br>Tiburon:Paradise Cove<br>Tiburon | -9.94<br>-0.67<br>-17.04<br>-109.44<br>-7.37<br>-187.54  |
| TOTAL    |      |                                |   |  |  | -332.00  |
| 03/12/20 | 7459 | Cottrell, Rulon                | Reimb. for S/B Mileage, Jan - Feb 2020  | JP Morgan Chase - Primary 7399   |  |  |
|          |      |                                | Reimb. for M.P. S/B Mileage, Belvedere, thru 2.4.2020<br>Reimb. for M.P. S/B Mileage, Tiburon, thru 2.4.2020  | 6018.2 · Standby Mileage Expense Reimb<br>6018.2 · Standby Mileage Expense Reimb   | Belvedere<br>Tiburon   | -172.05<br>-294.85                                       |
| TOTAL    |      |                                |   |  |  | -466.90  |
| 03/12/20 | 7460 | Bilsborough, Chad              | Mileage +Per Diem Travel Reimb., Mar 2020   | JP Morgan Chase - Primary 7399   |  |  |
|          |      |                                | Grade II Ops Training Class, Redding, CA, 3.8.2020 - 3.13.2020 (459 miles, ro Grade II Ops Training Class, Redding, CA, 3.8.2020 - 3.13.2020 (459 miles, ro Grade II Ops Training Class, Redding, CA, 3.8.2020 - 3.13.2020 (459 miles, ro Grade II Ops Training Class, Redding, CA, 3.8.2020 - 3.13.2020 - Meals/Diem Grade II Ops Training Class, Redding, CA, 3.8.2020 - 3.13.2020 - Meals/Diem Grade II Ops Training Class, Redding, CA, 3.8.2020 - 3.13.2020 - Meals/Diem | 6018.1 · Meetings & Travel<br>6018.1 · Meetings & Travel       | Belvedere<br>Tiburon:Paradise Cove<br>Tiburon<br>Belvedere<br>Tiburon:Paradise Cove<br>Tiburon | -94.91<br>-6.39<br>-162.64<br>-97.09<br>-6.53<br>-166.37 |
| TOTAL    |      |                                |   |  |  | -533.93  |
| 03/12/20 | 7461 | Driscoll, Stephen              | Reimb. for S/B Mileage, Jan - Feb 2020  | JP Morgan Chase - Primary 7399   |  |  |
|          |      |                                | Reimb. for M.P. S/B Mileage, Belvedere,thru 2.25.2020<br>Reimb. for M.P. S/B Mileage, Tiburon, thru 2.25.2020<br>Reimb. for M.P. S/B Mileage, SASM, 2.16.2020 (B)<br>Reimb. for M.P. S/B Mileage, SASM, 2.16.2020 (T)   | 6018.2 · Standby Mileage Expense Reimb<br>6018.2 · Standby Mileage Expense Reimb<br>6018.2 · Standby Mileage Expense Reimb<br>6018.2 · Standby Mileage Expense Reimb                   | Belvedere<br>Tiburon<br>Belvedere<br>Tiburon   | -111.84<br>-191.64<br>-8.60<br>-14.75                    |
| TOTAL    |      |                                |   |  |  | -326.83  |

| Date     | Num  | Name         | Memo  | Account   | Class   | Paid Amount  |
|----------|------|--------------|---|---|---|--|
| 03/12/20 | 7462 | Rosser, John | Reimb. for Safety Boots + EE Incentive, Feb 2020  | JP Morgan Chase - Primary 7399  |   |  |
|          |      |              | Employee Incentive/Con't Ed Stipend: Completion of Water Distribution Syste Employee Incentive/Con't Ed Stipend: Completion of Water Distribution Syste Employee Incentive/Con't Ed Stipend: Completion of Water Distribution Syste Reimb. re Enrollment Fee for CSU - Sac; Cross-Training, Water Distribution Sy Reimb. re Enrollment Fee for CSU - Sac; Cross-Training, Water Distribution Sy Reimb. re Enrollment Fee for CSU - Sac; Cross-Training, Water Distribution Sy Reimb. re PPE/Safetywear, Workworld, FY19-20 Boot Allowance Reimbursem Reimb. re PPE/Safetywear, Workworld, FY19-20 Boot Allowance Reimbursem | 8005 · Employee Incentives<br>8005 · Employee Incentives<br>8005 · Employee Incentives<br>6020 · Continuing Education<br>6020 · Continuing Education<br>6020 · Continuing Education<br>8515 · Safety<br>8515 · Safety | Belvedere Tiburon:Paradise Cove Tiburon Belvedere Tiburon:Paradise Cove Tiburon Belvedere Tiburon:Paradise Cove Tiburon:Paradise Cove Tiburon | -359.60<br>-24.20<br>-616.20<br>-17.98<br>-1.21<br>-30.81<br>-46.45<br>-3.13<br>-79.59 |
| TOTAL    |      |              |   |   |   | -1,179.17  |
| 03/12/20 | 7463 | Swett, Drake | Reimb. for S/B Mileage, Jan 2020  | JP Morgan Chase - Primary 7399  |   |  |
|          |      |              | Reimb. for S/B Mileage, Belvedere, thru 1.19.2020   | 6018.2 · Standby Mileage Expense Reimb  | Belvedere   | -148.35  |
| TOTAL    |      |              |   |   |   | -148.35  |

#### **CASH FLOW CHART**

#### SANITARY DISTRICT NO. 5 OF MARIN COUNTY: February, 2020



CalPERS Pension
Accrued Liability (6.30.18):
\$ 9,276,014.00

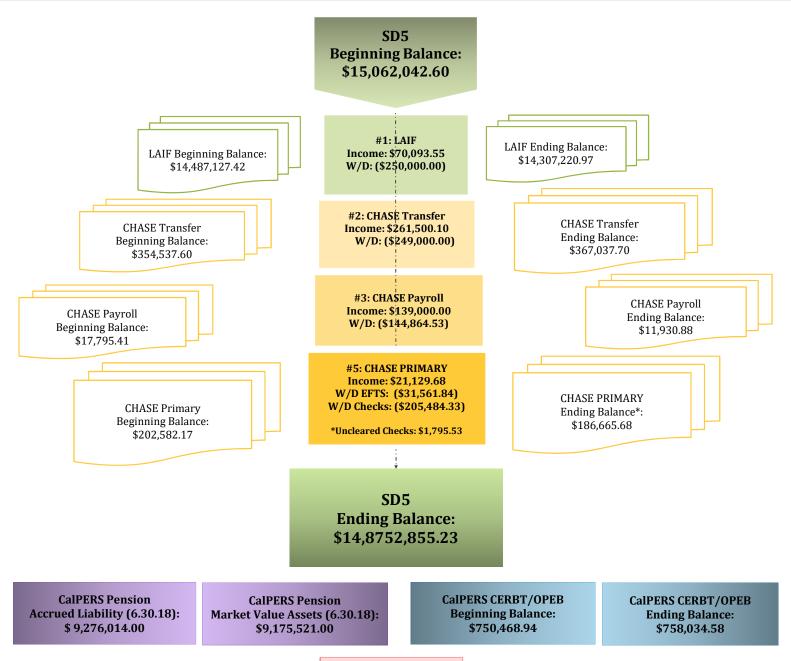
CalPERS Pension
Market Value Assets (6.30.18):
\$9,175,521.00

CalPERS CERBT/OPEB Beginning Balance: \$758,034.58 CalPERS CERBT/OPEB Ending Balance: \$723,478.35

MPR BOND (Purchase Price) Balance: \$7,205,000.00

#### **CASH FLOW CHART**

#### SANITARY DISTRICT NO. 5 OF MARIN COUNTY: January, 2020



MPR BOND (Purchase Price) Balance: \$7,205,000.00 SANITARY DISTRICT NO 5 - 0400-2116 **PO BOX 227** 

**BELVEDERE TIBURON, CA 94920** 

CHECK DATE: 02/14/2020 WEEK 7

**PERIOD BEGIN:** 02/01/2020 **PERIOD END:** 02/15/2020

#### **Dear Paychex Preview Client,**

Enclosed are your payroll reports and checks. Please verify that all information is accurate and correct. If there are any questions or concerns, please contact us immediately.

If you have tax deposits due, ensure the deposits are initiated at least one banking day prior to the due date to avoid penalties. We will assume that these deposits were made on the due dates and they will be reflected on your returns accordingly.

This is a summary of your payroll transactions of the check date of 02/14/2020. It does not reflect miscellaneous administrative charges. Please refer to your Paychex Human Resource Services invoice(s) for any additional cash required for this check date.

#### PAYROLL TOTALS

| DIRECT DEPOSIT DEBITED F | ROM YOUR ACCOUNT | 33447.30  |   |          |
|--------------------------|------------------|-----------|---|----------|
| READYCHEX DEBITED FROM   | YOUR ACCOUNT     | 0.00      | NUMBER OF PAYROLL CHECKS                      | 14       |
| TOTAL NET PAYROLL        |                  | 33447.30  |   |          |
| BILLING PAYMENT          |                  | 230.70/   | Withdrawal made by PAYCHEX INC. on above chec | ck date. |
|                          |                  |           |   |          |
| AMOUNT DEBITED FROM TA   | XX ACCOUNT       | 18420.95  |   |          |
| TOTAL TAX LIABILITY DUE  | BY CLIENT        | 0.00      |   |          |
| TOTAL TAX LIABILITY      |                  | 18420.95/ | NUMBER OF CHECKS PRINTED                      | 1.4      |
| TOTAL NET PAYROLL, TA    | K LIABILITY,     |           |   |          |
| AND SERVICES             |                  | 51868.25  |   |          |
| TOTAL COST OF PAYROLI    | ,                | 52098.95  | NUMBER OF MANUAL/VOID TRANSACTIONS            | 0        |
|                          |                  |           |   |          |

#### TAX DEPOSITS DUE

| TAX AGENCY            | TAXPAY              | NON-TAXPAY | DUE DATE |   |
|-----------------------|---------------------|------------|----------|---|
| FEDERAL<br>STATE - CA | 15310.82<br>2673.14 |            |          | Deposit made by PAYCHEX INC. on your behalf. Deposit made by PAYCHEX INC. on your behalf. |

#### **NEXT PERIOD DATES**

CHECK DATE: 02/28/2020 WEEK 9 TRANSMIT DATE: 02/25/2020

PERIOD BEGIN: 02/16/2020 PERIOD END: 02/29/2020 SANITARY DISTRICT NO 5 - 0400-2116

**PO BOX 227** 

BELVEDERE TIBURON, CA 94920

CHECK DATE: 02/28/2020 WEEK 9

**PERIOD BEGIN:** 02/16/2020 **PERIOD END:** 02/29/2020

Dear Paychex Preview Client,

Enclosed are your payroll reports and checks. Please verify that all information is accurate and correct. If there are any questions or concerns, please contact us immediately.

If you have tax deposits due, ensure the deposits are initiated at least one banking day prior to the due date to avoid penalties. We will assume that these deposits were made on the due dates and they will be reflected on your returns accordingly.

This is a summary of your payroll transactions of the check date of 02/28/2020. It does not reflect miscellaneous administrative charges. Please refer to your Paychex Human Resource Services invoice(s) for any additional cash required for this check date.

#### PAYROLL TOTALS

| DIRECT DEPOSIT DEBITED FROM YOUR ACCOUNT READYCHEX DEBITED FROM YOUR ACCOUNT TOTAL NET PAYROLL | 30891.80<br>0.00<br>30891.80 / | NUMBER OF PAYROLL CHECKS 14                          |
|--|--------------------------------|--|
| BILLING PAYMENT  | 230.70 /                       | Withdrawal made by PAYCHEX INC. on above check date. |

| AMOUNT DEBITED FROM TAX ACCOUNT TOTAL TAX LIABILITY DUE BY CLIENT | 16907.74<br>0.00 |                                    |    |
|---|------------------|------------------------------------|----|
| TOTAL TAX LIABILITY TOTAL NET PAYROLL, TAX LIABILITY.             | 16907.74/        | NUMBER OF CHECKS PRINTED           | 14 |
| AND SERVICES  | 47799.54         |                                    |    |
| TOTAL COST OF PAYROLL   | 48030.24         | NUMBER OF MANUAL/VOID TRANSACTIONS | 0  |

#### TAX DEPOSITS DUE

TAX AGENCY

| FEDERAL    | 14259.49 | 03/04/2020 Deposit made by PAYCHEX INC. on your behalf |
|------------|----------|--|
| STATE - CA | 2567.09  | 03/04/2020 Deposit made by PAYCHEX INC. on your behalf |

TAXPAY NON-TAXPAY DUE DATE

#### **NEXT PERIOD DATES**

CHECK DATE: 03/13/2020 WEEK 11 TRANSMIT DATE: 03/11/2020

PERIOD BEGIN: 03/01/2020
PERIOD END: 03/15/2020

#### Sanitary Distr. No.5 of Marin Co. Balance Sheet

As of February 29, 2020

|   | Feb 29, 20                   | Jan 31, 20                   | \$ Change                |
|---|------------------------------|------------------------------|--------------------------|
| ASSETS  |                              |                              |                          |
| Current Assets Checking/Savings   |                              |                              |                          |
| Local Agency Investment Fund  |                              |                              |                          |
| Belvedere<br>Belvedere Operating  | 3,610,779.21                 | 3,707,548.81                 | -96,769.60               |
| Belvedere Operating Reserve   | 400,923.05                   | 400,923.05                   | 0.00                     |
| Belvedere Capital & CIP Reserve   | 2,045,738.94                 | 2,274,102.18                 | -228,363.24              |
| Belvedere PERS Retirement Trust<br>Belvedere Disaster Recovery Fnd  | 254,615.00<br>356,250.00     | 254,615.00<br>356,250.00     | 0.00<br>0.00             |
| Total Belvedere   | 6,668,306.20                 | 6,993,439.04                 | -325,132.84              |
| Tiburon   |                              |                              |                          |
| Tiburon Operating   | 2,101,990.01                 | 1,931,015.10                 | 170,974.91               |
| Tiburon Operating Reserve Tiburon Capital & CIP Reserve   | 548,730.00<br>3,649,354.76   | 548,730.00<br>3,730,196.83   | 0.00<br>-80,842.07       |
| Tiburon PERS Retirement Trust   | 460,090.00                   | 460,090.00                   | 0.00                     |
| Tiburon Disaster Recovery Fund  | 643,750.00                   | 643,750.00                   | 0.00                     |
| Total Tiburon   | 7,403,914.77                 | 7,313,781.93                 | 90,132.84                |
| Total Local Agency Investment Fund  | 14,072,220.97                | 14,307,220.97                | -235,000.00              |
| JP Morgan Chase - Primary 7399  | 41,684.97                    | 184,870.15                   | -143,185.18              |
| JP Morgan Chase - Payroll 7506<br>JP Morgan Chase - Transfer 7522   | 23,629.37<br>128,715.16      | 11,690.78<br>367,037.70      | 11,938.59<br>-238,322.54 |
| Total Checking/Savings  | 14,266,250.47                | 14,870,819.60                | -604,569.13              |
| Accounts Receivable Accounts Receivable   | 17,518.94                    | 17,518.94                    | 0.00                     |
| Total Accounts Receivable   | 17,518.94                    | 17,518.94                    | 0.00                     |
| Other Current Assets  | 17,010.01                    | 17,010.01                    | 0.00                     |
| Petty Cash  | 881.92                       | 881.92                       | 0.00                     |
| 1499 · Undeposited Funds  | 16,786.35                    | 16,786.35                    | 0.00                     |
| Total Other Current Assets  | 17,668.27                    | 17,668.27                    | 0.00                     |
| Total Current Assets  | 14,301,437.68                | 14,906,006.81                | -604,569.13              |
| Fixed Assets  | 19,150,305.31                | 19,150,305.31                | 0.00                     |
| TOTAL ASSETS  | 33,451,742.99                | 34,056,312.12                | -604,569.13              |
| LIABILITIES & EQUITY Liabilities Current Liabilities Other Current Liabilities Compensated Absences Current | 135,674.95                   | 135,674.95                   | 0.00                     |
| Retainage Payable<br>MPR Rev Bond Interest Payable  | 80,779.33<br>-83,837.50      | 122,848.36<br>-83,837.50     | -42,069.03<br>0.00       |
| <b>Total Other Current Liabilities</b>  | 132,616.78                   | 174,685.81                   | -42,069.03               |
| Total Current Liabilities   | 132,616.78                   | 174,685.81                   | -42,069.03               |
| Long Term Liabilities<br>2061 · OPEB Related Liability  | 853,649.00                   | 853,649.00                   | 0.00                     |
| Pension-related Liabilities   | -475,963.00                  | -475,963.00                  | 0.00                     |
| MPR Revenue Bonds Payable MPR Rev Bond Premiums Payable   | 7,205,000.00<br>808,840.68   | 7,205,000.00<br>808,840.68   | 0.00<br>0.00             |
| Total Long Term Liabilities   | 8,391,526.68                 | 8,391,526.68                 | 0.00                     |
| Total Liabilities   | 8,524,143.46                 | 8,566,212.49                 | -42,069.03               |
| Equity  |                              |                              |                          |
| 3000 · Closing Entries  | 637,675.00                   | 637,675.00                   | 0.00                     |
| 3900 · Net Assets<br>Net Income   | 24,974,038.73<br>-684,114.20 | 24,974,038.73<br>-121,614.10 | 0.00<br>-562,500.10      |
| Total Equity  | 24,927,599.53                | 25,490,099.63                | -562,500.10              |
| TOTAL LIABILITIES & EQUITY  | 33,451,742.99                | 34,056,312.12                | -604,569.13              |
|   |                              |                              |                          |

|  | Jul '19 - Feb 20    | Budget               | \$ Over Budget         | % of Budget      |
|--|---------------------|----------------------|------------------------|------------------|
| Ordinary Income/Expense                                    |                     |                      |                        |                  |
| Income   |                     |                      |                        |                  |
| 5000 · Property Taxes                                      | 450,000,04          | 700 000 00           | 044 040 40             | 05.50/           |
| 5001.2 · TEETER  | 458,683.81          | 700,000.00           | -241,316.19            | 65.5%            |
| 5002 · UNSEC   | 15,490.09<br>623.98 | 13,000.00            | 2,490.09               | 119.2%<br>100.0% |
| 5003 · PUNS / PRIOR UNSECURED<br>5004 · REDEMPTION / RDMPT | 582.79              | 0.00<br>500.00       | 623.98<br>82.79        | 116.6%           |
| 5004 · REDEMPTION / RDMPT                                  | 696.75              | 100.00               | 596.75                 | 696.8%           |
| 5041 · SUPSEC  | 8,107.26            | 15,000.00            | -6,892.74              | 54.0%            |
| 5043 · SECU  | 351.60              | 0.00                 | 351.60                 | 100.0%           |
| 5046 · Excess ERAF   | 193,547.81          | 250,000.00           | -56,452.19             | 77.4%            |
| 5280 · HOPTR   | 1,863.91            | 3,333.00             | -1,469.09              | 55.9%            |
| 5483 · Other tax   | 3,429.71            | 0.00                 | 3,429.71               | 100.0%           |
| Total 5000 · Property Taxes                                | 683,377.71          | 981,933.00           | -298,555.29            | 69.6%            |
| 5007 · Sewer Service Charge                                |                     |                      |                        |                  |
| 5007.1 · Sewer Service - Tiburon Ops                       | 1,369,228.13        | 2,454,797.00         | -1,085,568.87          | 55.8%            |
| 5007.5 · Sewer Service - Tiburon Cap                       | 124,879.38          | 230,977.00           | -106,097.62            | 54.1%            |
| 5007.2 · Sewer Service-Belv Ops                            | 766,427.63          | 1,396,621.00         | -630,193.37            | 54.9%            |
| 5007.3 · Sewer Service-Belv Cap                            | 506,707.97          | 923,348.00           | -416,640.03            | 54.9%            |
| 5007.4 · Other User Fees                                   | 0.00                | 24,826.00            | -24,826.00             | 0.0%             |
| Total 5007 · Sewer Service Charge                          | 2,767,243.11        | 5,030,569.00         | -2,263,325.89          | 55.0%            |
| 5201 · Interest  |                     |                      |                        |                  |
| 5201.1 · Interest County of Marin                          | -635.04             |                      |                        |                  |
| 5201.2 · Interest LAIF                                     | 157,036.82          | 25,000.00            | 132,036.82             | 628.1%           |
| Total 5201 · Interest                                      | 156,401.78          | 25,000.00            | 131,401.78             | 625.6%           |
| 5900.3 · Connection Fees                                   |                     |                      |                        |                  |
| 5900.30 · Connection Permit Fees                           | 6,850.00            | 10,000.00            | -3,150.00              | 68.5%            |
| 5900.31 · Collection                                       | 131,703.00          | 100,000.00           | 31,703.00              | 131.7%           |
| 5900.34 · Treatment  | 152,987.00          | 100,000.00           | 52,987.00              | 153.0%           |
| Total 5900.3 · Connection Fees                             | 291,540.00          | 210,000.00           | 81,540.00              | 138.8%           |
| 5900.4 · Inspection Permit Fees                            | 10,150.00           | 10,000.00            | 150.00                 | 101.5%           |
| 5900.5 · SASM Expense Reimb.                               | 51,091.64           | 65,000.00            | -13,908.36             | 78.6%            |
| 5900.9 · Other Income                                      | 0.00                | 100.00               | -100.00                | 0.0%             |
| 5900.10 · Paradise Sewer Line Ext. Fees                    | 13,364.00           | 13,365.00            | -1.00                  | 100.0%           |
| Total Income   | 3,973,168.24        | 6,335,967.00         | -2,362,798.76          | 62.7%            |
| Expense  |                     |                      |                        |                  |
| 6000 · Administrative Expenses                             | 0.00                | 1 000 00             | 1 000 00               | 0.00/            |
| 6001 · Advertising<br>6002 · Outreach & Newsletter         | 0.00<br>0.00        | 1,000.00<br>1,000.00 | -1,000.00<br>-1,000.00 | 0.0%<br>0.0%     |
| 6008 · Audit & Accounting                                  | 27,348.18           | 33,700.00            | -6,351.82              | 81.2%            |
| 6017 · Consulting Fees                                     | 66,732.15           | 100,000.00           | -33,267.85             | 66.7%            |
| 6018 Travel & Meetings                                     | 00,702.70           | . 00,000.00          | 00,207.00              | <b>55</b> 76     |
| 6018.1 · Meetings & Travel                                 | 3,683.57            | 8,000.00             | -4,316.43              | 46.0%            |
| 6018.2 · Standby Mileage Expense Reimb                     | 5,324.59            | 7,000.00             | -1,675.41              | 76.1%            |
| Total 6018 · Travel & Meetings                             | 9,008.16            | 15,000.00            | -5,991.84              | 60.1%            |
| 6020 · Continuing Education                                | 4,543.09            | 10,000.00            | -5,456.91              | 45.4%            |
| 6021 · County Fees   | 10,964.86           | 16,500.00            | -5,535.14              | 66.5%            |
| 6024 · Director Fees                                       | 3,000.00            | 9,000.00             | -6,000.00              | 33.3%            |
| 6025 · Dues & Subscriptions                                | 24,441.47           | 25,000.00            | -558.53                | 97.8%            |
| 6033 Insurance Property & Liability                        |                     |                      |                        |                  |
| 6033.1 · PLP Public Entity Phys Damage                     | 16,214.00           | 17,377.00            | -1,163.00              | 93.3%            |
| 6033.2 · General Liability                                 | 55,298.50           | 42,840.00            | 12,458.50              | 129.1%           |
| 6033.3 · Physical Property Damage - Auto                   | 1,227.00            | 1,435.00             | -208.00                | 85.5%            |
| Total 6033 · Insurance Property & Liability                | 72,739.50           | 61,652.00            | 11,087.50              | 118.0%           |

|   | Jul '19 - Feb 20      | Budget       | \$ Over Budget | % of Budget     |
|---|-----------------------|--------------|----------------|-----------------|
| 6039 · Legal  | 16,069.50             | 70,000.00    | -53,930.50     | 23.0%           |
| 6047 · Office Supplies  | 2,602.45              | 7,000.00     | -4,397.55      | 37.2%           |
| 6056 · Postage  | 768.63                | 1,000.00     | -231.37        | 76.9%           |
| 6059 · Pollution Prevention/Public Edu                          | 1,717.99              | 4,000.00     | -2,282.01      | 42.9%           |
| 6065 · Miscellaneous Expense                                    | 31.34                 | 4,000.00     | -2,202.01      | 42.9%           |
| 6065 · Miscenaneous Expense                                     | 31.34                 |              |                |                 |
| Total 6000 · Administrative Expenses                            | 239,967.32            | 354,852.00   | -114,884.68    | 67.6%           |
| 7000 · Ops & Maintenance Expenses                               |                       |              |                |                 |
| 7010 · Pumps & Lines Maintenance                                |                       |              |                |                 |
| 7011 Pumps & Lines Maintenance                                  | 41,494.92             | 200,000.00   | -158,505.08    | 20.7%           |
| 7013 · Emergency Line Repair                                    | 0.00                  | 50,000.00    | -50,000.00     | 0.0%            |
| Total 7010 · Pumps & Lines Maintenance                          | 41,494.92             | 250,000.00   | -208,505.08    | 16.6%           |
| 7020 · Main Plant Maintenance                                   |                       |              |                |                 |
| 7021 · Plant Maintenance Supplies                               | 14,396.07             | 10,000.00    | 4,396.07       | 144.0%          |
| 7022 · Plant Maint. Parts & Service                             | 88,256.83             | 50,000.00    | 38,256.83      | 176.5%          |
| 7023 - Janitorial Supplies & Service                            | 3,159.39              | 6,000.00     | -2,840.61      | 52.7%           |
| 7024 · Main Plant Chemicals                                     | 59,264.77             | 105,000.00   | -45,735.23     | 56.4%           |
| 7025 · Lab Supplies & Chemicals                                 | 7,573.11              | 15,000.00    | -7,426.89      | 50.5%           |
| 7027 · Electrical & Instrument                                  | 5,121.60              | 5,000.00     | 121.60         | 102.4%          |
| 7028 · Grounds Maintenance                                      | 8,169.56              | 8,000.00     | 169.56         | 102.4%          |
| 7029 - Main Plant Sludge Disposal                               |                       | •            |                | 62.6%           |
| 7029 - Maili Flatit Studge Disposal                             | 18,792.56             | 30,000.00    | -11,207.44     | <u>02.0%</u>    |
| Total 7020 · Main Plant Maintenance                             | 204,733.89            | 229,000.00   | -24,266.11     | 89.4%           |
| 7040 · Paradise Cove Plant Maint                                |                       |              |                |                 |
| 7041 · Paradise Parts & Service                                 | 5,140.20              | 10,000.00    | -4,859.80      | 51.4%           |
| 7042 · Paradise Supplies & Chemicals                            | 2,207.86              | 5,000.00     | -2,792.14      | 44.2%           |
| 7043 · Paradise Sludge Disposal                                 | 3,375.67              | 8,000.00     | -4,624.33      | 42.2%           |
| Total 7040 · Paradise Cove Plant Maint                          | 10,723.73             | 23,000.00    | -12,276.27     | 46.6%           |
| 7050 · Monitoring   |                       |              |                |                 |
| 7051 · Main Plant Lab Monitoring                                | 25,206.85             | 45,000.00    | -19,793.15     | 56.0%           |
| 7052 · Paradise Cove Monitoring                                 | 8,457.25              | 15,000.00    | -6,542.75      | 56.4%           |
| Total 7050 · Monitoring   | 33,664.10             | 60,000.00    | -26,335.90     | 56.1%           |
| 7060 · Permits/Fees   |                       |              |                |                 |
| 7060 · Permits/Fees 7061 · Main Plant NPDES Renewal             | 7,029.00              |              |                |                 |
| 7062 · Permits/Fees - General                                   | 40,022.67             | 40,000.00    | 22.67          | 100.1%          |
| 7062 · Permits/Fees - General 7063 · Paradise Cove Permits/Fees | 6,747.29              | 8,000.00     | -1,252.71      | 84.3%           |
|   |                       |              | <del></del>    |                 |
| Total 7060 · Permits/Fees                                       | 53,798.96             | 48,000.00    | 5,798.96       | 112.1%          |
| 7070 · Truck Maintenance  | 10.025.00             | 8,000.00     | 2,935.20       | 126 70/         |
| 7071 · Fuel<br>7072 · Truck Maintenance                         | 10,935.20<br>1,427.83 | 5,000.00     | -3,572.17      | 136.7%<br>28.6% |
|   | <del></del>           |              |                |                 |
| Total 7070 · Truck Maintenance                                  | 12,363.03             | 13,000.00    | -636.97        | 95.1%           |
| Total 7000 · Ops & Maintenance Expenses                         | 356,778.63            | 623,000.00   | -266,221.37    | 57.3%           |
| 8000 · Salaries and Benefits Expenses                           |                       |              |                |                 |
| 8001 · Salaries   | 705,199.99            | 1,153,504.00 | -448,304.01    | 61.1%           |
| 8003 · Overtime   | 90,241.58             | 100,000.00   | -9,758.42      | 90.2%           |
| 8004 · Standby Pay  | 48,038.57             | 69,428.00    | -21,389.43     | 69.2%           |
| 8005 Employee Incentives  | 9,000.00              | 40,000.00    | -31,000.00     | 22.5%           |
| 8006 · Vacation Buyout  | 19,743.15             | 25,000.00    | -5,256.85      | 79.0%           |
| 8013 · Payroll Taxes  | 63,897.39             | 94,891.00    | -30,993.61     | 67.3%           |
| 8015 · Payroll/Bank Fees  | 3,979.63              | 5,500.00     | -1,520.37      | 72.4%           |
| 8016 · Car Allowance  | 6,000.00              | 6,000.00     | 0.00           | 100.0%          |
| 8019 · PERS Retirement  |                       |              |                |                 |
| 8019.05 · PERS Retirement                                       | 85,730.66             | 147,885.00   | -62,154.34     | 58.0%           |
| 8019.08 · PERS Retirement - CalPERS UAL                         | 132,419.00            | 20,000.00    | 112,419.00     | 662.1%          |
| 8019.10 · PERS Retirement Trust                                 | 0.00                  | 286,555.00   | -286,555.00    | 0.0%            |
| 8019 · PERS Retirement - Other                                  | 250.00                | ,            | ,              |                 |
| Total 9010 - DEDS Patirament                                    | 218 200 66            | 454 440 00   | -236 040 34    | //2 10/         |
| Total 8019 · PERS Retirement                                    | 218,399.66            | 454,440.00   | -236,040.34    | 48.1%           |

|  | Jul '19 - Feb 20  | Budget  | \$ Over Budget  | % of Budget                                 |
|--|---|---|---|---|
| 8020 · Employee Health<br>8020.05 · Employee Health<br>8021 · Employee Health Deductions   | 124,954.51<br>-1,998.72   | 217,176.00  | -92,221.49  | 57.5%                                       |
| Total 8020 · Employee Health   | 122,955.79  | 217,176.00  | -94,220.21  | 56.6%                                       |
| 8022 · Retiree Health  |   |   |   |   |
| 8022.05 · Reitree Health<br>8022.10 · CERBT/OPEB Annual Arc Contribtn  | 73,214.28   | 79,551.00<br>70,200.00  | -6,336.72<br>-70,200.00   | 92.0%<br>0.0%                               |
| Total 8022 · Retiree Health  | 73,214.28   | 149,751.00  | -76,536.72  | 48.9%                                       |
| 8023 · Workers Comp Insurance  | 33,542.94   | 29,365.00   | 4,177.94  | 114.2%                                      |
| Total 8000 · Salaries and Benefits Expenses  | 1,394,212.98  | 2,345,055.00  | -950,842.02   | 59.5%                                       |
| 8500 · Other Operating Expenses<br>8510 · Data/Alarms/IT Supp & Licensing<br>8515 · Safety<br>8520 · Personal Protection/Safety Wear<br>8530 · Telephone   | 35,435.91<br>8,311.33<br>5,126.43   | 80,000.00<br>20,000.00<br>15,000.00                             | -44,564.09<br>-11,688.67<br>-9,873.57                           | 44.3%<br>41.6%<br>34.2%                     |
| 8531 · Main Plant Telephones<br>8532 · Paradise Cove Telephones  | 5,892.76<br>2,159.52  | 11,000.00<br>4,000.00   | -5,107.24<br>-1,840.48  | 53.6%<br>54.0%                              |
| 8533 · Pumps & Lines Telephones  | 3,351.60  | 7,000.00  | -3,648.40   | 47.9%                                       |
| Total 8530 · Telephone   | 11,403.88   | 22,000.00   | -10,596.12  | 51.8%                                       |
| 8540 · Utilities<br>8541 · Water<br>8542 · Main Plant Utilities<br>8543 · Paradise Cove Utilities<br>8544 · Pump Station Utilities   | 3,495.68<br>107,631.90<br>8,456.94<br>20,340.00   | 4,000.00<br>180,000.00<br>13,500.00<br>35,000.00                | -504.32<br>-72,368.10<br>-5,043.06<br>-14,660.00                | 87.4%<br>59.8%<br>62.6%<br>58.1%            |
| Total 8540 · Utilities   | 139,924.52  | 232,500.00  | -92,575.48  | 60.2%                                       |
| Total 8500 · Other Operating Expenses  | 200,202.07  | 369,500.00  | -169,297.93   | 54.2%                                       |
| Total Expense  | 2,191,161.00  | 3,692,407.00  | -1,501,246.00   | 59.3%                                       |
| Net Ordinary Income  | 1,782,007.24  | 2,643,560.00  | -861,552.76   | 67.4%                                       |
| Other Income/Expense Other Expense 9100 · Capital Expenditures 9200 · Main Plant Equipment Capital 9204 · M.P. Boiler Replacement 9212 · Headworks Grinder Replacement   | 2,187.42<br>19,588.07   | 15,000.00   | 4,588.07  | 130.6%                                      |
| Total 9200 · Main Plant Equipment Capital  | 21,775.49   | 15,000.00   | 6,775.49  | 145.2%                                      |
| 9300 · Pumps & Lines Capital 9301 · Tiburon Sewer Line Rehab Prog 9302 · PS Control Panel Upgrades 9304 · Belvedere Sewer Line Rehab Prog 9306 · PS Pump & Valve Replacements 9307 · PS Generator Replacement 9310 · BPS Communication Project 9314 · Portable Emergency Generators 9315 · TPS Communication Project | 241,773.34<br>37,178.11<br>1,373,617.47<br>52,247.95<br>16,123.19<br>7,215.12<br>997.14<br>1,239.97 | 600,000.00<br>40,000.00<br>600,000.00<br>50,000.00<br>20,000.00 | -358,226.66<br>-2,821.89<br>773,617.47<br>2,247.95<br>-3,876.81 | 40.3%<br>92.9%<br>228.9%<br>104.5%<br>80.6% |
| Total 9300 · Pumps & Lines Capital   | 1,730,392.29  | 1,310,000.00  | 420,392.29  | 132.1%                                      |
| 9500 · Undesignated Capital<br>9510 · Undesignated Cap - M.P.<br>9520 · Undesignated Cap - P.C. Plant<br>9540 · Undesignated Cap - Tiburon<br>9550 · Undesignated Cap - Belvedere  | 0.00<br>0.00<br>-8,902.30<br>-23,577.67   | 25,000.00<br>10,000.00<br>25,000.00<br>25,000.00                | -25,000.00<br>-10,000.00<br>-33,902.30<br>-48,577.67            | 0.0%<br>0.0%<br>-35.6%<br>-94.3%            |
| Total 9500 · Undesignated Capital  | -32,479.97  | 85,000.00   | -117,479.97   | -38.2%                                      |
| Total 9100 · Capital Expenditures  | 1,719,687.81  | 1,410,000.00  | 309,687.81  | 122.0%                                      |

|   | Jul '19 - Feb 20 | Budget        | \$ Over Budget | % of Budget |
|---|------------------|---------------|----------------|-------------|
| 9700 · Debt Service                     |                  |               |                |             |
| 9730 · Debt Service - MPR Project       |                  |               |                |             |
| 9731 · Debt Service MPR Bond Principal  | 470,000.00       | 470,000.00    | 0.00           | 100.0%      |
| 9732 Debt Service MPR Bond Interest     | 167,675.00       | 330,650.00    | -162,975.00    | 50.7%       |
| Total 9730 · Debt Service - MPR Project | 637,675.00       | 800,650.00    | -162,975.00    | 79.6%       |
| Total 9700 · Debt Service               | 637,675.00       | 800,650.00    | -162,975.00    | 79.6%       |
| Total Other Expense                     | 2,357,362.81     | 2,210,650.00  | 146,712.81     | 106.6%      |
| Net Other Income                        | -2,357,362.81    | -2,210,650.00 | -146,712.81    | 106.6%      |
| Net Income                              | -575,355.57      | 432,910.00    | -1,008,265.57  | -132.9%     |

## Sanitary Distr. No.5 of Marin Co. Zone Report February 2020

|  | Paradise C<br>(Tiburon) | Tiburon - Oth<br>(Tiburon) | Total Tiburon      | Belvedere              | TOTAL                  |
|--|-------------------------|----------------------------|--------------------|------------------------|------------------------|
| Ordinary Income/Expense<br>Income  |                         |                            |                    |                        |                        |
| 5000 · Property Taxes  |                         |                            |                    |                        |                        |
| 5004 · REDÉMPTION / RDMPT<br>5041 · SUPSEC                                   | 5.66<br>57.74           | 144.17<br>1,469.89         | 149.83<br>1,527.63 | 0.00<br>0.00           | 149.83<br>1,527.63     |
| Total 5000 · Property Taxes  | 63.40                   | 1,614.06                   | 1,677.46           | 0.00                   | 1,677.46               |
| 5007 · Sewer Service Charge  |                         |                            |                    |                        |                        |
| 5007.1 · Sewer Service - Tiburon Ops<br>5007.5 · Sewer Service - Tiburon Cap | 0.00<br>0.00            | -945.08<br>-88.92          | -945.08<br>-88.92  | 0.00<br>0.00           | -945.08<br>-88.92      |
| Total 5007 · Sewer Service Charge  | 0.00                    | -1,034.00                  | -1,034.00          | 0.00                   | -1,034.00              |
| 5900.3 · Connection Fees   |                         |                            |                    |                        |                        |
| 5900.31 · Collection<br>5900.34 · Treatment                                  | 0.00<br>0.00            | 0.00<br>0.00               | 0.00<br>0.00       | -4,458.00<br>-3,210.00 | -4,458.00<br>-3,210.00 |
| Total 5900.3 · Connection Fees   | 0.00                    | 0.00                       | 0.00               | -7,668.00              | -7,668.00              |
| Total Income   | 63.40                   | 580.06                     | 643.46             | -7,668.00              | -7,024.54              |
| Expense  |                         |                            |                    |                        |                        |
| 6000 · Administrative Expenses   |                         |                            |                    |                        |                        |
| 6001 · Advertising<br>6008 · Audit & Accounting                              | 0.00<br>48.92           | 0.00<br>1,245.64           | 0.00<br>1.294.56   | 0.00<br>726.93         | 0.00<br>2.021.49       |
| 6017 · Consulting Fees   | 6.36                    | 1,254.67                   | 1,261.03           | 4,305.47               | 5,566.50               |
| 6018 · Travel & Meetings   | 0.00                    | 1,201.01                   | 1,201.00           | 1,000.17               | 0,000.00               |
| 6018.1 · Meetings & Travel   | 1.34                    | 34.08                      | 35.42              | 19.90                  | 55.32                  |
| 6018.2 · Standby Mileage Expense Reimb                                       | 0.00                    | 55.77                      | 55.77              | 55.78                  | 111.55                 |
| Total 6018 · Travel & Meetings   | 1.34                    | 89.85                      | 91.19              | 75.68                  | 166.87                 |
| 6020 · Continuing Education  | 30.66                   | 780.66                     | 811.32             | 455.58                 | 1,266.90               |
| 6025 · Dues & Subscriptions  | 13.40                   | 340.76                     | 354.16             | 198.84                 | 553.00                 |
| 6039 · Legal   | 62.73                   | 1,597.19                   | 1,659.92           | 932.08                 | 2,592.00               |
| 6047 · Office Supplies<br>6056 · Postage                                     | 11.08<br>1.08           | 282.09<br>27.48            | 293.17<br>28.56    | 164.62<br>16.04        | 457.79<br>44.60        |
| Total 6000 · Administrative Expenses   | 175.57                  | 5,618.34                   | 5,793.91           | 6,875.24               | 12,669.15              |
| ·  |                         | 5,5 : 5:5 :                | 2,122121           | 2,212.2                | -,                     |
| 7000 · Ops & Maintenance Expenses 7010 · Pumps & Lines Maintenance           |                         |                            |                    |                        |                        |
| 7010 · Pumps & Lines Maintenance   | 0.00                    | 195.30                     | 195.30             | 11,528.15              | 11,723.45              |
| ·  |                         |                            |                    | <del></del>            | 11.723.45              |
| Total 7010 · Pumps & Lines Maintenance 7020 · Main Plant Maintenance         | 0.00                    | 195.30                     | 195.30             | 11,528.15              | 11,723.45              |
| 7020 · Main Plant Maintenance 7021 · Plant Maintenance Supplies              | 0.00                    | 1,766.28                   | 1,766.28           | 1,030.67               | 2,796.95               |
| 7022 · Plant Maint. Parts & Service  | 0.00                    | 3,299.62                   | 3,299.62           | 1,925.43               | 5,225.05               |
| 7023 · Janitorial Supplies & Service   | 0.00                    | 207.44                     | 207.44             | 121.05                 | 328.49                 |
| 7024 Main Plant Chemicals  | 0.00                    | 11,607.63                  | 11,607.63          | 6,773.93               | 18,381.56              |
| 7025 Lab Supplies & Chemicals  | 0.00                    | 614.15                     | 614.15             | 358.38                 | 972.53                 |
| 7027 · Electrical & Instrument   | 0.00                    | 0.00                       | 0.00               | 0.00                   | 0.00                   |
| 7029 · Main Plant Sludge Disposal  | 0.00                    | 3,610.52                   | 3,610.52           | 2,107.02               | 5,717.54               |
| Total 7020 · Main Plant Maintenance 7040 · Paradise Cove Plant Maint         | 0.00                    | 21,105.64                  | 21,105.64          | 12,316.48              | 33,422.12              |
| 7040 · Paradise Cove Plant Maint 7041 · Paradise Parts & Service             | 0.00                    | 0.00                       | 0.00               | 0.00                   | 0.00                   |
| 7042 · Paradise Supplies & Chemicals   | 557.63                  | 0.00                       | 557.63             | 0.00                   | 557.63                 |
| 7043 · Paradise Sludge Disposal  | 1,121.79                | 0.00                       | 1,121.79           | 0.00                   | 1,121.79               |
| Total 7040 · Paradise Cove Plant Maint                                       | 1,679.42                | 0.00                       | 1,679.42           | 0.00                   | 1,679.42               |
| 7050 · Monitoring  |                         |                            |                    |                        |                        |
| 7051 · Main Plant Lab Monitoring   | 0.00                    | 4,507.14                   | 4,507.14           | 2,630.06               | 7,137.20               |
| 7052 · Paradise Cove Monitoring  | 3,464.50                | 0.00                       | 3,464.50           | 0.00                   | 3,464.50               |
| 7055 · MP Dilution Study   | 0.00                    | 2,347.60                   | 2,347.60           | 1,369.90               | 3,717.50               |
| Total 7050 · Monitoring  | 3,464.50                | 6,854.74                   | 10,319.24          | 3,999.96               | 14,319.20              |
| 7060 · Permits/Fees  |                         |                            |                    |                        |                        |

#### Sanitary Distr. No.5 of Marin Co. Zone Report February 2020

|   | Paradise C<br>(Tiburon)                               | Tiburon - Oth<br>(Tiburon)  | Total Tiburon   | Belvedere   | TOTAL   |
|---|---|---|---|---|---|
| 7063 · Paradise Cove Permits/Fees   | 696.00  | 0.00  | 696.00  | 0.00  | 696.00  |
| Total 7060 · Permits/Fees   | 696.00  | 0.00  | 696.00  | 0.00  | 696.00  |
| 7070 · Truck Maintenance<br>7071 · Fuel<br>7072 · Truck Maintenance   | 34.33<br>3.11   | 874.12<br>79.09   | 908.45<br>82.20   | 510.11<br>46.17   | 1,418.56<br>128.37  |
| Total 7070 · Truck Maintenance  | 37.44   | 953.21  | 990.65  | 556.28  | 1,546.93  |
| Total 7000 · Ops & Maintenance Expenses   | 5,877.36  | 29,108.89   | 34,986.25   | 28,400.87   | 63,387.12   |
| 8000 · Salaries and Benefits Expenses 8001 · Salaries 8003 · Overtime 8004 · Standby Pay 8005 · Employee Incentives 8007 · Voluntary Deductions 8008 · Deferred Comp 457                                  | 2,191.38<br>185.54<br>143.32<br>48.40<br>0.00<br>0.00 | 55,798.47<br>4,724.62<br>3,649.25<br>1,232.40<br>0.00<br>4,431.20 | 57,989.85<br>4,910.16<br>3,792.57<br>1,280.80<br>0.00<br>4,431.20 | 32,562.69<br>2,757.17<br>2,129.62<br>719.20<br>0.00<br>0.00 | 90,552.54<br>7,667.33<br>5,922.19<br>2,000.00<br>0.00<br>4,431.20 |
| 8012 · Wage Garnishments<br>8013 · Payroll Taxes<br>8015 · Payroll/Bank Fees<br>8019 · PERS Retirement  | 0.00<br>204.88<br>11.16                               | 0.00<br>5,216.76<br>284.32  | 0.00<br>5,421.64<br>295.48  | 0.00<br>3,044.39<br>165.92                                  | 0.00<br>8,466.03<br>461.40  |
| 8019.05 · PERS Retirement  Total 8019 · PERS Retirement   | 310.04  | 7,887.55<br>7,887.55  | 8,197.59<br>8,197.59  | 4,606.92<br>4,606.92  | 12,804.51   |
| 8020 · Employee Health<br>8020.05 · Employee Health<br>8021 · Employee Health Deductions  | 390.27<br>-6.00                                       | 9,937.18<br>-152.92   | 10,327.45<br>-158.92  | 5,799.12<br>-89.24  | 16,126.57<br>-248.16  |
| Total 8020 · Employee Health  | 384.27  | 9,784.26  | 10,168.53   | 5,709.88  | 15,878.41   |
| 8022 · Retiree Health<br>8022.05 · Reitree Health   | 36.94   | 940.61  | 977.55  | 548.93  | 1,526.48  |
| Total 8022 · Retiree Health   | 36.94   | 940.61  | 977.55  | 548.93  | 1,526.48  |
| 8023 · Workers Comp Insurance   | 0.60  | 15.38   | 15.98   | 8.97  | 24.95   |
| Total 8000 · Salaries and Benefits Expenses   | 3,516.53  | 93,964.82   | 97,481.35   | 52,253.69   | 149,735.04  |
| 8500 · Other Operating Expenses 8510 · Data/Alarms/IT Supp & Licensing 8515 · Safety 8520 · Personal Protection/Safety Wear 8530 · Telephone 8531 · Main Plant Telephones 8532 · Paradise Cove Telephones | 139.42<br>22.64<br>2.14<br>0.00<br>312.77             | 3,549.91<br>666.18<br>54.27<br>586.34<br>0.00                     | 3,689.33<br>688.82<br>56.41<br>586.34<br>312.77                   | 2,071.66<br>388.76<br>31.67<br>342.18<br>0.00               | 5,760.99<br>1,077.58<br>88.08<br>928.52<br>312.77                 |
| 8533 · Pumps & Lines Telephones  Total 8530 · Telephone   | <u>173.48</u><br>486.25                               | 305.32<br>891.66  | 478.80<br>1,377.91  | <u>0.00</u><br>342.18                                       | 1,720.09  |
| 8540 · Utilities<br>8542 · Main Plant Utilities<br>8543 · Paradise Cove Utilities<br>8544 · Pump Station Utilities  | 0.00<br>1,215.24<br>262.36                            | 8,212.43<br>0.00<br>1,816.10                                      | 8,212.43<br>1,215.24<br>2,078.46                                  | 4,792.87<br>0.00<br>1,612.66                                | 13,005.30<br>1,215.24<br>3,691.12                                 |
| Total 8540 · Utilities  | 1,477.60  | 10,028.53   | 11,506.13   | 6,405.53  | 17,911.66   |
| Total 8500 · Other Operating Expenses   | 2,128.05  | 15,190.55   | 17,318.60   | 9,239.80  | 26,558.40   |
| Total Expense   | 11,697.51   | 143,882.60  | 155,580.11  | 96,769.60   | 252,349.71  |
| Net Ordinary Income  Other Income/Expense Other Expense 9100 · Capital Expenditures 9300 · Pumps & Lines Capital  | -11,634.11  | -143,302.54   | -154,936.65   | -104,437.60   | -259,374.25   |
| 9301 · Tiburon Sewer Line Rehab Prog<br>9302 · PS Control Panel Upgrades<br>9304 · Belvedere Sewer Line Rehab Prog  | 0.00<br>0.00<br>0.00                                  | 82,430.61<br>0.00<br>0.00   | 82,430.61<br>0.00<br>0.00   | 0.00<br>2,531.10<br>216,788.39                              | 82,430.61<br>2,531.10<br>216,788.39                               |


#### Sanitary Distr. No.5 of Marin Co. Zone Report February 2020

|                                    | Paradise C (Tiburon) | Tiburon - Oth<br>(Tiburon) | Total Tiburon | Belvedere   | TOTAL       |
|------------------------------------|----------------------|----------------------------|---------------|-------------|-------------|
| 9310 · BPS Communication Project   | 0.00                 | 0.00                       | 0.00          | 1,375.75    | 1,375.75    |
| Total 9300 · Pumps & Lines Capital | 0.00                 | 82,430.61                  | 82,430.61     | 220,695.24  | 303,125.85  |
| Total 9100 · Capital Expenditures  | 0.00                 | 82,430.61                  | 82,430.61     | 220,695.24  | 303,125.85  |
| Total Other Expense                | 0.00                 | 82,430.61                  | 82,430.61     | 220,695.24  | 303,125.85  |
| Net Other Income                   | 0.00                 | -82,430.61                 | -82,430.61    | -220,695.24 | -303,125.85 |
| Net Income                         | -11,634.11           | -225,733.15                | -237,367.26   | -325,132.84 | -562,500.10 |

## Sanitary Distr. No.5 of Marin Co. Monthly O.T. Report February 2020

| Туре         | Date         | Num       | Name              | Memo                  | Amount   | Balance  |
|--------------|--------------|-----------|-------------------|-----------------------|----------|----------|
| Alvarez, Jo  | oel          |           |                   |                       |          |          |
| Check        | 02/14/20     | 0451-3453 | Alvarez, Joel     | 2.0 Hrs. O.T. @ 1.5x  | 73.50    | 73.50    |
| Check        | 02/14/20     | 0451-3453 | Alvarez, Joel     | 2.0 Hrs. O.T. @ 2.0x  | 98.00    | 171.50   |
| Total Alvar  | ez, Joel     |           |                   |                       | 171.50   | 171.50   |
| Cottrell, R  | ulon         |           |                   |                       |          |          |
| Check        | 02/28/20     | 0591-3470 | Cottrell, Rulon   | 6.0 Hrs. O.T. @ 1.5x  | 458.35   | 458.35   |
| Check        | 02/28/20     | 0591-3470 | Cottrell, Rulon   | 3.5 Hrs. O.T. @ 2.0x  | 356.50   | 814.85   |
| Total Cottre | ell, Rulon   |           |                   |                       | 814.85   | 814.85   |
| Dohrmann     | , Robin      |           |                   |                       |          |          |
| Check        | 02/14/20     | 0451-3457 | Dohrmann, Robin   | 17.5 Hrs. O.T. @ 1.5x | 1,403.70 | 1,403.70 |
| Check        | 02/28/20     | 0591-3472 | Dohrmann, Robin   | 11.0 Hrs. O.T. @ 1.5x | 882.33   | 2,286.03 |
| Total Dohri  | mann, Robin  |           |                   |                       | 2,286.03 | 2,286.03 |
| Driscoll, S  | tephen       |           |                   |                       |          |          |
| Check        | 02/14/20     | 0451-3459 | Driscoll, Stephen | 26.0 O.T. @ 1.5x      | 2,189.77 | 2,189.77 |
| Check        | 02/14/20     | 0451-3459 | Driscoll, Stephen | 7.0 Hrs. O.T. @ 2.0x  | 786.07   | 2,975.84 |
| Check        | 02/28/20     | 0591-3474 | Driscoll, Stephen | 4.0 O.T. @ 1.5x       | 336.89   | 3,312.73 |
| Total Drisc  | oll, Stephen |           |                   |                       | 3,312.73 | 3,312.73 |
| Triola, Jos  | eph          |           |                   |                       |          |          |
| Check        | 02/14/20     | 0451-3466 | Triola, Joseph    | 11.5 Hrs. O.T. @ 1.5x | 878.51   | 878.51   |
| Check        | 02/14/20     | 0451-3466 | Triola, Joseph    | 2.0 Hrs. O.T. @ 2.0x  | 203.71   | 1,082.22 |
| Total Triola | ı, Joseph    |           |                   |                       | 1,082.22 | 1,082.22 |
| TOTAL        |              |           |                   |                       | 7,667.33 | 7,667.33 |

## Sanitary District No. 5 of Marin County



## District Management Report February 2020

#### Contents:

- Transmittal Memo
- Financial/Budgetary
- HR & Personnel
- Business Administration
- Collection System Performance
- Treatment Plant Performance Paradise Cove
- Treatment Plant Performance Main Plant
- Pollution Prevention Activities
- Continuing Education & Safety Training
- Capital Improvement Projects

# **Transmittal Memo**

**Date:** March 19, 2019

**To:** Board of Directors

From: Tony Rubio, District Manager/ Chief Plant Operator

**Subject:** Management Report for February 2019

## **Fiscal Status**

Period Covered: July 1, 2019 – February 29, 2020

Percent of Fiscal Year: 66%

Percent of Budgeted Income to Date: 62.7%

Percent of Budgeted Expenditures to Date: 59.3.% operating only

## **Personnel**

Separations: None
New Hires: None
Promotions: None
Recruitment Activities: None

### **Regulatory Compliance**

Significant Comments:

MP Collection System WDR Compliance: Full Compliance with all regulations
PC Collection System WDR Compliance: Full Compliance with all regulations
MP NPDES Permit Compliance: Full Compliance with all regulations
PC NPDES Permit Compliance: Full Compliance with all regulations
BAAQMD Compliance: Full Compliance with all regulations
Full Compliance with all regulations
Full Compliance with all regulations

None

Summary of Operational Highlights are on the following pages.

# Significant Events for the Month of February 2020 Include:

## Financial/Budgetary/Business Administration

- MPR Bond Refinancing underway
- Fiscal Year 2020-2021 budget preparations underway

## **HR and Personnel**

 New DRAFT Job Descriptions for Ops and Maintenance Superintendent Positions and also the Permits/Business Administration Tech position created pursuant to the Districts Management Succession Plan. To be presented to Employees of Sanitary District No.5 of Marin County

## **Continuing Education and Safety Training**

• LO/TO safety refresher conducted.

## **Collection System Performance**

#### Main Plant Tiburon/Belvedere:

- Submitted No Spill report for month of January to RWQCB on CIWQS
- Pump station monthly preventive maintenance work orders being performed

#### **Paradise Cove:**

- Submitted No Spill report for month of January to RWQCB on CIWQS
- Pump station monthly preventive maintenance work order being performed

### **Treatment Plant Performance**

## **Paradise Cove:**

• Satisfactory- Looking into wet well lids for plant and off-line unit being prepped for upcoming coating.

#### **Main Plant:**

- Submitted January 2020 SMR and DMR to the RWQCB and annual P2 report
- Preventive Maintenance Work Orders being performed.
- Going through plant for upcoming fiscal year 2020/2021 budgeting.

# **Pollution Prevention Activities**

- CB attended P2 Monthly Meeting.
- P2 Annual Report submitted on CIWQS for 2019

## **Capital Improvement Projects**

- Design of Cove Road force main rehabilitation project underway. Meetings with Town and City scheduled.
- Review Emergency Generator control panel replacement quotes and exhaust stack replacement quote. Looking to get another estimate for the exhaust stack rehabilitation.(staff performed exhaust stack in house- saved district money staff report to be presented at April budget workshop)

.

## Glossary of Terms

- **B.O.D.** (Biochemical Oxygen Demand): Measurement of the effluent's capacity to consume dissolved oxygen to stabilize all remaining organic matter. The permit limits for our effluent for discharge into San Francisco bay require that we remove 85% influent B.O.D. and meet a weekly average of less than 45mg/l and a monthly average of less than 30 mg/l B.O.D.
- TSS (Total Suspended Solids): Measurement of suspended solids in the effluent. Our permit requires that we move at least 85% of the influent TSS and that the effluent limit is less than 45 mg/l as a weekly average and less than 30 mg/l as a monthly average.
- **Chlorine Residual:** The plant effluent is disinfected with hypochlorite (chlorine "bleach") and then the residual chlorine is neutralized with sodium bisulfite to protect the bay. The effluent chlorine residual limit is 0.0 mg/l which we monitor continuously.
- **pH:** pH is a measurement of acidity with pH 7.0 being neutral and higher pH values being basic and lower pH values being acidic. Our permit effluent pH must stay within the range of 6.0-9.0, which we monitor continuously.
- **Coliform:** Coliform bacteria are the indicator organism for determination of the efficiency of the disinfection process. The lab culture samples of our effluent and the presence of coliform is an indication that pathogenic organisms may be present. This is reported as MPN/100 (number of coliform bacteria in 100 milliliters sample).
- **Flow Through Bioassay:** A 96 hour test in which we test the toxicity of our effluent to tiny fish (sticklebacks) in a flow through tank to determine the survivability under continuous exposure to our effluent. Our permit requires that we maintain a 90<sup>th</sup> percentile survival of at least 70% and an 11 sample median survival of at least 90%. In layman's terms, this means that out of the last 11 samples only one bioassay may fall below 70% survival and the middle value when all 11 samples are placed in numerical order must be at least 90%.
- **Metals Analysis:** Our permit requires that we analyze our effluent for many different metals on a monthly basis. We have permit limits for some metals. The metals are stated as a daily max and a monthly average limit. The daily max limit is the number we cannot exceed on any sample and the monthly average applies to all samples collected in any month. (although usually we are only required to take one).
- **F.O.G. (Fats, oils and grease):** Quarterly we are required to monitor our effluent for Fats, Oils and Grease.

## Glossary of terms continued...

- Headworks: The point where all raw wastewater enters the treatment plant. In this
  building wastewater goes through 3 grinders to grind up all large objects that could
  possibly damage our influent and sludge pumps further down the treatment process.
- **Primary Sedimentation:** The next treatment process is a physical treatment process where solids that settle or float are removed and sent to the digesters for further processing.
- Activated Sludge: Next is the activate sludge process. This process is a biological
  wastewater treatment process that uses microorganisms to speed up the
  decomposition of wastes. When activated sludge is added to wastewater, the
  microorganisms feed and grow on waste particles in the wastewater. As the organisms
  grow and reproduce, more and more waste is removed, leaving the wastewater partially
  cleaned. To function efficiently, the mass of organisms needs a steady balance of food
  and oxygen. These tasks are closely monitored by the operations staff.
- Secondary Clarification: Next is secondary clarification, like primary sedimentation/clarification, this also is a physical treatment process where solids that settle or float are removed and sent to the next treatment process. The difference between Secondary Clarification and primary sedimentation is that the solids removed from the secondary clarifiers goes to 2 places. Some goes to waste to the DAFT and some goes back to the activated sludge process for further treatment. (Microorganisms must be returned to the activated sludge process to keep an equal balance of food and microorganisms).
- **DAFT (dissolved air floatation thickener):** Next is the DAFT. The dissolved air floatation thickening process uses air bubbles to thicken WAS(waste active sludge) solids removed from the secondary clarifier, by floating solids to the tank surface, where they are removed and sent to the digesters for final processing.
- **Sludge Digestion:** In the anaerobic digestion process, all the organic material removed from the primary sedimentation tanks and DAFT's are digested by anaerobic bacteria. The end products are methane, carbon dioxide, water and neutralized organic matter.
- Solids Handling: This is the process where all the neutralized sludge from the digester is finally treated. Sludge from the digester is pumped to the screw press where it is conditioned with a polymer (chemical that reacts with the sludge to remove the water from the sludge and bind the sludge particles together) in order to dewater the sludge and produce a dry cake for final disposal to the Redwood landfill.

## Glossary of terms continued...

- **Disinfection:** This is the end point for the wastewater- at this point wastewater flows through the chlorine contact tank. This contact tank allows for enough contact time for chlorine solution to disinfect the wastewater. Sodium bisulfite is introduced at the end of the tank to neutralize any residual chlorine to protect the bay.
- MLSS (mixed liquor suspended solids): Suspended solids in the mixed liquor of an aeration tank measured in mg/l
- MCRT (mean cell resident time): An expression of the average time that a microorganism will spend in the activated sludge process.
- **SVI (sludge volume index):** This is a calculation used to indicate the settling ability of activated sludge in the secondary clarifier.
- RAS (return activated sludge): The purpose of returning activated sludge, is to maintain a sufficient concentration of activated sludge in the aeration tank.
- WAS (waste activated sludge): To maintain a stable process, the amount of solids added each day to the activated sludge process are removed as WAS. We track this by our MCRT which averages 3 days
- TWAS (thickened waste activated sludge): The WAS is thickened in the DAFT and the thickened sludge is then pumped to the digester.
- MPN (most probable number): Concentrations of total coliform bacteria are reported as the most probable number. The MPN is not the absolute count of the bacteria but a statistical estimate of their concentration.
- Bio-solids: Anaerobic digested sludge is pumped to a screw press where excess water is removed to reduce the volume (and weight) thus producing an end result called biosolids.
- **Polymer:** Organic polymers are added to digested sludge to bring out the formation of larger particles by bridging to improve processing.

#### Wastewater Acronyms

**ACWA** Assoc of California Water Agencies American Public Works Association AWWA American Water Works Association **BAAQMD** Bay Area Air Quality Management District BACWA Bay Area Clean Water Agencies BAPPG: Bay Area Pollution Prevention Group CASA California Association of Sanitation Agencies CSDA California Special Districts Association CSRMA: CAAOS California Ambient Air Quality Standard California Sanitation Risk Management Authority **CalARP** California Accidental Release Prevention Program CARB California Air Resources Board CDO Cease and Desist Order CFCs Constituents of Emerging Concern **CEQA** California Environmental Quality Act **CIWQS** California Integrated Water Quality System CFR Code of Federal Regulations CMOM Capacity, Management, Operation and Maintenance CIWMB California Integrated Waste Management Board CPUC California Public Utilities Commission cso **Combined Sewer Overflow** CTR California Toxics Rule **CWA** Clean Water Act **CWAP** Clean Water Action Plan CWARA Clean Water Authority Restoration Act **CWFA** California Water Environment Association DHS **Dept of Health Services** DTSC **Dept of Toxic Substances Control EBEP Enclosed Bays and Estuaries Plan EDW Effluent Dominated Water body** EIS/EIR **Environmental Impact Statement/Report** FΡΑ **Environmental Protection Agency ERAF Educational Reserve Augmentation Fund ESMP Electronic Self-Monitoring Report GASB** FOG Fats, Oils and Grease **Government Accounting Standards Board ISWP** Inland Surface Waters Plan JPA Joint Powers Authority LAFCO **Local Agency Formation Commission** LOCC League of California Cities MACT Maximum Achievable Control Technology (air controls) MCL Maximum Contaminant Level MMP Mandatory Minimum Penalty MOU Memorandum of Understanding MUN Municipal Drinking Water Use NACWA National Association of Clean Water Agencies NGOs Non Governmental Organizations NOX Nitrogen Oxides **NPDES** Nat'l Pollutant Discharge Elimination System NRDC Natural Resources Defense Council NTR National Toxics Rule OWP: Office of Water Programs OSHA: Occupational Safety and Health Administration **PCBs** Poly Chlorinated Biphenyls Pharmaceutical and personal Care Products **POTWs Publicly Owned Treatment Works PPCPs** IX Western Region of EPA (CA, AZ, NV & HI) QA/QC Quality Assurance / Quality Control Region **RFP Request For Proposals** RMP Risk Management Program **RFQ Request For Qualifications RWQCB** Regional Water Quality Control Board State Implementation Policy (CTR/NTR criteria) SEP SIP **Supplementary Environmental Projects** SFEI: San Francisco Estuary Institute SRF State Revolving Fund SSO Sanitary Sewer Overflow SSMP Sewer System Management Plan **SWRCB** State Water Resources Control Board **TMDL** Total Maximum Daily Load WDR Waste Discharge Requirements

WERF

WMI

WRDA

WQBEL Agency

Water Environment Research Foundation

Water Quality Based Effluent Limitation

Watershed Management Initiative

Water Resource Development Act

WEF Water Environment Federation WET Whole Effluent Toxicity or Waste Extraction Test

WRFP Water Recycling Funding Program

WWTP Wastewater Treatment Plant

WWWIFA Water and Wastewater Infrastructure Financing

#### **ORDINANCE NO. 2014-02.**

#### SANITARY DISTRICT NO. 5 OF MARIN COUNTY

AN ORDINANCE REGULATING THE USE OF PUBLIC AND PRIVATE SEWERS AND DRAINS, THE INSTALLATION AND CONNECTION OF BUILDING SEWERS, THE INSTALLATION OF SEWER LATERALS AND PUBLIC SEWER MAIN EXTENSIONS, PROVIDING PERMITS AND FIXING FEES FOR THE INSTALLATION AND CONNECTION OF SANITARY SEWERS, REGULATING THE DISCHARGE OF WATERS AND WASTES INTO THE PUBLIC SEWER SYSTEM, AND PROVIDING PENALTIES FOR THE VIOLATION OF THE PROVISIONS THEREOF.

The Sanitary Board of Sanitary District No. 5 of Marin County, California, does ordain as follows:

#### ARTICLE I. DEFINITIONS

- Sec. 100. <u>District</u> shall mean Sanitary District No. 5 of Marin County, California.

  Sec. 101. <u>Town</u> shall mean the Town of Tiburon

  Sec. 102. <u>City</u> shall mean the City of Belvedere.

  Sec. 103. <u>County</u> shall mean the County of Marin, California.
- Sec. 105. <u>District Engineer</u> shall mean the Engineer appointed by and acting for the Board and shall be a Registered Civil Engineer.

**Board** shall mean the Sanitary Board of said District.

- Sec. 106. <u>District Inspector</u> shall mean the Inspector acting for the Board and may be a contractor hired by the District, the District Inspector or any other individual appointed by the District Manager.
  - Sec. 107. <u>District Secretary</u> shall mean the Secretary of the Board.

Sec. 104.

- Sec. 108. <u>Person</u> shall mean any human being, individual, firm, company, partnership, association, private or public or Municipal Corporation, the United States of America, the State of California, and any district, political subdivision, governmental agency and mandatory thereof.
- Sec. 109. <u>Permit</u> shall mean any written authorization required pursuant to this or any other regulation of District.
- Sec. 110. <u>Building</u> shall mean any structure or vessel used for human habitation or a place of business, recreation or other purpose containing sanitary facilities. For the purpose of

establishing the Basic Connection Charge, as herein provided, each Unit is deemed a separate Building.

- Sec. 111. <u>Applicant</u> shall mean the Person making application for a Permit and shall be the owner of premises to be served by the Sewer for which a Permit is requested, or his authorized agent.
- Sec. 112. <u>Contractor</u> shall mean an individual, firm, corporation, partnership or association duly licensed by the State of California to perform the type of work to be done under the Permit.
- Sec. 113. <u>Street</u> shall mean any public highway, road, street, avenue, alley, way, public place, public easement or right of way.
- Sec. 114. <u>Sewage Works</u> shall mean all facilities owned or controlled by District for collecting, pumping, treating and disposing of sewage.
- Sec. 115. <u>Sewage</u> shall mean any and all waste substances, liquid or solid, associated with human habitation or which contains or may be contaminated with human or animal excreta or excrement, offal, or any feculent matter.
- Sec. 116. <u>Industrial Waste</u> shall mean any and all liquid or solid waste substance, not Sewage, from any producing, manufacturing or processing operation of whatever nature.
  - Sec. 117. Sewer shall mean a pipe or conduit for carrying Sewage.
- Sec. 118. <u>Public Sewer</u> shall mean a Sewer lying within a Street and which is controlled by or under the jurisdiction of the District.
- Sec. 119. <u>Combined Sewer</u> shall mean a Sewer receiving both surface runoff and Sewage.
- Sec. 120. <u>Sanitary Sewer</u> shall mean a Sewer which carries Sewage and to which storm, surface and ground waters are not intentionally admitted.
- Sec. 121. <u>Storm Sewer or Storm Drain</u> shall mean a pipe or conduit which carries storm and surface or ground waters and drainage, but excludes Sewage and polluted Industrial Waste.
- Sec. 122. <u>Main Sewer</u> shall mean a Public Sewer designed to accommodate more than one Lateral Sewer.

Sec. 123. <u>Lateral Sewer</u> shall mean the portion of a Sewer lying within a Street connecting a Building Sewer to the Main Sewer.

Sec. 124. <u>Building Sewer</u> shall mean that portion of a Sewer beginning at the plumbing or drainage outlet of any Building or industrial facility and running to the property line or to a Private Sewer.

Sec. 125. Sec. 123. Side Lateral Sewer shall mean that portion of any Sewer beginning at the plumbing or drainage outlet of any Building or industrial facility and terminating at the Main Sewer-and includes the Building Sewer and Lateral Sewer together.

Sec. 126.Sec. 124. Private Sewer shall mean a Sewer serving one or more Buildings or industrial facilities that is not connected with a Public Sewer. Examples of Private Sewers include, but are not limited to: septic tanks, cesspools, anaerobic tanks, chemical processes, privies, privy vaults, seepage pits, and any other facility intended or used for the disposal of Sewage.

Sec. 127. Sec. 125. Outside Sewer shall mean a Sanitary Sewer beyond the limits of the District not subject to the control or jurisdiction of District.

Sec. 128. Sec. 126. Sewage Treatment Plant shall mean any arrangement of devices and structures used for treating Sewage.

Sec. 129.Sec. 127. Garbage shall include any or all of the following: garbage, swill, refuse, cans, bottles, papers, vegetable matter, carcasses of dead animals, offal, trash, rubbish and radioactive waste material.

Sec. 130. Sec. 128. Fixture Unit shall mean fixture unit load values for drainage piping and shall be computed from Chapter 4 of the 2013 California Uniform Plumbing Code adopted herein.

Sec. 131.Sec. 129. Unit shall mean the place of residence for a single family. When property is improved for multi-family purposes, it shall include the number of Units that the facilities thereon provide in number facilities for single families. When such improvements are for other than residential purposes, the number of Units shall be determined by dividing the total number of persons regularly using or occupying said premises by three. When said property is unimproved and subdivided, each single lot shall be a Unit. When unimproved property is not

subdivided, it shall be deemed to have the number of lots that would be allowed for the zoning district in which the property is located as provided in the general plan and zoning regulations of the Town, City, or County, as applicable. When said property is a trailer court, trailer park or mobile home park, it shall be deemed to have the number of Units for which spaces are provided.

Sec. 132. Sec. 130. Additional Definitions. For the purpose of this Ordinance additional terms not defined herein shall have the meaning indicated in Chapter 2 of the 2013 California Uniform Plumbing Code as adopted herein.

#### ARTICLE II. GENERAL PROVISIONS

- Sec. 201. <u>Rules and Regulations</u>. The following rules and regulations respecting Sewer construction and disposal of Sewage and drainage of Buildings and connection to the Sewage Works of the District are hereby adopted, and all work in respect thereto shall be performed as herein required and not otherwise.
- Sec. 202. <u>Purpose</u>. This Ordinance is intended to provide rules and regulations for the use and construction of Sewer facilities hereafter installed, altered or repaired within the District. This Ordinance shall not apply retroactively and, in the event of an alteration or repair hereafter made, it shall apply only to the new materials and methods used therein.
- Sec. 203. Short Title. This Ordinance shall be known as the "SANITARY CODE OF SANITARY DISTRICT NO. 5 OF MARIN COUNTY".
- Sec. 204. <u>Posting and Publication</u>. The adoption of this ordinance shall be entered in the minutes of the Board, shall be published once in the Ark, a newspaper of general circulation, printed and published in the District, within one (1) week following its passage and adoption, and shall take effect and be in force and effect immediately upon the expiration of one week of publication.
- Sec. 205. <u>Violation Unlawful</u>. Following the effective date of this Ordinance, it shall be unlawful for any Person to connect to, construct, install or provide, maintain and use any other means of Sewage disposal from any Building in the District except by connection to a Public Sewer in the manner provided in this Ordinance.
- Sec. 206. <u>Relief on Application</u>. When any Person by reason of special circumstances, is of the opinion that any provision of this Ordinance is unjust or inequitable as

applied to his premises, he may make written application to the Board, stating the special circumstances, citing the provision complained of, and requesting suspension or modification of that provision as applied to his premises.

If such application be approved, the Board may, by resolution, suspend or modify the provision complained of, as applied to such premises, to be effective as of the date of the application and continuing during the period of the special circumstances.

- Sec. 207. <u>Relief on Own Motion</u>. The Board may, on its own motion, find that by reason of special circumstances any provision of this Ordinance should be suspended or modified as applied to a particular premise and may, by resolution, order such suspension or modification for such premises during the period of such special circumstances, or any part thereof.
- Sec. 208. <u>District Inspector, Compensation</u>. The Board shall employ some fit and qualified person or persons to perform the duties of inspecting the installation, connection, maintenance and use of all Side Sewers, Public Sewers, Private Sewer and facilities in connection therewith in the District, to be known as the District Inspector.
- Sec. 209. <u>Permits and Fees</u>. No Public Sewer or other Sewage facility within a Street shall be installed, altered or repaired within the District until a Permit for the work has been obtained from the District and all fees paid in accordance with the requirements of Article IX of this Ordinance.

## ARTICLE III. USE OF PUBLIC SEWERS REQUIRED

- Sec. 301. <u>Disposal of Wastes</u>. It shall be unlawful for any Person to place, deposit, or permit to be deposited in any unsanitary manner upon public or private property within the District, or in any area under the jurisdiction of said District, any Sewage, Garbage, or other objectionable waste.
- Sec. 302. <u>Treatment of Wastes Required</u>. It shall be unlawful to discharge to any stream or watercourse any Sewage, industrial wastes, or other polluted waters, except where suitable treatment has been provided in accordance with provisions of this Ordinance.
- Sec. 303. <u>Unlawful Disposal</u>. Except as herein provided, it shall be unlawful to construct or maintain any Private Sewer.

- Sec. 304. Occupancy Prohibited. No Building, industrial facility or other structure shall be occupied until the owner of the premises has complied with all rules and regulations of District.
- Sec. 305. <u>Sewer Connection, When Mandatory</u>. Following the effective date of this Ordinance, it shall be unlawful for any person to connect to, construct, install, provide, maintain and use any other means of sewage disposal in said District, except connection with the Sewage Works of the District in the manner provided in this Ordinance.

#### ARTICLE IV. PRIVATE SEWAGE DISPOSAL

- Sec. 401. <u>Sewer Not Available</u>. Where a Public Sewer is not available to satisfy the provisions of Sec. 305, the <u>Building Lateral</u> Sewer shall be connected to a Private Sewer complying with the provisions of this Ordinance. A Public Sewer is available if a Main Sewer or <u>Lateral Sewer stub out</u> is located within 400 feet, as measured on a horizontal plane, from the closest edge of any Building on a property. However, a Public Sewer is not considered available if another parcel under separate ownership blocks access to the Main Sewer or <u>Lateral Sewer</u> stub out.
- Sec. 402. <u>Permit Required</u>. Before commencement of construction of a Private Sewer the owner shall first obtain a written Permit signed by the District Secretary. The application for such Permit shall be made on a form furnished by the District, which the Applicant shall supplement by any plans, specifications, and other information as deemed necessary by the District Secretary. A Permit and inspection fee shall be paid to the District at the time the application is filed in accordance with the provisions of this Ordinance.
- Sec. 403. <u>Inspection Required</u>. A permit for a Private Sewer shall not become effective until the installation is completed to the satisfaction of the District Inspector. He shall be allowed to inspect the work at any stage of construction and, in any event, the Applicant for the Permit shall notify the District Inspector when the work is ready for final inspection, and before any underground portions are covered. The final inspection shall be made within forty-eight (48) hours, Sundays and Holidays excluded, of the receipt of the notice by the District Inspector.

- Sec. 404. <u>Design Requirements</u>. The type, capacities, location and layout of a Private Sewer shall comply with all recommendations of the Department of Public Health of the State of California, the Health Officer of County, and any other applicable regulatory authority including, but not limited to, the Building Department of City, Town, or County, as applicable. No Permit shall be issued for any Private Sewer employing subsurface soil absorption facilities where the characteristics of the property do not indicate sufficient soil absorption qualities. No Private Sewer shall be permitted to discharge to any Public Sewer or any stream or watercourse.
- Sec. 405. <u>Abandonment of Facilities</u>. At such time as a Public Sewer becomes available to a property served by a Private Sewer, as defined in Section 401, a direct connection shall be made to the Public Sewer in compliance with the ordinances, rules and regulations of District, and any Private Sewer facilities shall be abandoned and filled with suitable material as determined by the District Inspector.
- Sec. 406. <u>Cost of Maintenance by Owner</u>. The owner shall operate and maintain the Private Sewer in a sanitary manner at all times, at no expense to the District.
- Sec. 407. <u>Additional Requirements</u>. No statement contained in this Article shall be construed to interfere with any additional requirements that may be imposed by any law, ordinance, rule or regulation or by the Health Officer of the County, the Building Inspector of City, Town, or County, or any other applicable regulatory authority..
- Sec. 408 Additional Enforcement Measures. In addition to all other authority the District has to enforce this and other ordinances and regulations, the District may seek to compel connection to an available Public Sewer as required by Sections 303 and 405, (1) as a condition on the issuance of a building permit for the real property where the proposed addition or improvement (or cumulative additions or improvements through multiple projects over the prior 3 years) has a value of \$50,000 or greater and (2) when the real property is offered for sale. The District shall notify the City, Town, and County of the connection requirement of Sections 303 and 405 so that issuance of a building permit for non-compliant real property may be conditioned upon connection to the Public Sewer and abandonment of the Private Sewer. If non-compliant real property is sold without connection to the Public Sewer and abandonment of the existing Private Sewer, the District may require the new owner of the property to connect to the Public

Sewer and abandon the Private Sewer.

#### ARTICLE V. UNIFORM PLUMBING CODE

Sec. 501. <u>Uniform Plumbing Code Adopted</u>. All that certain plumbing code, entitled, "California Plumbing Code 2013", based on the 2012 Uniform Plumbing Code, copies of which are on file in the office of the District for use and examination by the public, except such sections therein as are shown to be omitted, amended, or added thereto, in said copies, is hereby adopted as the UNIFORM PLUMBING CODE OF SANITARY DISTRICT NO. 5 OF MARIN COUNTY, to which reference is hereby made and is hereby adopted by reference as if set forth in full herein.

Sec. 502. <u>Administrative Authority</u>. Wherever the term "Administrative Authority" is used in the Uniform Plumbing Code of Sanitary District No. 5 of Marin County it shall be construed to mean only those persons duly authorized by the Board to administer the code as follows:

Administration of the code and enforcement of regulations thereof shall be under the direction of the Board.

Main Sewers and Lateral Sewers outside of the building plumbing and drainage system shall be inspected by the District Inspector.

The interpretation of technical provisions of this Ordinance, review of plans and specifications required thereby, determination of the suitability of alternate materials and types of construction and the development of rules and regulations covering unusual conditions not inconsistent with the requirements of this Ordinance, shall be made by the District Engineer.

#### ARTICLE VI. LATERAL SEWERS AND CONNECTIONS

Sec. 601. <u>Permit Required</u>. In accordance with Article IX of this Ordinance no person shall construct a Lateral Sewer or make a connection with any Public Sewer without first obtaining a written Permit from the District and paying all fees and connection charges as required therein. In addition all applicants shall provide proof that proposed Side Sewer has been reviewed by the appropriate City, Town, or County agency and that a valid permit for the construction and installation of such Side Sewer has been issued by such agency.

- Sec. 602. <u>Construction Requirements</u>. Construction of Lateral Sewers, when subject to the jurisdiction of District, shall be in accordance with the requirements of the Uniform Plumbing Code of Sanitary District No. 5 of Marin County and all other requirements of the District. Construction plans shall include recommended backfilling, type of backfill material and compaction of backfill as recommended by a licensed soils engineer.
- Sec. 603. <u>Minimum Size and Slope</u>. The minimum size of Sewers shall be in accordance with the Uniform Plumbing Code of Sanitary District No. 5 of Marin County and District Standard Specifications, as said code and specifications are heretofore or hereafter adopted by the District.
- Sec. 604. <u>Separate Sewers</u>. No two adjacent lots fronting on the same street shall be permitted to join in the use of the same <u>Side Lateral</u> Sewer. Every Building or industrial facility must be separately connected with a Public Sewer if such Public Sewer exists in the street upon which the property abuts or in an easement which will serve said property. However, one or more buildings located on property belonging to the same owner may be served with the same <u>Side Lateral</u> Sewer during the period of said ownership. Upon the subsequent subdivision and sale of a portion of said lot the portion not directly connected with such Public Sewer shall be separately so connected with a Public Sewer, and it shall be unlawful for the owner thereof to continue to use or maintain such indirect connection.
- Sec. 605. <u>Cleanouts</u>. Cleanouts in Sewers subject to the jurisdiction of the District shall be provided in accordance with the Uniform Plumbing Code of Sanitary District No. 5 of Marin County. Cleanouts shall be the same diameter as the Sewer. All cleanouts shall be maintained watertight and shall be constructed in accordance with the specifications established by the District.
- Sec. 606. <u>Sewer Too Low</u>. Whenever a <u>Building Lateral</u> Sewer is too low to permit gravity flow to the Public Sewer, Sewage carried by such <u>Building Lateral</u> Sewer shall be lifted by artificial means, approved by the District Engineer, and discharged to the Public Sewer at the expense of the owner.
- Sec. 607. <u>Connection to Public Sewer</u>. The connection of a <u>Building Lateral</u> sewer into the Public Sewer shall be made in accordance with the specifications for such connections

established by the District. The connection to the Public Sewer shall be made in the presence of the District Inspector or the District Engineer, and under his supervision and direction. Any damage to the Public Sewer shall be repaired at the cost of the applicant to the satisfaction of the District Inspector or District Engineer.

Sec. 608. <u>Protection of Excavation</u>. All excavations for a <u>Side-Lateral</u> Sewer installation shall be adequately guarded with barricades or lights so as to protect the public from hazard. Streets sidewalks, parkways and other property disturbed in the course of the work shall be restored in a manner satisfactory to the District, the City and the County, or any other person having jurisdiction thereover.

Sec. 609. <u>Maintenance of Side-Lateral Sewer</u>. <u>Side Lateral Lateral Sewers shall be maintained by the owner(s)</u> of the property(s) served thereby.

Sec. 610 <u>Lateral Sewer Inspection Upon Connection Permit Application</u>. As part of any Application for a connection Permit for residential and commercial structures, the owner shall provide the District with a current report and video, not older than one year, and conducted by a Licensed Contractor, of the entire Lateral Sewer serving the structure. The report and video shall include a written and graphic description of the owner's Lateral Sewer, and a compact disc containing photographs of any notable features of the Lateral Sewer. Based on the information contained in the report, the District may require repairs or modifications of the Lateral Sewer. <u>In the event that a Lateral Sewer is shared by multiple properties, the District will notify all of the aeffected properties of their shared responsibility of the Lateral Sewer, absent a maintenance agreement between the properties the property owners shall be jointly and severally liable for the repairs of the shared Lateral Sewer.</u>

Sec. 611. <u>Events Requiring a Lateral Sewer Inspection – All Properties</u>. A property owner shall have the Lateral Sewer of his property inspected and provide the District with a report and video as described in Section 610, and have any necessary repairs to the Sewer Lateral made, upon the occurrence of any of the following events:

(a) <u>Additions or Improvements</u>. Prior to the issuance of a County, City, or Town building permit for an addition or new improvement on the real property where said addition or improvements (or cumulative additions or improvements through multiple

projects over three (3) years) have a value of \$50,000 or greater. The District shall notify the City, Town, and County of this requirement so that issuance of a building permit is conditioned upon the requirement of a Lateral Sewer inspection and any necessary repairs.

- (b) Transfer of Property Title. Where the sale of any real property with Sewer improvements is proposed, the seller shall have the Lateral Sewer inspected prior to transfer of property title. The responsibility for any repair of a Lateral Sewer is an issue between the buyer and the seller. Should the seller fail to have the inspection conducted and any necessary repairs made prior to the sale of the property, the District shall require the new owner to conduct an inspection and/or make any necessary repairs to the Lateral Sewer.
- Where Lateral Sewer Connects to Main Sewer. Whenever the District is replacing or conducting a repair of a Main Sewer, or whenever the City, Town, or County is carrying out road resurfacing, on or near the road where the Lateral Sewer connects to the Main Sewer. When the work is being carried out by the District, the District will notify owners of the work and the need for an inspection and any necessary repair so that any remedial work on the Lateral Sewer can be completed prior to the construction. Where an owner refuses to have the inspection conducted, the District may conduct an inspection and the owner shall be responsible for the costs of such inspection. The District shall require the owner to carry out any necessary repairs.
- (d) <u>Exceptions</u>. The following are exceptions to the requirement for inspection described above:
- (i) An owner otherwise required to perform an inspection under Section 611 shall not be required to perform such inspection if the owner (or the owner's predecessor-in-interest) has originally installed or has replaced his property's Lateral Sewer within the twenty (20) years prior to the date of application for a building permit, listing the property for sale, or the road work or sewer repair.
- (ii) An owner otherwise required to perform an inspection under Section 611 shall not be required to perform such inspection if the owner has conducted such inspection and completed any necessary repairs within three (3) years prior to the date the inspection would otherwise be required.

- (iii) The owner shall provide proof of any prior Lateral Sewer replacement, inspection, and repair in the form of a certificate, paid bill, or other sufficient documentation that ensures such prior replacement, repair, or inspection. The form and content of the document or proof must be deemed sufficient by the District or its authorized representative
- Sec. 612 <u>Installation of Backflow Check Valve Device</u>. As part of any Application for a connection permit for residential and commercial structures, the owner shall install a backflow check valve device, approved by the District, on their Lateral Sewer within two (2) feet of the structure. Property owners shall own the backflow device and its maintenance and replacement shall be the sole obligation of the property owner and any successor in interest. Owners who choose not to install the device for any reason, including the owner's belief that the device is unnecessary or too difficult to install, must submit a letter to the District Manager for consideration. The letter will state the owner will hold the District harmless for any and all damages arising from the owner's sanitary sewer overflows/backflows.
- Sec. 613 Sanitary Sewer Lateral Overflows and Stoppages. The District has the authority and responsibility to mitigate all private lateral Sanitary Sewer overflows. Therefore, if a Sanitary Sewer overflow occurs, the District will first attempt to contact the owner(s) of the private Lateral Sewer, residential or commercial, before the District or its contractor clears or repairs the stoppage. If the District cannot contact the owner(s), the District or its contractor will attempt to clear or repair the overflow and will invoice the owner(s) for the work performed by the District or its contractor. When the Lateral Sewer is used by multiple residents, the owners of the Lateral Sewer will negotiate among themselves with respect to apportioning the cost of the clearing or repair. The District will be held harmless for the condition of all private sewer laterals as a result of the clearing or repair.

#### ARTICLE VII. PUBLIC SEWER CONSTRUCTION

Sec. 701. <u>Permit Required</u>. In accordance with Article IX of this Ordinance, no Person shall construct, extend or connect to any Public Sewer without first obtaining a written Permit from the District and paying all fees and connection charges and furnishing bonds as required therein. The provisions of this section requiring Permits shall not be construed to apply

to contractors constructing Sewers and appurtenances under contracts awarded and entered into by District.

Sec. 702. Plans, Profiles and Specifications Required. The Application for a Permit for Public Sewer construction shall be accompanied by complete plans, profiles and specifications, complying with all applicable ordinances, rules and regulations of District, prepared by a Registered Civil Engineer showing all details of the proposed work based on an accurate survey of the ground. Plans shall include recommended backfilling, type of backfill material and compaction of backfill as recommended by a licensed soils engineer. The Application, together with the plans, profiles and specifications shall be examined by the District Engineer who shall within ten (10) days approve them as filed or, require them to be modified as he deems necessary for proper installation. After examination by the District Engineer, the Application, plans, profiles and specifications shall be submitted to the Board at its next regular meeting for its consideration. When the Board, is satisfied that the proposed work is proper and the plans, profiles and specifications are sufficient and correct, it shall order the issuance of a Permit predicated upon the payment of all connection charges, fees and furnishing bonds as required by the District. The Permit shall prescribe such terms and conditions as the Board finds necessary in the public interest.

Sec. 703. <u>Subdivisions</u>. The requirements of Sections 701 and 702 of this Ordinance shall be fully complied with before any final subdivision map of properties lying in unincorporated areas within the District shall be approved by the Board. The final subdivision map shall provide for the dedication for public use of all streets, easements or rights of way in which public Sewer lines are to be constructed. If a final subdivision map of a tract is recorded and the work of constructing Sewers to serve the tract is not completed within the time limit allowed in the permit, the Sanitary Board may extend the time limit or may complete the work and take appropriate steps to enforce the provisions of the bond furnished by the subdivider.

Sec. 704. <u>Easements or Rights of Way</u>. In the event that an easement is required for the extension of the public Sewer or the making of connections, the Applicant shall procure and have accepted by the Board a proper easement or grant of right of way sufficient in law to allow the laying and maintenance of such extension or connection.

Sec. 705. <u>Persons Authorized to Perform Work</u>. Only properly licensed contractors shall be authorized to perform the work of Public Sewer construction within the District. All terms and conditions of the Permit issued by the District to the Applicant shall be binding on the contractor. The requirements of this section shall apply to Side Sewers installed concurrently with Public Sewer construction.

Sec. 706. <u>Grade Stakes</u>. Grade and line stakes shall be set by a Registered Civil Engineer prior to the start of work on any Public Sewer construction. The contractor shall be responsible for accurately transferring grades to grade bars and sewer invert.

Sec. 707. <u>Compliance with Local Regulations</u>. Any person constructing a Sewer within a Street shall comply with all state, County, City, and Town laws, ordinances, rules and regulations pertaining to the cutting of pavement, opening, barricading, lighting and protecting of trenches, backfilling and repaving thereof, and shall obtain all permits and pay all fees required by the agency and/or department having jurisdiction prior to the issuance of a Permit by the District.

Sec. 708. Protection of Excavation. The Applicant shall maintain such barriers, lights and signals as are necessary to give warning to the public at all times that a sewer is under construction and of each dangerous condition to be encountered as a result thereof. He shall also likewise protect the public in the use of the sidewalk against any such conditions in connection with the construction of the Sewer. Streets, sidewalks, parkways and other property disturbed in the course of the work shall be reinstalled in a manner satisfactory to the District, the City, the Town, and the County or any other person or entity having jurisdiction there over.

Sec. 709. <u>Design and Construction Standards</u>. Minimum standards for the design and construction of Sewers within the District and subject to the jurisdiction of the District shall be in accordance with the STANDARD SPECIFICATIONS AND DRAWINGS FOR SEWER CONSTRUCTION of 2014 heretofore or hereafter adopted by the District, copies of which are on file in the District office. The District Engineer may permit modifications or may require higher standards where unusual conditions are encountered.

"As-built" drawings showing the actual location of all mains, structures, Ys, laterals and cleanouts shall be filed with the District before final acceptance of the work.

Sec. 710. <u>Completion of Sewer Required</u>. Before any acceptance of any Sewer line by the District and prior to the admission of any Sewage into the system, the Sewer line shall be tested and shall be complete in full compliance with all requirements of the STANDARD SPECIFICATIONS AND DRAWINGS FOR SEWER CONSTRUCTION of 2014 and to the satisfaction of the District Engineer.

#### ARTICLE VIII. USE OF PUBLIC SEWERS

- Sec. 801. <u>Drainage into Sanitary Sewers Prohibited</u>. No leaders from roofs and no surface drains for rain water shall be connected to any Sanitary Sewer. No surface or subsurface drainage, rain water, storm water, seepage, cooling water or unpolluted industrial process waters shall be permitted to enter any Sanitary Sewer by any device or method whatsoever.
- Sec. 802. <u>Use of Storm Sewers Required</u>. Storm water and all other unpolluted drainage shall be discharged to such Sewers as are specifically designated as Combined Sewers or Storm Sewers, or to a natural outlet approved by the Town or City.
- Sec. 803. <u>Types of Wastes Prohibited</u>. Except as hereinafter provided, no person shall discharge or cause to be discharged any of the following described waters or wastes to any Public Sewer:
  - (a) Any liquid or vapor having a temperature higher than 150° F.
- (b) Any water or waste which may contain more than 100 parts per million, by weight, of fat, oil or grease.
- (c) Any gasoline, benzene, naptha, fuel oil or other flammable or explosive liquid, solid or gas.
- (d) Any Garbage that has not been shredded to such a degree that all particles will be carried freely under the flow conditions normally prevailing in Public Sewers, with no particle greater than one-half inch in any dimension.
- (e) Any ashes, cinders, sand, mud, straw, shavings, metal, glass, rags, feathers, tar, plastics, wood, paunch manure, or any other solid or viscous substance capable of causing obstruction to the flow in Sewers or other interference with the proper operation of the Sewage Works.

- (f) Any waters or wastes having a ph lower than 6.0 or higher than 8.0 or having any other corrosive property capable of causing damage or hazard to structures, equipment and personnel of the Sewage Works.
- (g) Any waters or wastes containing a toxic or poisonous substance in sufficient quantity to injure or interfere with any sewage treatment process, constitute a hazard to humans or animals, or create any hazard in the receiving waters of the Sewage Treatment Plant.
- (h) Any waters or wastes containing suspended solids of such character and quantity that unusual attention or expense is required to handle such materials at the sewage treatment plant.
- (i) Any noxious or malodorous gas or substance capable of creating a public nuisance.
  - (j) Any septic tank sludge.
- Sec. 804. <u>Interceptors Required</u>. Grease, oil and sand interceptors shall be provided when the District determines that they are necessary for the proper handling of liquid wastes containing grease in excessive amounts, or any flammable wastes, sand and other harmful ingredients; except that such interceptors shall not be required for buildings used for residential purposes. All interceptors shall be of a type and capacity approved by the District Engineer, and shall be so located as to be readily and easily accessible for cleaning and inspection.
- Sec. 805. <u>Maintenance of Interceptors</u>. All grease, oil and sand interceptors shall be maintained by the owner, at his expense, in continuously efficient operation at all times.
- Sec. 806. Preliminary Treatment of Wastes. The admission into the Public Sewers of any waters or wastes having (a) a 5 day Biochemical Oxygen Demand greater than 300 parts per million by weight, or (b) containing more than 350 parts per million by weight of suspended solids, or (c) containing any quantity of substance having the characteristics described in Section 803, or (d) having an average daily flow greater than two percent of the average daily Sewage flow of the District, shall be subject to the review and approval of the District Engineer. Where necessary in the opinion of the District Engineer, the owner shall provide, at his expense, such preliminary treatment as may be necessary to (a) reduce the Biochemical Oxygen Demand to 300 parts per million and the suspended solids to 350 parts per million by weight, or (b) reduce

objectionable characteristics or constituents to within the maximum limits provided for in Section 803, or (c) control the quantities and rates of discharge of such waters or wastes.

Plans, specifications, and any other pertinent information relating to proposed preliminary treatment facilities shall be submitted for the approval of the District Engineer, the Water Resources Control Board of the State of California, and any other agency with regulatory jurisdiction and no construction of such facilities shall be commenced until said approvals are obtained in writing.

Sec. 807. <u>Maintenance of Pretreatment Facilities</u>. Where preliminary treatment facilities are provided for any waters or wastes, they shall be maintained continuously in satisfactory and effective operation by the owner at his expense.

Sec. 808. <u>Control Manholes</u>. When required by the District Engineer, the owner of any property served by a <u>Side-Lateral</u> Sewer carrying industrial wastes shall install a suitable control manhole in the <u>Side-Lateral</u> Sewer to facilitate observation, sampling and measurement of wastes. Such manhole, when required, shall be accessibly and safely located, and shall be constructed in accordance with plans approved by the District Engineer. The manhole shall be installed by the owner at his expense, and shall be maintained by him so as to be safe and accessible at all times.

Sec. 809. <u>Measurements and Tests</u>. All measurements, tests, and analyses of the characteristics of waters and wastes to which reference is made in Sections 803 and 806 shall be determined in accordance with standard methods and shall be determined at the control manhole provided for in Section 808, or upon suitable samples taken at said control manhole. In the event that no special manhole has been required, the control manhole shall be considered to be the nearest downstream manhole in the Public Sewer to the point at which the <u>Side Lateral Sewer</u> is connected.

Sec. 810. Special Agreements - Private Facilities. No statement contained in this article shall be construed as preventing any special agreement or arrangement between the District and any industrial concern whereby an industrial waste of unusual strength or character may be accepted by the District for treatment, subject to payment therefor by the industrial concern and subject to such terms and conditions as might be required by District.

- Sec. 811. Special Agreements Public Facilities. No statement contained in this article shall be construed as preventing any special agreement or arrangement between the District and any other public corporation or entity, whereby the District undertakes to provide for the construction, acceptance, maintenance or operation of facilities for the collection, pumping or other means of transmission of sewage from the public agencies pursuant to any appropriate legal authorization or pursuant to cooperation, joint powers, or other similar agreement.
- Sec. 812. Swimming Pools. It shall be unlawful for any person to discharge the contents of a swimming pool into a Sanitary Sewer except in the manner specified herein. The size of pipe carrying discharge water shall not be larger than two inches and shall not be under a head to exceed twenty (20) feet. If the water is discharged by pumping, the rate of flow shall not exceed one hundred (100) gallons per minute. Each swimming pool discharging to a Sanitary Sewer shall be equipped with an approved separator to preclude any possibility of a backflow of Sewage into the swimming pool or piping system.

#### ARTICLE IX. PERMITS AND FEES

- Sec. 901. <u>Permit Required</u>. No unauthorized person shall uncover, make any connections with or opening into, use, alter, or disturb any Public Sewer or appurtenance or perform any work on any plumbing or drainage system under the jurisdiction of the District, including additions to or modifications of plumbing facilities within a building, without first obtaining a written Permit from the District.
- Sec. 902. Application for Permit. Any Person, legally entitled to apply for and receive a Permit, shall make such application on forms provided by the District for that purpose. He shall give a description of the character of the work proposed to be done and the location, ownership, occupancy and use of the premises in connection therewith. The District Engineer may require plans, specifications or drawings and such other information as he may deem necessary. If the District Engineer determines that the plans, specifications, drawings, descriptions or information furnished by the Applicant is in compliance with the ordinances, rules and regulations of the District, the Secretary shall issue the permit applied for upon payment of the required fees as hereinafter fixed.

Sec. 903. <u>Compliance with Permit</u>. After approval of the application, evidenced by the issuance of a Permit, no change shall be made in the location of the Sewer, the grade, materials or other details from those described in the Permit or as shown on the plans and specifications for which the Permit was issued, except with written permission from the District, the District Engineer, or other authorized representatives.

Sec. 904. Agreement. The Applicant's signature on an application for any Permit as set forth in Section 905 hereof, shall constitute an agreement to comply with all of the provisions, terms and requirements of this and other ordinances, rules and regulations of the District, and with the plans and specifications he has filed with his application, if any, together with such corrections or modifications as may be made or permitted by the District, if any. Such agreement shall be binding upon the Applicant and may be altered only by the District upon the written request for the alteration from the Applicant.

Sec. 905. Classes of Permits. There shall be six (6) classes of Permits, as follows:

- (a) Single family residential sewer Permit;
- (b) Trailer court and multiple dwelling sewer Permit;
- (c) Commercial, industrial, church, school, public and other user

sewer Permit:

- (d) Public sewer construction Permit;
- (e) Private sewage disposal Permit; and
- (f) Force main connection Permit.

Sec. 906. Fees - Annexation Charges. The owner or owners of lands within areas proposed to be annexed to the District shall deposit with the District Secretary a sum to be fixed by the District Secretary, prior to commencement of proceedings by the Board on the proposed annexation. The amount to be fixed by the District Secretary shall be in a sum estimated to equal the engineering, legal and publication costs and all other charges which may be incurred by the District in preparing and examining maps, legal descriptions, and other documents in relation thereto, and other expenses regularly incurred in connection therewith. Should the amount of the deposit exceed the costs incurred by the District the excess shall be refunded to the owner or owners following the conclusion of the final hearing on the proposed annexation. Should the

amounts of the deposit be insufficient to pay such costs incurred by the District the owner or owners shall advance such additional sums as shall be necessary to pay said costs prior to the final hearing on the proposed annexation.

Sec. 907. <u>Basic Connection Charge</u>. A basic connection charge is hereby established for the privileges of connecting to the Sanitary Sewer system of the District. Except as hereinafter provided, a separate basic charge shall be made for each Building. In the event of dispute as to whether a structure constitutes a new Building or an addition to an existing Building, the determination of the Sanitary Board shall be final.

Before any addition to or modification of plumbing facilities is undertaken which will result in a change in the number of plumbing fixtures by which the amount of the basic connection charge is calculated, as hereinafter set forth, a permit for such addition or modification shall first be obtained from the District upon payment to the District of an amount equal to the difference between the charge based upon the original number of units and that based upon the total number of original plus proposed units.

A Building which is accessory to a single family dwelling, such as a guest house or servants' quarters, is to be considered as a part of the single family dwelling rather than as a separate Building if such accessory Buildings are served by the same lateral as the single family dwelling.

The amount of charge shall be computed on the basis of the number of plumbing fixtures within or about each Building as said fixtures comprise fixture units. The number of fixture units shall be computed from Chapter 4 of the 2013 California Uniform Plumbing Code. The method of arriving at the charge per fixture unit and the application of a "diminishing use factor thereof is particularly set forth in Exhibit "A" attached hereto and incorporated by reference herein.

Sec. 908. <u>Fees - Connection Charges</u>. In addition to any other charges established by the ordinances, rules and regulations of the District, there shall be collected, prior to connection to the Sanitary Sewer system of the District, special connection charges, as follows:

(a) <u>Assessment Connection Charge</u>: For any parcel, Unit or lot, or part of said property, lying within the present boundaries of said District or hereafter annexed to said District, which abuts on or can be directly served by any existing Main Sewer or Sanitary Sewer

facilities of the District, constructed pursuant to special assessment proceedings, additional connection charges to be paid prior to the issuance of a Permit for connection in any such areas are hereby established as follows:

- assessment proceedings consist of collection mains, together with major interceptor mains and/or any other Sanitary Sewer facilities, an additional connection charge shall be collected, in a sum to be computed by the District Engineer, as said property's share of the cost of the existing Sewer facilities of the District to be used by said property. Said sum shall be the equivalent of the cost to similar properties within the District which have paid for said facilities so to be used. Said sum shall include all costs incident to the installation of such facilities, together with interest charges thereon. Said sum shall not include any amounts for which bonds of the District are then outstanding and to which said property is or shall become subject.
- (b) Special Connection Charge: For any parcel, Unit or lot, or part of said property which abuts on or can be directly served by any existing Main Sewer or Sanitary Sewer facilities of said District constructed pursuant to special agreement, wherein the District has agreed to reimburse to the party making the original installation a share of the cost of original construction attributable to parcels of property later connecting to said main or facilities, special connection charges in addition to any other charges established by the District, which must be paid prior to the issuance of a Permit for connection are hereby established as follows:
  - (i) Where said facilities constructed pursuant to special agreement consist of collection mains together with trunk mains and/or any other sanitary sewerage facility, an additional special connection charge shall be collected in a sum to be computed by the District Engineer as said property's share of the cost of the sewer mains and other Sanitary Sewer facility of the District, constructed pursuant to special agreement, to be used by said property. Said sum shall be equivalent to the pro rata share

of the cost of the installation made pursuant to the special agreement which would have been paid by said property for the facilities so to be used if said property had contributed its equitable share to the original cost of construction. Said sum shall include all costs incident to the installation of such mains and facilities.

- Sec. 909. <u>Special Connection Charges</u>. In addition to any other charges established herein, the District may establish special connection charges for any Sewer connection when, in the opinion of the Board, the circumstances of such connection necessitate the establishment of unusual conditions or necessitate the payment of charges over and above those established herein.
- Sec. 910. <u>Sewer Permit and Inspection Charges</u>. Permit and inspection charges are hereby established as follows:
- (a) <u>Single Family Residence</u>: A fee of Fifty Dollars (\$50.00) shall be paid to the District for inspecting each single family residential building sewer installation.
- (b) <u>Commercial, Industrial, Church, Trailer Court, Multiple Dwelling, School, Public and Other Users</u>: A fee of Fifty Dollars (\$50.00) per one hundred (100) lineal feet of Sewer for inspecting said Sewer installation shall be paid to the District for each Lateral Sewer installation serving commercial, industrial, church, trailer court, multiple dwelling, school, public and other users, with a minimum of One Hundred Dollars (\$100.00) for said inspection. Where such property is to be developed for commercial and industrial uses such as, in the opinion of the District Secretary, will necessitate the conduct of special analyses of the effect of the installation on the Sewage effluent, the Person seeking a Permit for such installation shall provide the District with any such analyses as the District may require at the sole cost and expense of the Person seeking such Permit.
- (c) <u>Public Sewer Construction Permit</u>: A fee of Fifty Dollars (\$50.00) per one hundred (100) lineal feet of Sewer for inspecting said Sewer installation, with a One Hundred Dollar (\$100.00) minimum inspection fee, shall be paid to the District for the issuance of a Permit and inspecting the installation of Public Sewer mains consisting of extensions of the existing Public Sewer facilities of the District. Should the District Secretary deem that the fee

provided herein is, or may be, inadequate to pay all of the costs and expenses of the District, he may decline to issue a Permit until the Board has reviewed the application for the Permit. The Board may determine that the Permit be subject to payment of fees in an amount fixed by the District in the estimated cost of all engineering, legal, inspection and other costs which may be incurred by the District required to insure compliance with this Ordinance and all other applicable rules and regulations. If the fee so collected shall be in excess of the actual costs to the District, any surplus shall be refunded to the Applicant, upon completion and satisfactory compliance with the Permit and all applicable rules and regulations. If the fee so established is less than the actual costs to the District the Applicant shall pay the excess costs to the District prior to acceptance of the Sewer facilities by the District.

- (d) <u>Connection to Force Main</u>: A fee shall be paid to the District for issuing a Permit and inspecting any work which includes connection of the Sewer to a force main under the jurisdiction of the District in the same manner as provided in Sec. 909(c) hereof.
- (e) <u>Additional Fees</u>: The above fees are for initial inspection only. If the Applicant has called for inspection and is not ready for inspection an additional fee of Fifty Dollars (\$50.00) per inspection for additional calls shall be paid.
- (f). <u>Administrative Fee</u>: An administrative fee of \$50 will be charged to each Applicant requesting a Permit. The administrative fee covers the District's cost to issue the permit, recording all information into the District's electronic database, review plans and specifications, and accounting and additional administrative duties required to issue a permit.
- Sec. 911. <u>Bond Public Sewer Construction</u>. Prior to the issuance of a Permit for Public Sewer construction the Applicant shall furnish to the District a faithful performance bond or cash in the amount of the total estimated cost of the work. Said bond shall be in the minimum amount of One Thousand Dollars (\$1000.00) and shall be secured by a surety or sureties satisfactory to the District. The cash deposit or faithful performance bond shall be conditioned upon the performance of the terms and conditions of the Permit and shall guarantee the correction of faulty workmanship and the replacement of defective materials for a period of one (1) year after the date of the District's acceptance of the work.

- Sec. 912. <u>Disposition of Fees</u>. All fees collected on behalf of the District shall be deposited with the District Secretary who shall place said funds in the depositary of the District.
- Sec. 913. <u>All Work to be Inspected</u>. All Sewer construction work, <u>Building Lateral</u> Sewers, plumbing and drainage systems shall be inspected by an Inspector of the District, the City, the Town, the County, as applicable, and any other agency or entity having jurisdiction there over, to insure compliance with any and all regulatory requirements. No Sewer shall be covered at any point until it has been inspected and passed for acceptance. No Sewer shall be connected either directly or indirectly to the District's Public Sewer system until the work covered by appropriate Permit has been completed, inspected and approved. All Sewers shall be tested for leakage in the presence of the appropriate Inspector and shall be cleaned of all debris accumulated from construction operations. If the test proves satisfactory, the Inspector shall issue a certificate of satisfactory completion.
- Sec. 914. <u>Notification</u>. It shall be the duty of the Person doing the work authorized by Permit to notify the office of the District in writing that said work is ready for inspection. Such notification shall be given not less than forty eight (48) hours before the work is to be inspected. It shall be the duty of the Person doing the work to make sure that the work will stand the tests required by the District before giving the above notification.
- Sec. 915. <u>Condemned Work</u>. When any work has been inspected and the work condemned and no certification of satisfactory completion given, a written notice to that effect shall be given instructing the owner of the premises, or the agent of such owner, to repair the Sewer or other work authorized by the Permit in accordance with the ordinances, rules and regulations of the District. An additional fee for re-inspection will be charged for each subsequent inspection. Said additional fee shall be in an amount sufficient to reimburse all District costs and expenses attributable to each re-inspection.
- Sec. 916. All Costs Paid by Owner. All costs and expenses incident to the installation and connection of any Sewer or other work for which a Permit has been issued shall be borne by the owner. The owner shall indemnify the District from any loss or damage that may directly or indirectly be occasioned by the work.

- Sec. 917. Outside Sewers. Permission shall not be granted to connect any lot or parcel of land outside the District to any Public Sewer in or under the jurisdiction of the District unless a Permit therefor is obtained. The Applicant shall first enter into a contract in writing whereby he shall bind himself, his heirs, successors and assigns to abide by all ordinances, rules and regulations in regard to the manner in which such Sewer shall be used, the manner of connecting therewith, and the plumbing and drainage in connection therewith and also shall agree to pay all fees required for securing the permit and a monthly fee in the amount set by the District for the privilege of using such Sewer.
- Sec. 918. <u>Permit Optional</u>. The granting of such permission for an outside Sewer in any event shall be optional with the Board.
- Sec. 919. Special Outside Agreements. Where special conditions exist relating to an outside Sewer, they shall be the subject of a special contract between the applicant and the District.
- Sec. 920. <u>Street Excavation Permit</u>. A separate Permit must be secured from the City, Town, or County, as applicable, or any other person or entity having jurisdiction there over by owners or contractors intending to excavate in a public street for the purpose of installing Sewers or making Sewer connections.
- Sec. 921. <u>Liability</u>. The District and its officers, agents and employees shall not be answerable for any liability or injury or death to any person or damage to any property arising during or growing out of the performance of any work by any such Applicant. The Applicant shall be answerable for, and shall save the District and its officers, agents and employees harmless from any liability imposed by law upon the District or its officers, agents or employees, including all costs, expenses, fees and interest incurred in defending same or in seeking to enforce this provision. Applicant shall be solely liable for any defects in the performance of his work or any failure which may develop therein.
- Sec. 922. <u>Time limit on Permits</u>. If work under a Permit be not commenced within six (6) months from the date of issuance or if after partial completion the work be discontinued for a period of one (1) year, the Permit shall thereupon become void and no further work shall be

done until a new Permit shall have been secured. A new fee shall be paid upon the issuance of said new Permit.

#### ARTICLE X. ENFORCEMENT

Sec. 1001. <u>Violation</u>. Any Person found to be violating any provision of this or any other ordinance, rule or regulation of the District, except Sections 710 and 1101 hereof, shall be served by the District Secretary or other authorized person with written notice stating the nature of the violation and providing a reasonable time limit for the satisfactory correction thereof. Said time limit shall be not less than two (2) nor more than seven (7) working days. The offender shall, within the period of time stated in such notice, permanently cease all violations. All persons shall be held strictly responsible for any and all acts of agents or employees done under the provisions of this or any other ordinance, rule or regulation of the District. Upon being notified by the District Secretary of any defect arising in any Sewer or of any violation of this Ordinance, the Person(s) having charge of said work shall immediately correct the same.

Sec. 1002. <u>Public Nuisance</u>. Continued habitation of any Building or continued operation of any industrial facility in violation of the provisions of this or any other ordinance, rule or regulation of the District is hereby declared to be a public nuisance. The District may cause proceedings to be brought for the abatement of the occupancy of the Building or industrial facility during the period of such violation.

Sec. 1003. <u>Disconnection</u>. As an alternative method of enforcing the provisions of this or any other ordinance, rule or regulation of the District, the District Engineer shall have the power to disconnect the user or subdivision from the Sewer system of the District. Upon disconnection the District Engineer shall estimate the cost of disconnection from and reconnection to the system, and such user shall deposit the cost, as estimated, of disconnection and reconnection before such user is reconnected to the system. The District Engineer shall refund any part of the deposit remaining after payment of all costs of disconnection and reconnection.

Sec. 1004. <u>Public Nuisance Abatement</u>. During the period of such disconnection, habitation of such premises by human beings shall constitute a public nuisance, whereupon the District shall cause proceedings to be brought for the abatement of the occupancy of said

premises by human beings during the period of such disconnection. In such event, and as a condition of reconnection, there is to be paid to the District a reasonable attorney's fee and cost of suit arising in said action.

Sec. 1005. <u>Means of Enforcement Only</u>. The District hereby declares that the foregoing procedures are established as a means of enforcement of the terms and conditions of its ordinances, rules and regulations, and not as a penalty.

Sec. 1006. Punishment for Violation of Prohibited Discharges: Misdemeanor. Section 6523 of the Health and Safety Code of the State of California provides that the violation of an ordinance, rule or regulation of a sanitary district by any person is a misdemeanor punishable by fine not to exceed One Thousand Dollars (\$1000), imprisonment not to exceed 30 days, or both. Each and every connection or occupancy in violation of the ordinances, rules and regulations of the District shall be deemed a separate violation and each and every day or part of a day a violation of the ordinance, rule or regulation continues shall be deemed a separate offence hereunder and shall be punishable as such.

Sec. 1007. <u>Liability for Violation</u>. Any person violating any of the provisions of the ordinances, rules or regulations of the District shall become liable to the District for any expense, loss or damage occasioned by the District by reason of such violation.

#### ARTICLE XI. MISCELLANEOUS PROVISIONS

Sec. 1101. <u>Protection from Damage</u>. No unauthorized person shall maliciously, willfully, or negligently break, damage, destroy, uncover, deface or tamper with any structure, appurtenance or equipment which is a part of the District Sewage Works. Any person violating this provision shall be subject to the penalties provided by law.

Sec. 1102. Powers and Authorities of Inspectors. The officers, inspectors, engineer and any duly authorized employees of the District shall wear or carry an official badge of office or other evidence establishing his position as such, and upon exhibiting the proper credentials and identification shall be permitted to enter in and upon any and all Buildings, industrial facilities and properties for the purposes of inspection, re-inspection, observation, measurement, sampling, testing or otherwise performing such duties as may be necessary in the enforcement of the provisions of the ordinances, rules and regulations of the District.,

Sec. 1103. <u>Separability</u>. If any section, subsection, sentence, clause or phrase of this Ordinance or the application thereof to any person or circumstance is for any reason held to be unconstitutional or invalid, such decision shall not affect the validity of the remaining portions of this Ordinance or the application of such provision to other persons or circumstances. The Board hereby declares that it would have passed this Ordinance or any section, subsection, sentence, clause or phrase hereof irrespective of the fact that any one or more sections, subsections, sentences, clauses or phrases be declared to be unconstitutional.

Sec. 1104. Repeal of. Inconsistent Ordinances. Ordinance Nos. 1, 2, 4, 4A, 5, 6, 7, 8, 12, 14, 70-01, 70-02, 73-01, 93-02, 96-01, 2007-02, and 2010-01 and any other ordinances or parts of ordinances inconsistent herewith are hereby repealed.

\* \* \* \* \* \* \* \*

I hereby certify that the foregoing is a full, true and correct copy of an ordinance passed and adopted at a regular meeting of the Sanitary Board of Sanitary District No. 5 of Marin County, California, duly held on the 18th day of December, 2014, by the following vote of the members thereof:

| AYES, in favor thereof, Directors:                   |   |
|--|---|
| NOES, Directors:                                     |   |
| ABSENT, Directors:                                   |   |
| Approved   | Attest:                                     |
| Catharine Benediktsson President, Board of Directors | John Carapiet Secretary, Board of Directors |

# SANITARY DISTRICT NO. 5 OF MARIN COUNTY SANITARY CODE

# EXHIBIT "A" SCHEDULE OF BASIC CONNECTION CHARGES

Enter table with the total fixture units per building computed from the Uniform Plumbing Code of Sanitary District No. 5 of Marin County. The corresponding amount is the basic connection charge.

The connection charge for total fixture units of more than 900 is computed at the same rate of charge as those in the table and may be obtained at the offices of the District.

#### **TABLE OF CONTENTS**



## SANITARY DISTRICT No. 5 OF MARIN COUNTY Taxable Advance Refunding all 2012 Revenue Bonds Private Placement - California Bank & Trust Lender Callable anytime with 30 day's written notice FINAL PRICING

Item #6

| Report                       | Page |
|------------------------------|------|
| Sources and Uses of Funds    | 1    |
| Summary of Refunding Results | 2    |
| Savings                      | 3    |
| Savings By Maturity          | 4    |
| Bond Pricing                 | 5    |
| Bond Summary Statistics      | 6    |
| Bond Debt Service            | 7    |
| Summary of Bonds Refunded    | 9    |
| Escrow Requirements          | 10   |
| Escrow Cash Flow             | 11   |
| Escrow Cost                  | 12   |
| Escrow Descriptions          | 13   |
| Escrow Statistics            | 14   |
| Escrow Sufficiency           | 15   |
| Prior Bond Debt Service      | 16   |
| Proof of Arbitrage Yield     | 17   |
| Form 8038 Statistics         | 18   |





Dated Date 03/26/2020 Delivery Date 03/26/2020

| Bond Proceeds:                  |                              |
|---------------------------------|------------------------------|
| Par Amount                      | 7,900,000.00                 |
|                                 | 7,900,000.00                 |
| Uses:                           |                              |
| Refunding Escrow Deposits:      |                              |
| Cash Deposit                    | 162,975.29                   |
| SLGS Purchases                  | 7,641,854.00<br>7,804,829.29 |
|                                 | 7,004,029.23                 |
| Cost of Issuance:               |                              |
| Bond Counsel                    | 35,000.00                    |
| Municipal Advisor               | 40,000.00                    |
| Placement Agent                 | 15,000.00                    |
| Escrow Verification Escrow Bank | 2,000.00<br>1,000.00         |
| Escrow Bank Counsel             | 750.00                       |
| Eddiow Barin Gdanied            | 93,750.00                    |
|                                 | ,                            |
| Other Uses of Funds:            |                              |
| Rounding Amount                 | 1,420.71                     |
|                                 | 7,900,000.00                 |



#### **SUMMARY OF REFUNDING RESULTS**

| Dated Date  | 03/26/2020  |
|---|---|
| Delivery Date   | 03/26/2020  |
| Arbitrage yield   | 2.479962%   |
| Escrow yield  | 0.390745%   |
| Value of Negative Arbitrage   | 221,624.86  |
| Bond Par Amount True Interest Cost Net Interest Cost All-In TIC Average Coupon Average Life | 7,900,000.00<br>2.479962%<br>2.480000%<br>2.692971%<br>2.480000%<br>6.239 |
| Par amount of refunded bonds  | 7,205,000.00  |
| Average coupon of refunded bonds  | 4.899038%   |
| Average life of refunded bonds  | 6.547   |
| PV of prior debt to 03/26/2020 @ 2.479962%  | 8,385,621.71  |
| Net PV Savings  | 487,042.42  |
| Percentage savings of refunded bonds  | 6.759784%   |





| Date       | Prior<br>Debt Service | Refunding<br>Debt Service | Refunding<br>Receipts | Refunding<br>Net Cash Flow | Savings     | Annual<br>Savings | Present Value<br>to 03/26/2020<br>@ 2.4799616% |
|------------|-----------------------|---------------------------|-----------------------|----------------------------|-------------|-------------------|--|
| 03/26/2020 |                       |                           | 1,420.71              | -1,420.71                  | 1,420.71    |                   | 1,420.71                                       |
| 04/01/2020 | 162,975.00            |                           |                       |                            | 162,975.00  |                   | 162,919.22                                     |
| 10/01/2020 | 642,975.00            | 760,681.11                |                       | 760,681.11                 | -117,706.11 | 46,689.60         | -116,224.66                                    |
| 04/01/2021 | 158,175.00            | 89,776.00                 |                       | 89,776.00                  | 68,399.00   |                   | 66,710.93                                      |
| 10/01/2021 | 648,175.00            | 669,776.00                |                       | 669,776.00                 | -21,601.00  | 46,798.00         | -20,809.85                                     |
| 04/01/2022 | 150,825.00            | 82,584.00                 |                       | 82,584.00                  | 68,241.00   |                   | 64,936.44                                      |
| 10/01/2022 | 655,825.00            | 677,584.00                |                       | 677,584.00                 | -21,759.00  | 46,482.00         | -20,451.73                                     |
| 04/01/2023 | 143,250.00            | 75,206.00                 |                       | 75,206.00                  | 68,044.00   |                   | 63,172.61                                      |
| 10/01/2023 | 663,250.00            | 685,206.00                |                       | 685,206.00                 | -21,956.00  | 46,088.00         | -20,134.47                                     |
| 04/01/2024 | 130,250.00            | 67,642.00                 |                       | 67,642.00                  | 62,608.00   |                   | 56,710.66                                      |
| 10/01/2024 | 675,250.00            | 692,642.00                |                       | 692,642.00                 | -17,392.00  | 45,216.00         | -15,560.82                                     |
| 04/01/2025 | 116,625.00            | 59,892.00                 |                       | 59,892.00                  | 56,733.00   |                   | 50,137.95                                      |
| 10/01/2025 | 691,625.00            | 699,892.00                |                       | 699,892.00                 | -8,267.00   | 48,466.00         | -7,216.50                                      |
| 04/01/2026 | 102,250.00            | 51,956.00                 |                       | 51,956.00                  | 50,294.00   |                   | 43,365.35                                      |
| 10/01/2026 | 702,250.00            | 706,956.00                |                       | 706,956.00                 | -4,706.00   | 45,588.00         | -4,007.99                                      |
| 04/01/2027 | 87,250.00             | 43,834.00                 |                       | 43,834.00                  | 43,416.00   |                   | 36,523.50                                      |
| 10/01/2027 | 717,250.00            | 713,834.00                |                       | 713,834.00                 | 3,416.00    | 46,832.00         | 2,838.50                                       |
| 04/01/2028 | 71,500.00             | 35,526.00                 |                       | 35,526.00                  | 35,974.00   |                   | 29,526.18                                      |
| 10/01/2028 | 736,500.00            | 725,526.00                |                       | 725,526.00                 | 10,974.00   | 46,948.00         | 8,896.75                                       |
| 04/01/2029 | 54,875.00             | 26,970.00                 |                       | 26,970.00                  | 27,905.00   |                   | 22,345.82                                      |
| 10/01/2029 | 749,875.00            | 731,970.00                |                       | 731,970.00                 | 17,905.00   | 45,810.00         | 14,162.39                                      |
| 04/01/2030 | 37,500.00             | 18,228.00                 |                       | 18,228.00                  | 19,272.00   |                   | 15,056.95                                      |
| 10/01/2030 | 767,500.00            | 743,228.00                |                       | 743,228.00                 | 24,272.00   | 43,544.00         | 18,731.12                                      |
| 04/01/2031 | 19,250.00             | 9,238.00                  |                       | 9,238.00                   | 10,012.00   |                   | 7,631.80                                       |
| 10/01/2031 | 789,250.00            | 754,238.00                |                       | 754,238.00                 | 35,012.00   | 45,024.00         | 26,361.55                                      |
|            | 9,674,450.00          | 9,122,385.11              | 1,420.71              | 9,120,964.40               | 553,485.60  | 553,485.60        | 487,042.42                                     |

#### **Savings Summary**

| PV of savings from cash flow | 487,042.42 |
|------------------------------|------------|
| Net PV Savings               | 487,042.42 |





| Bond               | Maturity<br>Date | Interest<br>Rate | Par<br>Amount | Adjusted<br>Savings | Adjusted<br>Savings<br>Percent |
|--------------------|------------------|------------------|---------------|---------------------|--------------------------------|
| 2/16/12: 2012 Reve | nue Bonds, 2012: |                  |               |                     |                                |
| SERIAL             | 10/01/2020       | 2.000%           | 480,000.00    | -11,346.00          | -2.364%                        |
|                    | 10/01/2021       | 3.000%           | 490,000.00    | -21,894.44          | -4.468%                        |
|                    | 10/01/2022       | 3.000%           | 505,000.00    | -20,081.13          | -3.976%                        |
| TERM31             | 10/01/2023       | 5.000%           | 520,000.00    | 924.44              | 0.178%                         |
|                    | 10/01/2024       | 5.000%           | 545,000.00    | 13,333.05           | 2.446%                         |
|                    | 10/01/2025       | 5.000%           | 575,000.00    | 26,794.13           | 4.660%                         |
|                    | 10/01/2026       | 5.000%           | 600,000.00    | 40,916.27           | 6.819%                         |
|                    | 10/01/2027       | 5.000%           | 630,000.00    | 56,235.90           | 8.926%                         |
|                    | 10/01/2028       | 5.000%           | 665,000.00    | 73,030.21           | 10.982%                        |
|                    | 10/01/2029       | 5.000%           | 695,000.00    | 90,263.81           | 12.988%                        |
|                    | 10/01/2030       | 5.000%           | 730,000.00    | 109,094.00          | 14.944%                        |
|                    | 10/01/2031       | 5.000%           | 770,000.00    | 129,772.18          | 16.854%                        |
|                    |                  |                  | 7,205,000.00  | 487,042.42          |                                |





| Bond Component        | Maturity<br>Date           | Amount    | Rate       | Yield       | Price   |
|-----------------------|----------------------------|-----------|------------|-------------|---------|
| — Bond Component      | Date                       | Amount    | Nate       | rieiu       | FIICE   |
| Taxable Serial Bonds: |                            |           |            |             |         |
|                       | 10/01/2020                 | 660,000   | 2.480%     | 2.480%      | 100.000 |
|                       | 10/01/2021                 | 580,000   | 2.480%     | 2.480%      | 100.000 |
|                       | 10/01/2022                 | 595,000   | 2.480%     | 2.480%      | 100.000 |
|                       | 10/01/2023                 | 610,000   | 2.480%     | 2.480%      | 100.000 |
|                       | 10/01/2024                 | 625,000   | 2.480%     | 2.480%      | 100.000 |
|                       | 10/01/2025                 | 640,000   | 2.480%     | 2.480%      | 100.000 |
|                       | 10/01/2026                 | 655,000   | 2.480%     | 2.480%      | 100.000 |
|                       | 10/01/2027                 | 670,000   | 2.480%     | 2.480%      | 100.000 |
|                       | 10/01/2028                 | 690,000   | 2.480%     | 2.480%      | 100.000 |
|                       | 10/01/2029                 | 705,000   | 2.480%     | 2.480%      | 100.000 |
|                       | 10/01/2030                 | 725,000   | 2.480%     | 2.480%      | 100.000 |
|                       | 10/01/2031                 | 745,000   | 2.480%     | 2.480%      | 100.000 |
|                       |                            | 7,900,000 |            |             |         |
| <b>-</b>              | <b>-</b> .                 |           |            |             |         |
| Dated                 |                            |           | 03/26/2020 |             |         |
|                       | ry Date                    |           | 03/26/2020 |             |         |
| First C               | oupon                      | •         | 10/01/2020 |             |         |
| Par An<br>Origina     | nount<br>al Issue Discount | 7,9       | 900,000.00 |             |         |
| Produc<br>Under       | ction<br>writer's Discount | 7,9       | 900,000.00 | 100.000000% |         |
|                       | ase Price<br>ed Interest   | 7,9       | 900,000.00 | 100.000000% |         |
| Net Pr                | oceeds                     | 7,9       | 900,000.00 |             |         |





| Dated Date   | 03/26/2020   |
|--|--|
| Delivery Date  | 03/26/2020   |
| First Coupon   | 10/01/2020   |
| Last Maturity  | 10/01/2031   |
| Arbitrage Yield  | 2.479962%  |
| True Interest Cost (TIC)   | 2.479962%  |
| Net Interest Cost (NIC)  | 2.480000%  |
| All-In TIC   | 2.692971%  |
| Average Coupon   | 2.480000%  |
| Average Life (years)   | 6.239  |
| Weighted Average Maturity (years)  | 6.239  |
| Duration of Issue (years)  | 5.690  |
| Par Amount Bond Proceeds Total Interest Net Interest Bond Years from Dated Date Bond Years from Delivery Date Total Debt Service Maximum Annual Debt Service Average Annual Debt Service | 7,900,000.00<br>7,900,000.00<br>1,222,385.11<br>1,222,385.11<br>49,289,722.22<br>49,289,722.22<br>9,122,385.11<br>763,476.00<br>792,294.00 |
| Underwriter's Fees (per \$1000)<br>Average Takedown<br>Other Fee   |  |
| Total Underwriter's Discount   |  |

**Average** Par **Average** Average Maturity PV of 1 bp Price **Bond Component** Value Coupon Date change Life 7,900,000.00 2.480% 6.239 06/21/2026 4,410.40 Taxable Serial Bonds 100.000 7,900,000.00 6.239 4,410.40 All-In Arbitrage TIC TIC Yield Par Value 7,900,000.00 7,900,000.00 7,900,000.00 + Accrued Interest + Premium (Discount) - Underwriter's Discount - Cost of Issuance Expense -93,750.00 - Other Amounts

7,900,000.00

03/26/2020

2.479962%

Target Value

**Target Date** 

Yield

Bid Price

7,900,000.00

03/26/2020

2.479962%

100.000000

7,806,250.00

03/26/2020

2.692971%





Dated Date 03/26/2020 Delivery Date 03/26/2020

| Period<br>Ending | Principal | Coupon | Interest     | Debt Service | Bond<br>Balance | Total<br>Bond Value |
|------------------|-----------|--------|--------------|--------------|-----------------|---------------------|
| 10/01/2020       | 660,000   | 2.480% | 100,681.11   | 760,681.11   | 7,240,000       | 7,240,000           |
| 10/01/2021       | 580,000   | 2.480% | 179,552.00   | 759,552.00   | 6,660,000       | 6,660,000           |
| 10/01/2022       | 595,000   | 2.480% | 165,168.00   | 760,168.00   | 6,065,000       | 6,065,000           |
| 10/01/2023       | 610,000   | 2.480% | 150,412.00   | 760,412.00   | 5,455,000       | 5,455,000           |
| 10/01/2024       | 625,000   | 2.480% | 135,284.00   | 760,284.00   | 4,830,000       | 4,830,000           |
| 10/01/2025       | 640,000   | 2.480% | 119,784.00   | 759,784.00   | 4,190,000       | 4,190,000           |
| 10/01/2026       | 655,000   | 2.480% | 103,912.00   | 758,912.00   | 3,535,000       | 3,535,000           |
| 10/01/2027       | 670,000   | 2.480% | 87,668.00    | 757,668.00   | 2,865,000       | 2,865,000           |
| 10/01/2028       | 690,000   | 2.480% | 71,052.00    | 761,052.00   | 2,175,000       | 2,175,000           |
| 10/01/2029       | 705,000   | 2.480% | 53,940.00    | 758,940.00   | 1,470,000       | 1,470,000           |
| 10/01/2030       | 725,000   | 2.480% | 36,456.00    | 761,456.00   | 745,000         | 745,000             |
| 10/01/2031       | 745,000   | 2.480% | 18,476.00    | 763,476.00   |                 |                     |
|                  | 7,900,000 |        | 1,222,385.11 | 9,122,385.11 |                 |                     |





Dated Date 03/26/2020 Delivery Date 03/26/2020

| Period<br>Ending | Principal | Coupon | Interest     | Debt Service | Annual<br>Debt Service | Bond<br>Balance | Total<br>Bond Value |
|------------------|-----------|--------|--------------|--------------|------------------------|-----------------|---------------------|
| 03/26/2020       |           |        |              |              |                        | 7,900,000       | 7,900,000           |
| 10/01/2020       | 660,000   | 2.480% | 100,681.11   | 760,681.11   | 760,681.11             | 7,240,000       | 7,240,000           |
| 04/01/2021       | •         |        | 89,776.00    | 89,776.00    |                        | 7,240,000       | 7,240,000           |
| 10/01/2021       | 580,000   | 2.480% | 89,776.00    | 669,776.00   | 759,552.00             | 6,660,000       | 6,660,000           |
| 04/01/2022       | •         |        | 82,584.00    | 82,584.00    |                        | 6,660,000       | 6,660,000           |
| 10/01/2022       | 595,000   | 2.480% | 82,584.00    | 677,584.00   | 760,168.00             | 6,065,000       | 6,065,000           |
| 04/01/2023       | •         |        | 75,206.00    | 75,206.00    |                        | 6,065,000       | 6,065,000           |
| 10/01/2023       | 610,000   | 2.480% | 75,206.00    | 685,206.00   | 760,412.00             | 5,455,000       | 5,455,000           |
| 04/01/2024       | •         |        | 67,642.00    | 67,642.00    |                        | 5,455,000       | 5,455,000           |
| 10/01/2024       | 625,000   | 2.480% | 67,642.00    | 692,642.00   | 760,284.00             | 4,830,000       | 4,830,000           |
| 04/01/2025       | •         |        | 59,892.00    | 59,892.00    |                        | 4,830,000       | 4,830,000           |
| 10/01/2025       | 640,000   | 2.480% | 59,892.00    | 699,892.00   | 759,784.00             | 4,190,000       | 4,190,000           |
| 04/01/2026       |           |        | 51,956.00    | 51,956.00    |                        | 4,190,000       | 4,190,000           |
| 10/01/2026       | 655,000   | 2.480% | 51,956.00    | 706,956.00   | 758,912.00             | 3,535,000       | 3,535,000           |
| 04/01/2027       |           |        | 43,834.00    | 43,834.00    |                        | 3,535,000       | 3,535,000           |
| 10/01/2027       | 670,000   | 2.480% | 43,834.00    | 713,834.00   | 757,668.00             | 2,865,000       | 2,865,000           |
| 04/01/2028       |           |        | 35,526.00    | 35,526.00    |                        | 2,865,000       | 2,865,000           |
| 10/01/2028       | 690,000   | 2.480% | 35,526.00    | 725,526.00   | 761,052.00             | 2,175,000       | 2,175,000           |
| 04/01/2029       |           |        | 26,970.00    | 26,970.00    |                        | 2,175,000       | 2,175,000           |
| 10/01/2029       | 705,000   | 2.480% | 26,970.00    | 731,970.00   | 758,940.00             | 1,470,000       | 1,470,000           |
| 04/01/2030       |           |        | 18,228.00    | 18,228.00    |                        | 1,470,000       | 1,470,000           |
| 10/01/2030       | 725,000   | 2.480% | 18,228.00    | 743,228.00   | 761,456.00             | 745,000         | 745,000             |
| 04/01/2031       | •         |        | 9,238.00     | 9,238.00     | •                      | 745,000         | 745,000             |
| 10/01/2031       | 745,000   | 2.480% | 9,238.00     | 754,238.00   | 763,476.00             | ,               | ,                   |
|                  | 7,900,000 |        | 1,222,385.11 | 9,122,385.11 | 9,122,385.11           |                 |                     |





| Bond            | Maturity<br>Date       | Interest<br>Rate | Par<br>Amount | Call<br>Date | Call<br>Price |
|-----------------|------------------------|------------------|---------------|--------------|---------------|
| 2/16/12: 2012 R | levenue Bonds, SERIAL: |                  |               |              |               |
|                 | 10/01/2020             | 2.000%           | 480,000.00    |              |               |
|                 | 10/01/2021             | 3.000%           | 490,000.00    |              |               |
|                 | 10/01/2022             | 3.000%           | 505,000.00    | 10/01/2021   | 100.000       |
|                 |                        |                  | 1,475,000.00  |              |               |
| 2/16/12: 2012 R | evenue Bonds, TERM31   | :                |               |              |               |
|                 | 10/01/2023             | 5.000%           | 520,000.00    | 10/01/2021   | 100.000       |
|                 | 10/01/2024             | 5.000%           | 545,000.00    | 10/01/2021   | 100.000       |
|                 | 10/01/2025             | 5.000%           | 575,000.00    | 10/01/2021   | 100.000       |
|                 | 10/01/2026             | 5.000%           | 600,000.00    | 10/01/2021   | 100.000       |
|                 | 10/01/2027             | 5.000%           | 630,000.00    | 10/01/2021   | 100.000       |
|                 | 10/01/2028             | 5.000%           | 665,000.00    | 10/01/2021   | 100.000       |
|                 | 10/01/2029             | 5.000%           | 695,000.00    | 10/01/2021   | 100.000       |
|                 | 10/01/2030             | 5.000%           | 730,000.00    | 10/01/2021   | 100.000       |
|                 | 10/01/2031             | 5.000%           | 770,000.00    | 10/01/2021   | 100.000       |
|                 |                        |                  | 5,730,000.00  |              |               |
|                 |                        |                  | 7,205,000.00  |              |               |





Dated Date 03/26/2020 Delivery Date 03/26/2020

| _ | Period<br>Ending | Principal  | Interest   | Principal<br>Redeemed | Total        |
|---|------------------|------------|------------|-----------------------|--------------|
|   | 04/01/2020       |            | 162,975.00 |                       | 162,975.00   |
|   | 10/01/2020       | 480,000.00 | 162,975.00 |                       | 642,975.00   |
|   | 04/01/2021       |            | 158,175.00 |                       | 158,175.00   |
|   | 10/01/2021       | 490,000.00 | 158,175.00 | 6,235,000.00          | 6,883,175.00 |
|   |                  | 970,000.00 | 642,300.00 | 6,235,000.00          | 7,847,300.00 |





| Date       | Principal    | Interest  | Net Escrow<br>Receipts | PV<br>Factor | Present Value<br>to 03/26/2020<br>@ 0.3907451% |
|------------|--------------|-----------|------------------------|--------------|--|
| 10/01/2020 | 627,564.00   | 15,411.22 | 642,975.22             | 0.997995974  | 641,686.68                                     |
| 04/01/2021 | 144,512.00   | 13,663.42 | 158,175.42             | 0.996049965  | 157,550.62                                     |
| 10/01/2021 | 6,869,778.00 | 13,396.07 | 6,883,174.07           | 0.994107751  | 6,842,616.70                                   |
|            | 7,641,854.00 | 42,470.71 | 7,684,324.71           |              | 7,641,854.00                                   |

#### **Escrow Cost Summary**

| Purchase date                | 03/26/2020   |
|------------------------------|--------------|
| Purchase cost of securities  | 7,641,854.00 |
| Target for yield calculation | 7.641.854.00 |





| Type of  | Maturity   | Par       | Rate   | Total        |
|----------|------------|-----------|--------|--------------|
| Security | Date       | Amount    |        | Cost         |
| SLGS     | 10/01/2020 | 627,564   | 0.400% | 627,564.00   |
| SLGS     | 04/01/2021 | 144,512   | 0.370% | 144,512.00   |
| SLGS     | 10/01/2021 | 6,869,778 | 0.390% | 6,869,778.00 |
|          |            | 7,641,854 |        | 7,641,854.00 |

| Purchase<br>Date | Cost of<br>Securities | Cash<br>Deposit | Total<br>Escrow Cost | Yield     |
|------------------|-----------------------|-----------------|----------------------|-----------|
| 03/26/2020       | 7,641,854             | 162,975.29      | 7,804,829.29         | 0.390745% |
|                  | 7,641,854             | 162,975.29      | 7,804,829.29         |           |





|              | Type of<br>Security | Type of SLGS | Maturity<br>Date | First Int<br>Pmt Date | Par<br>Amount | Rate   | Max<br>Rate | Total<br>Cost |
|--------------|---------------------|--------------|------------------|-----------------------|---------------|--------|-------------|---------------|
| Mar 26, 2020 | 0:                  |              |                  |                       |               |        |             |               |
| ,            | SLGS                | Certificate  | 10/01/2020       | 10/01/2020            | 627,564       | 0.400% | 0.400%      | 627,564.00    |
|              | SLGS                | Note         | 04/01/2021       | 10/01/2020            | 144,512       | 0.370% | 0.370%      | 144,512.00    |
|              | SLGS                | Note         | 10/01/2021       | 10/01/2020            | 6,869,778     | 0.390% | 0.390%      | 6,869,778.00  |
|              |                     |              |                  |                       | 7,641,854     |        |             | 7,641,854.00  |

#### **SLGS Summary**

| SLGS Rates File                    | 10MAR20      |
|------------------------------------|--------------|
| Total Certificates of Indebtedness | 627,564.00   |
| Total Notes                        | 7,014,290.00 |
| Total original SLGS                | 7,641,854.00 |





| Total<br>Escrow Cost | Modified<br>Duration<br>(years) | PV of 1 bp<br>change | Yield to<br>Receipt<br>Date | Yield to<br>Disbursement<br>Date | Perfect<br>Escrow<br>Cost | Value of<br>Negative<br>Arbitrage | Cost of<br>Dead Time |
|----------------------|---------------------------------|----------------------|-----------------------------|----------------------------------|---------------------------|-----------------------------------|----------------------|
| 7,804,829.29         | 1.417                           | 1,082.62             | 0.390745%                   | 0.390745%                        | 7,583,148.63              | 221,624.86                        | 55.80                |
| 7,804,829.29         |                                 | 1,082.62             |                             |                                  | 7,583,148.63              | 221,624.86                        | 55.80                |

Delivery date Arbitrage yield

03/26/2020 2.479962%





| Date       | Escrow<br>Requirement | Net Escrow<br>Receipts | Excess<br>Receipts | Excess<br>Balance |
|------------|-----------------------|------------------------|--------------------|-------------------|
| 03/26/2020 |                       | 162,975.29             | 162,975.29         | 162,975.29        |
| 04/01/2020 | 162,975.00            | •                      | -162,975.00        | 0.29              |
| 10/01/2020 | 642,975.00            | 642,975.22             | 0.22               | 0.51              |
| 04/01/2021 | 158,175.00            | 158,175.42             | 0.42               | 0.93              |
| 10/01/2021 | 6,883,175.00          | 6,883,174.07           | -0.93              |                   |
|            | 7,847,300.00          | 7,847,300.00           | 0.00               |                   |





| Period<br>Ending | Principal | Coupon | Interest  | Debt<br>Service | Annual<br>Debt<br>Service | Bond<br>Balance | Total<br>Bond Value |
|------------------|-----------|--------|-----------|-----------------|---------------------------|-----------------|---------------------|
| 03/26/2020       |           |        |           |                 |                           | 7,205,000       | 7,205,000           |
| 04/01/2020       |           |        | 162,975   | 162,975         |                           | 7,205,000       | 7,205,000           |
| 10/01/2020       | 480,000   | 2.000% | 162,975   | 642,975         | 805,950                   | 6,725,000       | 6,725,000           |
| 04/01/2021       |           |        | 158,175   | 158,175         |                           | 6,725,000       | 6,725,000           |
| 10/01/2021       | 490,000   | 3.000% | 158,175   | 648,175         | 806,350                   | 6,235,000       | 6,235,000           |
| 04/01/2022       |           |        | 150,825   | 150,825         |                           | 6,235,000       | 6,235,000           |
| 10/01/2022       | 505,000   | 3.000% | 150,825   | 655,825         | 806,650                   | 5,730,000       | 5,730,000           |
| 04/01/2023       |           |        | 143,250   | 143,250         |                           | 5,730,000       | 5,730,000           |
| 10/01/2023       | 520,000   | 5.000% | 143,250   | 663,250         | 806,500                   | 5,210,000       | 5,210,000           |
| 04/01/2024       |           |        | 130,250   | 130,250         |                           | 5,210,000       | 5,210,000           |
| 10/01/2024       | 545,000   | 5.000% | 130,250   | 675,250         | 805,500                   | 4,665,000       | 4,665,000           |
| 04/01/2025       |           |        | 116,625   | 116,625         |                           | 4,665,000       | 4,665,000           |
| 10/01/2025       | 575,000   | 5.000% | 116,625   | 691,625         | 808,250                   | 4,090,000       | 4,090,000           |
| 04/01/2026       |           |        | 102,250   | 102,250         |                           | 4,090,000       | 4,090,000           |
| 10/01/2026       | 600,000   | 5.000% | 102,250   | 702,250         | 804,500                   | 3,490,000       | 3,490,000           |
| 04/01/2027       |           |        | 87,250    | 87,250          |                           | 3,490,000       | 3,490,000           |
| 10/01/2027       | 630,000   | 5.000% | 87,250    | 717,250         | 804,500                   | 2,860,000       | 2,860,000           |
| 04/01/2028       |           |        | 71,500    | 71,500          |                           | 2,860,000       | 2,860,000           |
| 10/01/2028       | 665,000   | 5.000% | 71,500    | 736,500         | 808,000                   | 2,195,000       | 2,195,000           |
| 04/01/2029       |           |        | 54,875    | 54,875          |                           | 2,195,000       | 2,195,000           |
| 10/01/2029       | 695,000   | 5.000% | 54,875    | 749,875         | 804,750                   | 1,500,000       | 1,500,000           |
| 04/01/2030       |           |        | 37,500    | 37,500          |                           | 1,500,000       | 1,500,000           |
| 10/01/2030       | 730,000   | 5.000% | 37,500    | 767,500         | 805,000                   | 770,000         | 770,000             |
| 04/01/2031       |           |        | 19,250    | 19,250          |                           | 770,000         | 770,000             |
| 10/01/2031       | 770,000   | 5.000% | 19,250    | 789,250         | 808,500                   |                 |                     |
|                  | 7,205,000 |        | 2,469,450 | 9,674,450       | 9,674,450                 |                 |                     |





| Date       | Debt Service | PV<br>Factor | Present Value<br>to 03/26/2020<br>@ 2.4799615871% |
|------------|--------------|--------------|---|
| 10/01/2020 | 760,681.11   | 0.987413994  | 751,107.17  |
| 04/01/2021 | 89,776.00    | 0.975320210  | 87,560.35   |
| 10/01/2021 | 669,776.00   | 0.963374551  | 645,245.15  |
| 04/01/2022 | 82,584.00    | 0.951575201  | 78,584.89   |
| 10/01/2022 | 677,584.00   | 0.939920369  | 636,875.00  |
| 04/01/2023 | 75,206.00    | 0.928408285  | 69,821.87   |
| 10/01/2023 | 685,206.00   | 0.917037200  | 628,359.39  |
| 04/01/2024 | 67,642.00    | 0.905805387  | 61,270.49   |
| 10/01/2024 | 692,642.00   | 0.894711140  | 619,714.51  |
| 04/01/2025 | 59,892.00    | 0.883752776  | 52,929.72   |
| 10/01/2025 | 699,892.00   | 0.872928628  | 610,955.76  |
| 04/01/2026 | 51,956.00    | 0.862237055  | 44,798.39   |
| 10/01/2026 | 706,956.00   | 0.851676430  | 602,097.76  |
| 04/01/2027 | 43,834.00    | 0.841245152  | 36,875.14   |
| 10/01/2027 | 713,834.00   | 0.830941635  | 593,154.39  |
| 04/01/2028 | 35,526.00    | 0.820764316  | 29,158.47   |
| 10/01/2028 | 725,526.00   | 0.810711647  | 588,192.38  |
| 04/01/2029 | 26,970.00    | 0.800782103  | 21,597.09   |
| 10/01/2029 | 731,970.00   | 0.790974175  | 578,969.37  |
| 04/01/2030 | 18,228.00    | 0.781286374  | 14,241.29   |
| 10/01/2030 | 743,228.00   | 0.771717228  | 573,561.85  |
| 04/01/2031 | 9,238.00     | 0.762265285  | 7,041.81  |
| 10/01/2031 | 754,238.00   | 0.752929109  | 567,887.75  |
|            | 9,122,385.11 |              | 7,900,000.00                                      |

#### **Proceeds Summary**

| Delivery date                | 03/26/2020   |
|------------------------------|--------------|
| Par Value                    | 7,900,000.00 |
| Target for yield calculation | 7,900,000.00 |





Dated Date 03/26/2020 Delivery Date 03/26/2020

| Bond Component        | Date       | Principal    | Coupon | Price   | Issue Price  | Redemption<br>at Maturity |
|-----------------------|------------|--------------|--------|---------|--------------|---------------------------|
| Taxable Serial Bonds: |            |              |        |         |              |                           |
|                       | 10/01/2020 | 660,000.00   | 2.480% | 100.000 | 660,000.00   | 660,000.00                |
|                       | 10/01/2021 | 580,000.00   | 2.480% | 100.000 | 580,000.00   | 580,000.00                |
|                       | 10/01/2022 | 595,000.00   | 2.480% | 100.000 | 595,000.00   | 595,000.00                |
|                       | 10/01/2023 | 610,000.00   | 2.480% | 100.000 | 610,000.00   | 610,000.00                |
|                       | 10/01/2024 | 625,000.00   | 2.480% | 100.000 | 625,000.00   | 625,000.00                |
|                       | 10/01/2025 | 640,000.00   | 2.480% | 100.000 | 640,000.00   | 640,000.00                |
|                       | 10/01/2026 | 655,000.00   | 2.480% | 100.000 | 655,000.00   | 655,000.00                |
|                       | 10/01/2027 | 670,000.00   | 2.480% | 100.000 | 670,000.00   | 670,000.00                |
|                       | 10/01/2028 | 690,000.00   | 2.480% | 100.000 | 690,000.00   | 690,000.00                |
|                       | 10/01/2029 | 705,000.00   | 2.480% | 100.000 | 705,000.00   | 705,000.00                |
|                       | 10/01/2030 | 725,000.00   | 2.480% | 100.000 | 725,000.00   | 725,000.00                |
|                       | 10/01/2031 | 745,000.00   | 2.480% | 100.000 | 745,000.00   | 745,000.00                |
|                       |            | 7,900,000.00 |        |         | 7,900,000.00 | 7,900,000.00              |

|  | Stated Maturity Interest Issue Redemption Date Rate Price at Maturity |  |                            |                            | Weighted<br>Average<br>Maturity | Yield   |
|--|---|--|----------------------------|----------------------------|---------------------------------|---------|
| Final Maturity<br>Entire Issue   | 10/01/2031  | 2.480%   | 745,000.00<br>7,900,000.00 | 745,000.00<br>7,900,000.00 | 6.2392                          | 2.4800% |
| Proceeds used for a Proceeds used for a Proceeds used for a Proceeds allocated Proceeds used to reproceeds used to reproceeds used to reference with the proceeds used to refe | 7   | 0.00<br>93,750.00<br>0.00<br>0.00<br>,804,829.29<br>0.00<br>6.6412<br>0.0000<br>10/01/2021 |                            |                            |                                 |         |
| Proceeds used to c   |   | 1 Form 8038 Sta  | atistics                   |                            |                                 |         |





#### **Refunded Bonds**

| Bond<br>Component    | Date       | Principal    | Coupon | Price   | Issue Price  |
|----------------------|------------|--------------|--------|---------|--------------|
| 2/16/12: 2012 Revenu | ue Bonds:  |              |        |         |              |
| SERIAL               | 10/01/2020 | 480.000.00   | 2.000% | 101.992 | 489.561.60   |
| SERIAL               | 10/01/2021 | 490,000.00   | 3.000% | 109.172 | 534,942.80   |
| SERIAL               | 10/01/2022 | 505,000.00   | 3.000% | 106.814 | 539,410.70   |
| TERM31               | 10/01/2023 | 520,000.00   | 5.000% | 116.155 | 604,006.00   |
| TERM31               | 10/01/2024 | 545,000.00   | 5.000% | 116.155 | 633,044.75   |
| TERM31               | 10/01/2025 | 575,000.00   | 5.000% | 116.155 | 667,891.25   |
| TERM31               | 10/01/2026 | 600,000.00   | 5.000% | 116.155 | 696,930.00   |
| TERM31               | 10/01/2027 | 630,000.00   | 5.000% | 116.155 | 731,776.50   |
| TERM31               | 10/01/2028 | 665,000.00   | 5.000% | 116.155 | 772,430.75   |
| TERM31               | 10/01/2029 | 695,000.00   | 5.000% | 116.155 | 807,277.25   |
| TERM31               | 10/01/2030 | 730,000.00   | 5.000% | 116.155 | 847,931.50   |
| TERM31               | 10/01/2031 | 770,000.00   | 5.000% | 116.155 | 894,393.50   |
|                      |            | 7,205,000.00 |        |         | 8,219,596.60 |

|                             | Last<br>Call<br>Date | Issue<br>Date | Remaining<br>Weighted<br>Average<br>Maturity |  |
|-----------------------------|----------------------|---------------|--|--|
| 2/16/12: 2012 Revenue Bonds | 10/01/2021           | 02/16/2012    | 6.6412                                       |  |
| All Refunded Issues         | 10/01/2021           |               | 6.6412                                       |  |

#### **RESOLUTION NO. 2020-03**

#### SANITARY DISTRICT NO. 5 OF MARIN COUNTY

## A RESOLUTION ACCEPTING COMPLETION AND DIRECTING DISTRICT MANAGER TO FILE NOTICE OF COMPLETION FOR 2019 SEWER REHABILITATION PROJECT – TIBURON & BELVEDERE

**WHEREAS**, Antonio Rubio, District Manager, of said District, did file with the Secretary of said District, his Certificate of Completion as to the completion of all the work provided to be processed under and pursuant to the contract between said District and Glosage Engineering, Inc., Inc., dated July 2, 2019; and

WHEREAS, it appears to the satisfaction of this Board that said work under said contract has been fully completed as provided for in said contract and the plans and specifications therein referred to;

**NOW THEREFORE BE IT RESOLVED**, by the Board of Directors of Sanitary District No. 5 of Marin County, California, the following:

- 1. That acceptance of completion of said work shall be, and it is hereby made and ordered.
- 2. That the District Manager is directed to execute and file for record with the County Recorder of the County of Marin, Notice of Completion thereof, pursuant to § 3093 of the Civil Code of the State of California.

\* \* \* \* \*

I hereby certify that the foregoing is a full, true, and correct copy of a resolution duly and regularly passed and adopted by the Board of Directors of Sanitary District No. 5 of Marin County, California, at a meeting thereof duly held on the 19<sup>th</sup> day of March 2020, by the following vote:

AYES, and in favor thereof, Directors: Catholine BENEOURISEN, TOD HOOV, RICHARD SNYDER

JOHN CARAPLET, MICHAEL LASKY

NOES, Directors: HONE

ABSENT, Directors: Note

ABSTAIN, Directors: Note

**APPROVED:** 

**ATTEST:** 

Catharine Benediktsson

President, Board of Directors

Richard Snyder

Secretary, Board of Directors

#### RECORDING REQUESTED BY Sanitary District No. 5 of Marin County AND WHEN RECORDED MAIL TO

Name Sanitary District No. 5 of Marin County
Street 2001 Paradise Drive
Address P.O. Box 227
City & Tiburon, CA 94920
State

| SPACE ABOVE THIS | LINE FOR RECORDER'S USE - |           |
|------------------|---------------------------|-----------|
| RECORD           | WITHOUT FEE Govt. Cod     | e § 27383 |

### NOTICE OF COMPLETION

4.

| 1. | The undersigned is the owner of the project. |
|----|--|
| 2. | The full name of the undersigned owner is:   |

NAME
ADDRESS
CITY AND STATE

Sanitary Distr. No. 5 of Marin Co. 2001 Paradise Drive Tiburon, CA 94920

- 3. On March 19, 2020, there was completed on the property described below the contract for the FY2019 Sewer Rehabilitation Project Tiburon & Belvedere. In general, the work consisted of pipe-bursting approximately 4,400 linear feet of sewer pipeline to replace existing deteriorating pipeline.
- 5. The name of the contractor for the work is:

<u>NAME</u> <u>ADDRESS</u>

CITY AND STATE

Glosage Engineering, Inc.

2212 Coalinga Avenue

Richmond, CA 94801

6. The real property herein referred to is located throughout the Town of Tiburon and the City of Belvedere, County of Marin, California.

I certify under penalty of perjury under the laws of the State of California that the foregoing is true and correct.

SANITARY DISTRICT NO. 5 OF MARIN COUNTY

Antonio Rubio, District Manager

#### **VERIFICATION**

I, Antonio Rubio, declare that I am the District Manager of Sanitary District No. 5 of Marin County and am authorized to make this verification for that reason. I have read the Notice of Completion and know the contents thereof to be true and correct.

I declare under penalty of perjury that the foregoing is true and correct.

Executed on March 19, 2020 at 2001 Paradise Drive in Tiburon, CA 94920, California (place where signed)

By:

Antonio Rubio District Manager

### **DECISION/ACTION ITEM LOG**

### CIP Committee: February 11, 2019

Sanitary District No. 5 of Marin County

### **ACTIVE ITEMS SHEET**

| No.  | ltem  | Submission Date | Responsible Party         | ON ONLY<br>Completed | REQUIRED<br>Completed | Comment/Reference Document   |
|------|---|-----------------|---------------------------|----------------------|-----------------------|--|
| 28   | 2019 Sewer Rehab Project                        | 3.12.19         | Nute/TR/CIP               |                      |                       | Recv'd Proposal for Project Eng. From Nute, 3.11.19; Currently Reviewing Plans, 5.14.19 - will bring to SD5 Board for approval, 5.16.19; Received Lowest Bid from Glossage Engineering, Inc., 6.7.19; Contract fully-executed & NTP issued on 8.2.19 (work to begin within 10 days of notice); Project currently under way, 9.10.19, 10.8.19, 11.12.19, 12.10.19, 1.14.20, 2.11.20 |
| 29   | Cove Rd. Force Main Replacement Project         | 3.12.19         | Nute/TR/CIP               |                      |                       | Nute Preparing Bid Docs, as of 3.12.19; Waiting for CalTrans response re horizontal drilling, as of 5.14.19; Still working w/ CalTrans, waiting for approval, as of 11.12.19; Design Review from Nute, 12.10.19, 1.14.19, 2.11.20  |
| 1 30 | Belvedere Pump Station #7: Panel<br>Replacement | 1.14.2020       | TEAM Ghilotti /<br>TR/CIP |                      |                       | Damage incurred on 1.9.2020; Concrete pad & ballards need to be replaced (TEAM Ghilotti, Inc.); Newly installed panel needs replacing; <b>Replaced panel</b> ; <b>Forwarding damage costs to insurance, as of 2.11.20</b>  |

Item #9

Lystek-Fairfield Organic Material Recovery Center Adds Additional Bay Area Customers for Advanced Biosolids Management Email not displaying correctly? View it in your browser.



## Lystek-Fairfield Organic Material Recovery Center Adds Additional Bay Area Customers for Advanced Biosolids Management

Agreements Allow the Mt. View Sanitary District and Sanitary District No. 5 of Marin County to Diversify Their Annual Biosolids Planning

Attention: Environmental, agricultural, municipal, recycling & waste management reporters/editors

March 10, 2020 – Fairfield, CA | Cambridge, ON – For Immediate Release | Lystek is excited to announce that it has reached Agreements with two Bay Area wastewater agencies to manage a portion of their annual production of biosolids. Mt. View Sanitary Agency (Martinez, Contra Costa County, CA) and Sanitary District No. 5 of Marin County, CA will deliver biosolids to Lystek. The Fairfield-Suisun OMRC provides advanced processing and management solutions to municipal agencies in the San Francisco Bay area at its state-of-the-art facility and converts them into LysteGro®, a US EPA, Class A biofertilizer product.

These agencies have been searching for alternative biosolids management solutions since the recently passed legislation which will restrict the placement of biosolids and organics in landfills. To offer a sustainable solution to generators in the San Francisco Bay area, Lystek entered into a unique, P3 style partnership with the Fairfield-Suisun Sewer District to develop the Lystek OMRC. This facility opened in August 2016, and since then has received and processed over 100,000 tons of biosolids. The center utilizes Lystek's patented and proven, low-pressure Thermal

Hydrolysis Process (LystekTHP®) to convert biosolids and other organic materials into LysteGro Class A biosolids fertilizer. LysteGro is also licensed by the California Department of Food and Agriculture (CDFA) for use as a bulk fertilizer and accepted as an agricultural product by the Solano and Yolo County Departments of Agriculture. Area growers highly value LysteGro because it offers an affordable, nutrient-rich product that is also high in vital, organic matter for sustaining and building soil health. These factors eliminate many of the previous barriers and prohibitions imposed on traditional use of Class B biosolids.

#### READ THE FULL RELEASE

#### **ABOUT LYSTEK**

Lystek International is a leading provider of biosolids and organics management solutions across North America with their proven technology – Lystek THP®. The award-winning Lystek THP system processes organic feedstocks to product a multi-purpose, hydrolyzed product including LysteGro®, a concentrated liquid, nutrient-rich Class A biosolids fertilizer, LysteMize®, a digester enhancement process that increases volatile solids reduction and biogas production, and LysteCarb®, an alternative carbon source for biological nutrient removal. Lystek works with public and private customers to transition WWTPs to advanced resource recovery centers with solutions that are affordable, energy-efficient, easy to operate, and enhance sustainable biosolids processing and management operations.

For more information, please contact:

James Dunbar, General Manager & Business Development Manager for Lystek International at: Cell: 707.419.0084 | Office: 707.430.5500 x 1 | Email: jdunbar@lystek.com

## **Lystek International**

125 McGovern Dr., Unit 1, Cambridge, Ontario N3H 4R7 Toll Free: 1.888.501.6508  $\mid$  Tel: 226.444.0186  $\mid$  Email: info@lystek.com

lystek.com

Follow on Twitter | Follow on Facebook | Follow on LinkedIn

<u>unsubscribe from all emails</u> <u>update subscription preferences</u>

Copyright © 2020, All rights reserved.

### San Francisco Bay Conservation and Development Commission

375 Beale Street, Suite 510, San Francisco, California 94105 tel 415 352 3600 fax 888 348 5190 State of California | Gavin Newsom – Governor | info@bcdc.ca.gov | www.bcdc.ca.gov

RECEIVED

February 14, 2020

FEJ 20 XED

Sanitary District No. 3

TO:

**All Interested Parties** 

FROM:

Brad McCrea, Regulatory Program Director (415/352-3615; brad.mccrea@bcdc.ca.gov)

SUBJECT:

**BCDC PERMIT APPLICATION NO. M2019.21.00** 

Please find enclosed a listing of an administrative permit. One or more of the items on this listing concerns a project located adjacent to or near your property.

If you have views on the project you would like us to consider, please contact Sam Stewart at 415/352-3612 or sam.stewart@bcdc.ca.gov, the staff member assigned to the project. The Commission will not hold a public hearing on the administrative applications. The only reason for the list is to give the Commission and the public an opportunity to review those matters the staff considers administrative.

Enc.



### San Francisco Bay Conservation and Development Commission

375 Beale Street, Suite 510, San Francisco, California 94105 tel 415 352 3600 fax 888 348 5190 State of California | Gavin Newsom - Governor | info@bcdc.ca.gov | www.bcdc.ca.gov

February 14, 2020

TO:

Commissioners and Alternates

FROM:

Lawrence J. Goldzband, Executive Director (415/352-3653; larry.goldzband@bcdc.ca.gov) Brad McCrea, Regulatory Program Director (415/352-3615; brad.mccrea@bcdc.ca.gov)

**SUBJECT: Listing of Pending Administrative Matters** 

(For Commission consideration on February 20, 2020)

This report lists the administrative matters that are pending with the Commission. Due to the cancellation of the meeting of February 20, 2020, and pursuant to Commission Regulation Section 10620(a), the Executive Director will take final action on these matters unless a Commissioner requests full Commission consideration by communicating with the staff prior to February 20, 2020. In the absence of such a request, the listed matters will be executed administratively on or after February 21, 2020.

#### Administrative Permits and Federal Consistency Actions

The following administrative permit application has been filed and is presently pending with the Commission. The Executive Director will take the action indicated on the matter unless the Commission determines that it is necessary to hold a public hearing.

Applicant:

2000 Paradise LLC

2000 Paradise Drive Tiburon, CA 94920

BCDC Permit Application No. M2019.021.00

Filed:

12/06/19

90th Day:

03/05/20

Location:

Within the Commission's 100-foot shoreline band and Bay jurisdictions, at

2000 Paradise Drive, in the Town of Tiburon, Marin County.

**Description:** Undertake refurbishment, reconstruction and repair of the interior and exterior of an existing commercial building by undertaking the following

activities:

In the Bay:

1. Repair, refurbish, use, and maintain the exterior and interior of an existing cantilevered structure, including repainting and repairing the roof, chimney and windows.



#### In the Commission's 100-foot Shoreline Band:

- 1. Repair, refurbish, use, and maintain internal and external features of the existing structure;
- 2. Install, use and maintain internal concrete and pre-fabricated steel stairs;
- 3. Install, use and maintain an 8-inch thick concrete wall on the lower level, around an existing 10-inch-thick existing wall to act as a flood wall within the 100-foot shoreline band:
- 4. Install, use and maintain a stormwater bubble up outlet structure and bio-retention area; and
- 5. Install, use and maintain new ADA accessible walkway and biodrain improvements to the restaurant entrance.

The project includes the partial reconstruction, remodel and repair of the interior and exterior of an existing privately-owned commercial building (The Caprice Restaurant) which sits both in the Commission's 100-foot shoreline band and Bay jurisdiction- the upper-level of the restaurant is cantilevered over the Commission's Bay jurisdiction. Note that construction activities include no in-water pile work. Staging areas for the external work will be accessed from the buildings' interior and by scaffolding suspended from the structure above the water.

**Tentative Staff Position:** Recommend Approval with Conditions. (Sam Stewart; 415/352-3612 or sam.stewart@bcdc.ca.gov)

